

Sunshine Coast Regional Council



248m²

Issue	Description	Date
А	FOR INFORMATIC	
в	FOR INFORMTAT	
C D	FOR INFORMATIC	
U	FOR INFORMATIC	17.10.2010
Client		
	C ARNETT	
Projec	t	
CHA		/ ROAD
	KNOB QLD	
Title		
	PLAN	
Drawl A001	ng No.	Issue D
1001		Describer C:
Scale 1:50	00	Drawing Size A3
Scale	:t	Drawing Size A3 Drawn By SA

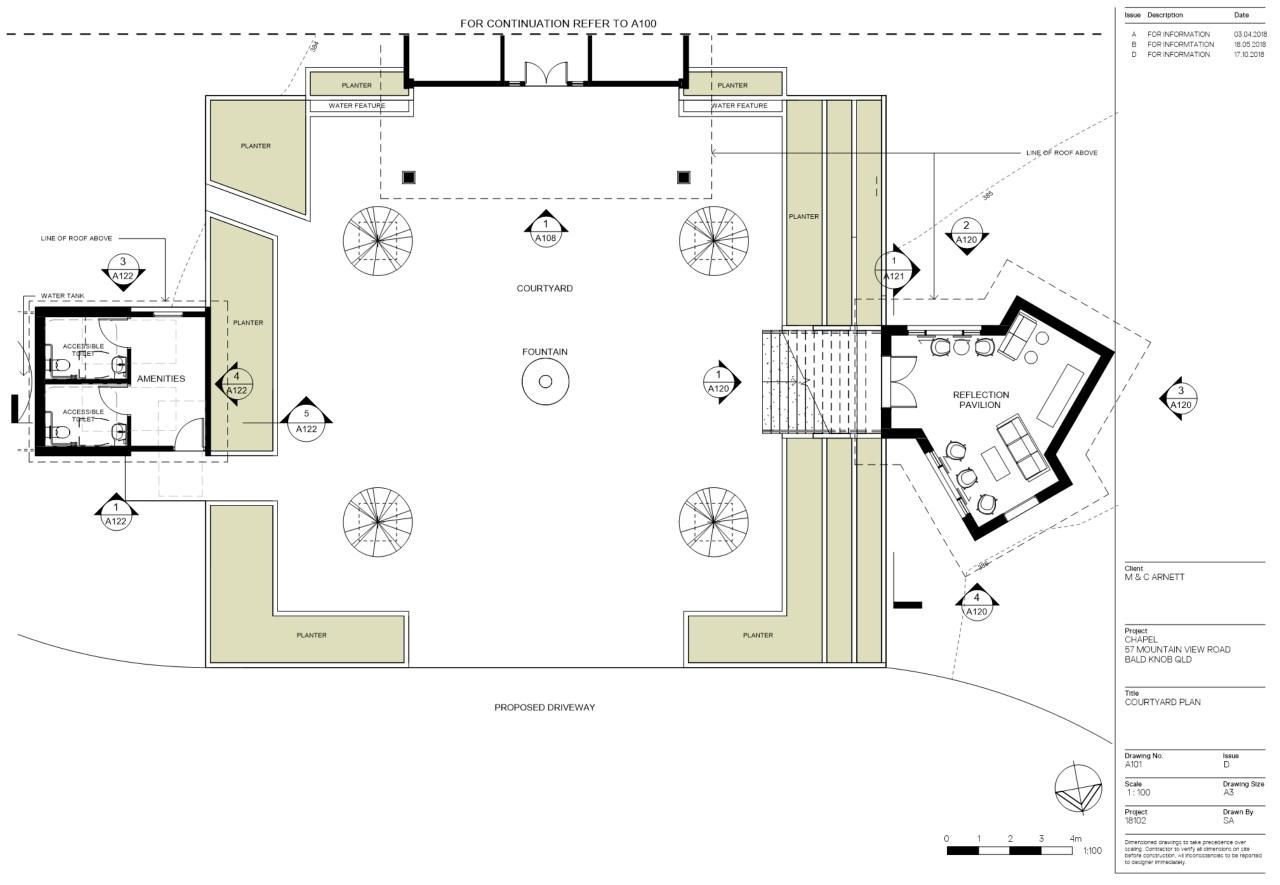
15 20m 1:500

10

0

5

Dimensioned drawings to take precedence over scaling. Contractor to verify al dimensions on site before construction. All inconsistencies to be reported to designer immediately.





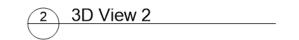
DRAWING LIST				
Sheet Number	Sheet Name			
A000	DRAWING LIST & PERSPECTIVE			
A001	SITE PLAN			
A002	SHADOW DIAGRAMS			
A003	SHADOW DIAGRAMS			
A004	SOLAR DIAGRAMS			
A005	SOLAR DIAGRAMS			
A006	SOLAR DIAGRAMS			
A007	SOLAR DIAGRAMS			
A008	SOLAR DIAGRAMS			
A009	SOLAR DIAGRAMS			
A100	GROUND FLOOR PLAN			
A101	COURTYARD PLAN			
A108	CHAPEL NORTH & WEST ELEV			
A109	CHAPEL EAST & SOUTH ELEVA			
A110	CHAPEL SECTION			
A120	REFLECTION PAVILLION ELEVA			
A121	REFLECTION PAVILLION SECTI			
A122	AMENITIES BLOCK ELEVATION SECTION			

PROPERTY INFORMATION

LOT NO.	2RP
LOCAL GOVERNMENT	S.C.
LOCALITY	BAL







VIEWS	
TION	
TION	
TIONS	
NO	
5 &	

Issue Description

Α

FOR INFORMATION

B FOR INFORMATION D FOR INFORMATION Date

03.04.2018

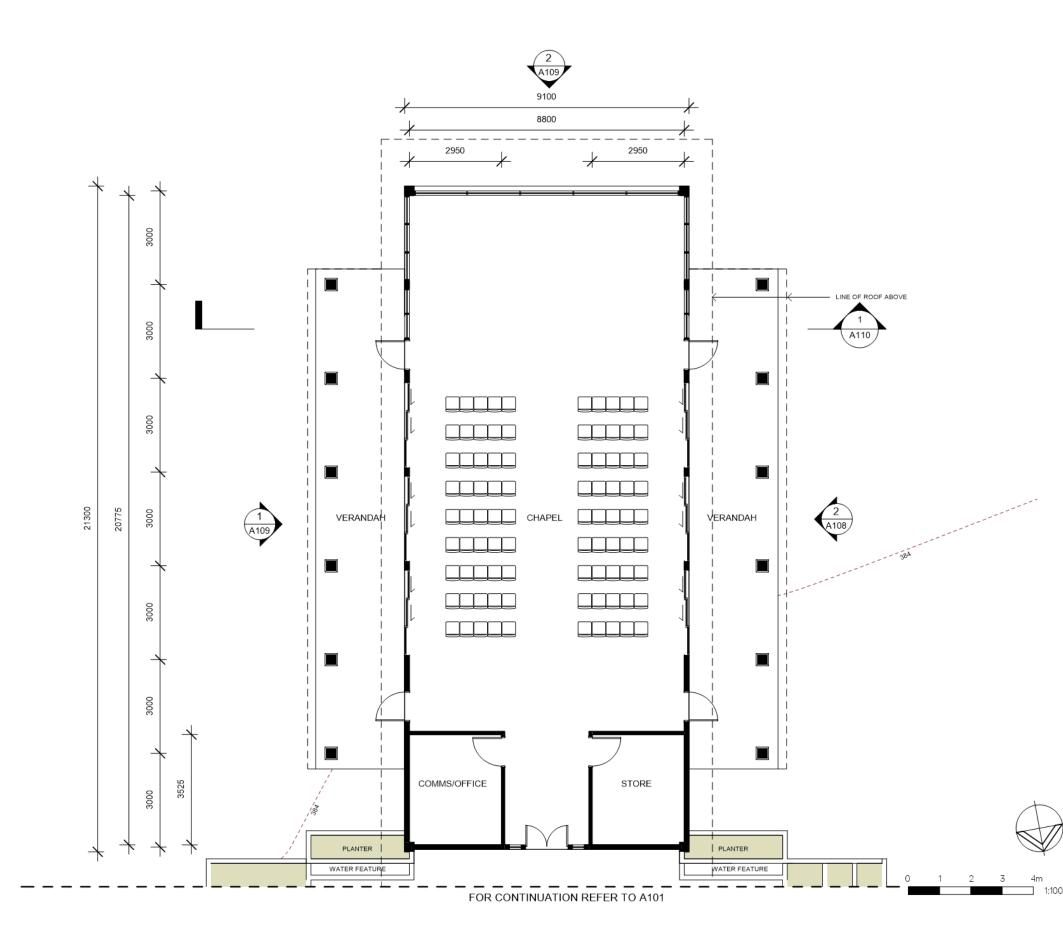
18.05.2018 17.10.2018

RP179110 C.R.C ALD KNOB

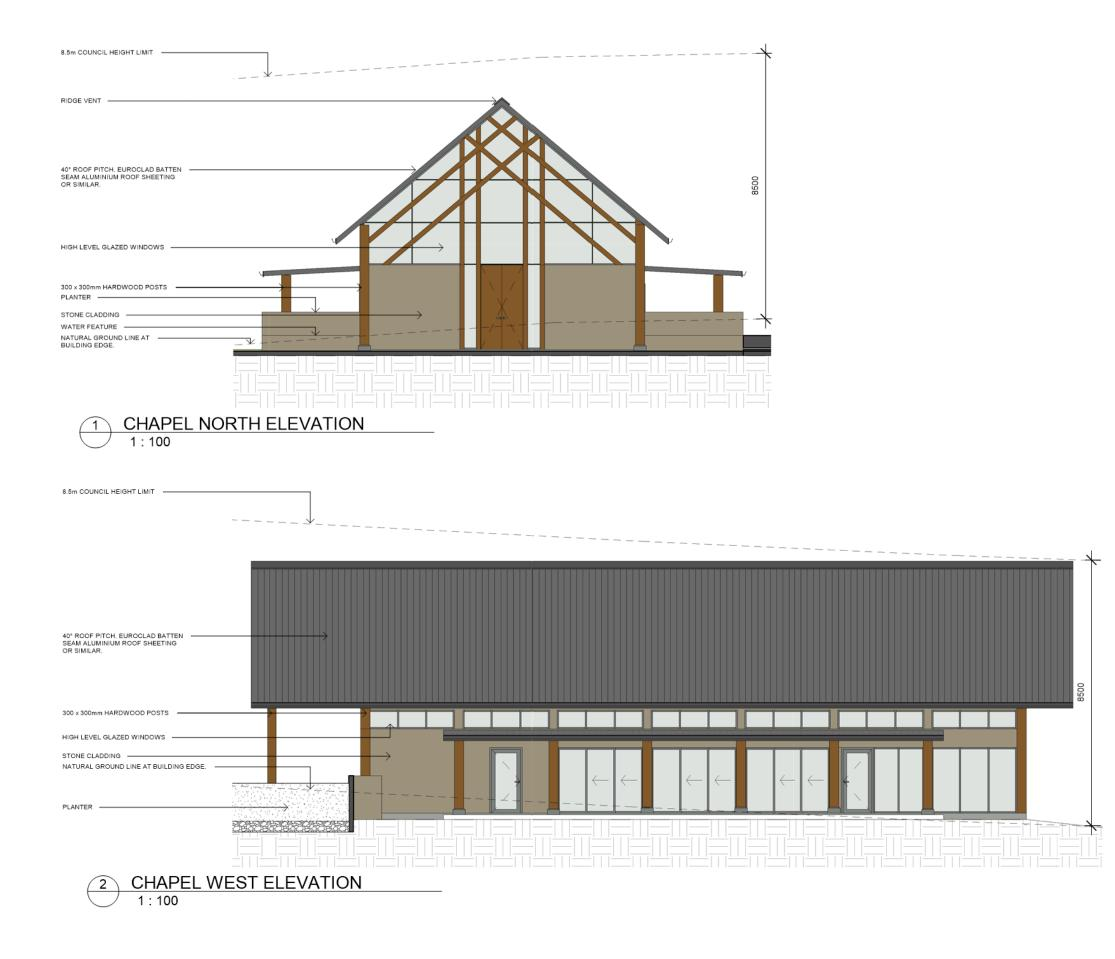


Client M & C ARNETT Project CHAPEL 57 MOUNTAIN VIEW ROAD BALD KNOB QLD Title DRAWING LIST & PERSPECTIVE VIEWS Drawing No A000 Issue D Scale N/A Drawing Size A3

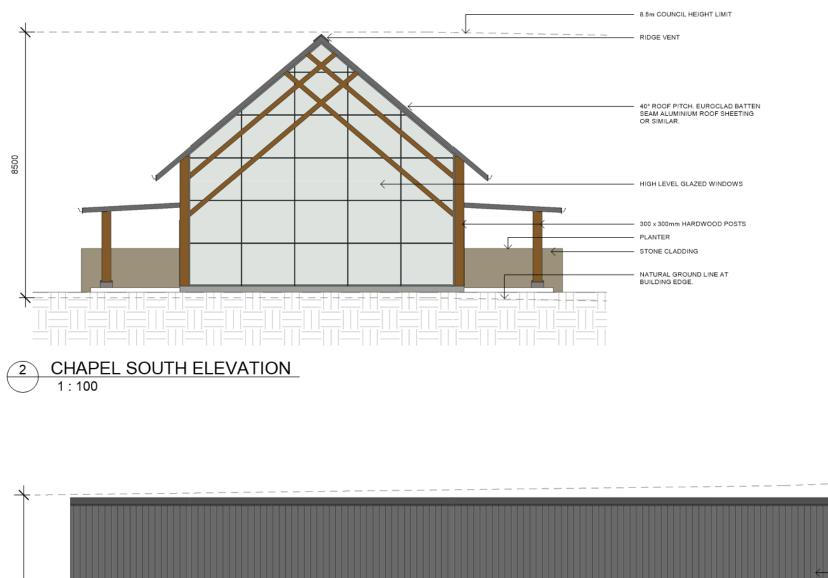
Project Drawn By 18102 SA Dimensioned drawings to take precedence over scaling. Contractor to verify al dimensions on site before construction. Al inconsistencies to be reported to designer immediately.



Issue Description Date 03.04.2018 FOR INFORMATION Α FOR INFORMTATION 18.05.2018 в D FOR INFORMATION 17.10.2018 Client M & C ARNETT Project CHAPEL 57 MOUNTAIN VIEW ROAD BALD KNOB QLD Title GROUND FLOOR PLAN Drawing No A100 Issue D Scale 1 : 100 Drawing Size A3 Project 18102 Drawn By SA Dimensioned drawings to take precedence over scaling. Contractor to verify all dimensions on site before construction. All inconsistencies to be reported to designer immediately.

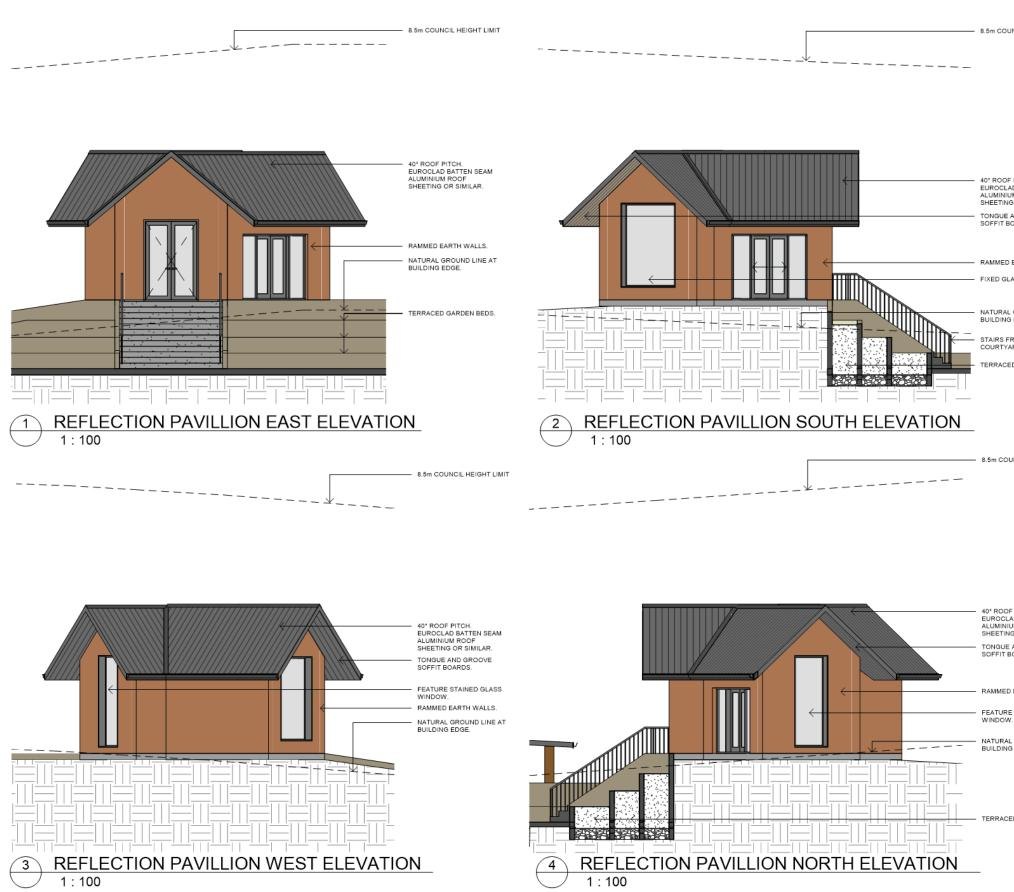




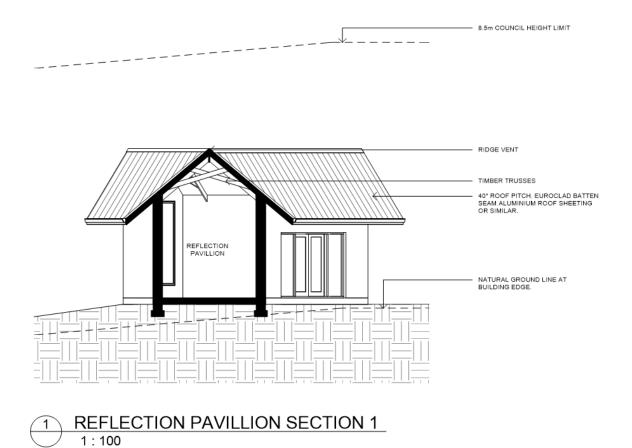




	Issue	Description	Date
		FOR INFORMTATION FOR INFORMATION	
DUNCIL HEIGHT LIMIT			
	Client		
OF PITCH.		C ARNETT	
OF PITCH. CLAD BATTEN SEAM NIUM ROOF ING OR SIMILAR.			
			DAD
00mm HARDWOOD	Title		
EVEL GLAZED WS CLADDING		PEL EAST & SOUTI /ATION	Η
AL GROUND LINE AT NG EDGE. ER	Drawli	ng No.	Issue
	A109 Scale		D Drawing Size
	1 : 10 Projec	t	A3 Drawn By
3 4m	18102		SA
1:100	scaling. before (Contractor to verify all dime construction. All inconsistenc iner immediately.	nsions on site



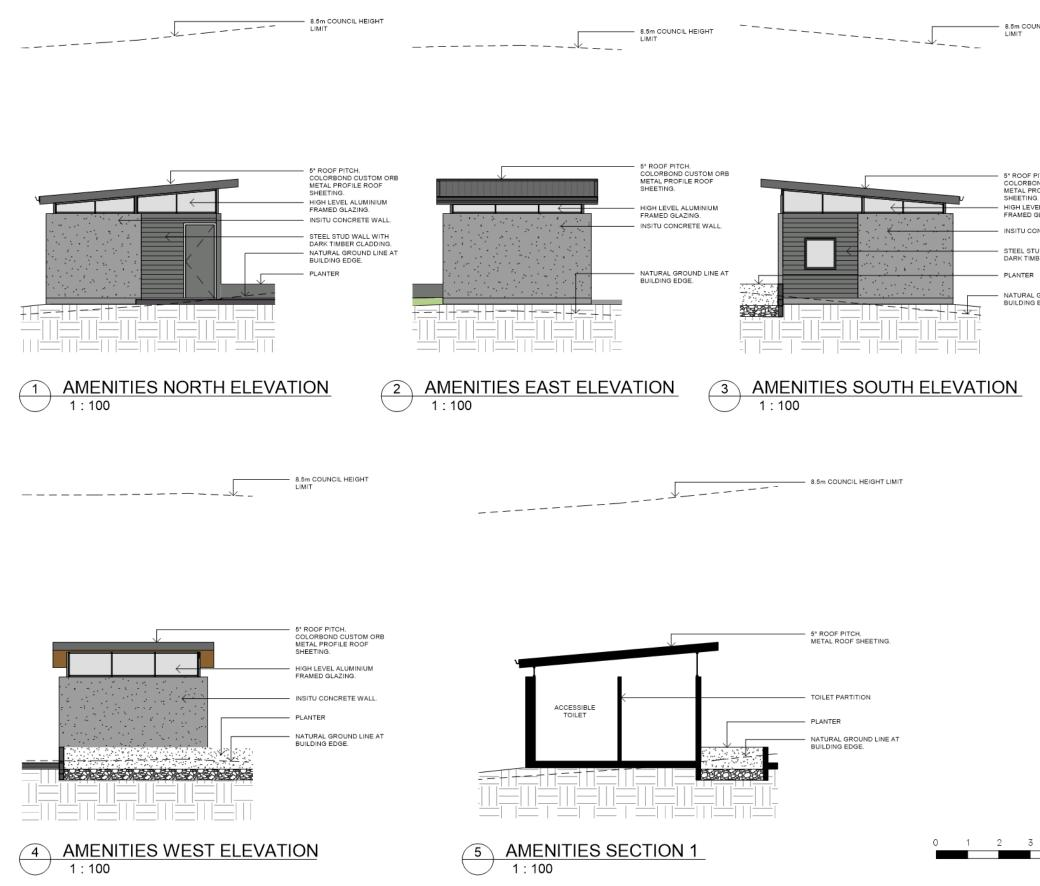
UNCIL HEIGHT LIMIT	Issue	Description	Date
	D	FOR INFORMATION	17.10.2018
DF PITCH. LAD BATTEN SEAM IIUM ROOF			
NG OR SIMILAR. E AND GROOVE			
BOARDS.			
D EARTH WALLS.			
BLAZED WINDOW.			
AL GROUND LINE AT NG EDGE.			
FROM CHAPEL YARD.			
CED GARDEN BEDS.			
OUNCIL HEIGHT LIMIT			
	Client		
OF PITCH.	IVI ÖL	C ARNETT	
NUM ROOF			
IE AND GROOVE BOARDS.	Projec CHA		
DOANDO.	57 M	OUNTAIN VIEW F	ROAD
D EARTH WALLS.	27 122		
RE STAINED GLASS	Title REFL	ECTION PAVILLI	Л
		ATIONS	
AL GROUND LINE AT NG EDGE.			
	Drawl A120		Issue D
	Scale	0	Drawing Size A3
CED GARDEN BEDS.	1 : 10 Projec		Drawn By
	18102		SA SA
	Dimens scaling. before	loned drawings to take pre Contractor to verify all din construction. All inconsiste	cedence over tensions on site noies to be reported
	to decig	ner immediately.	



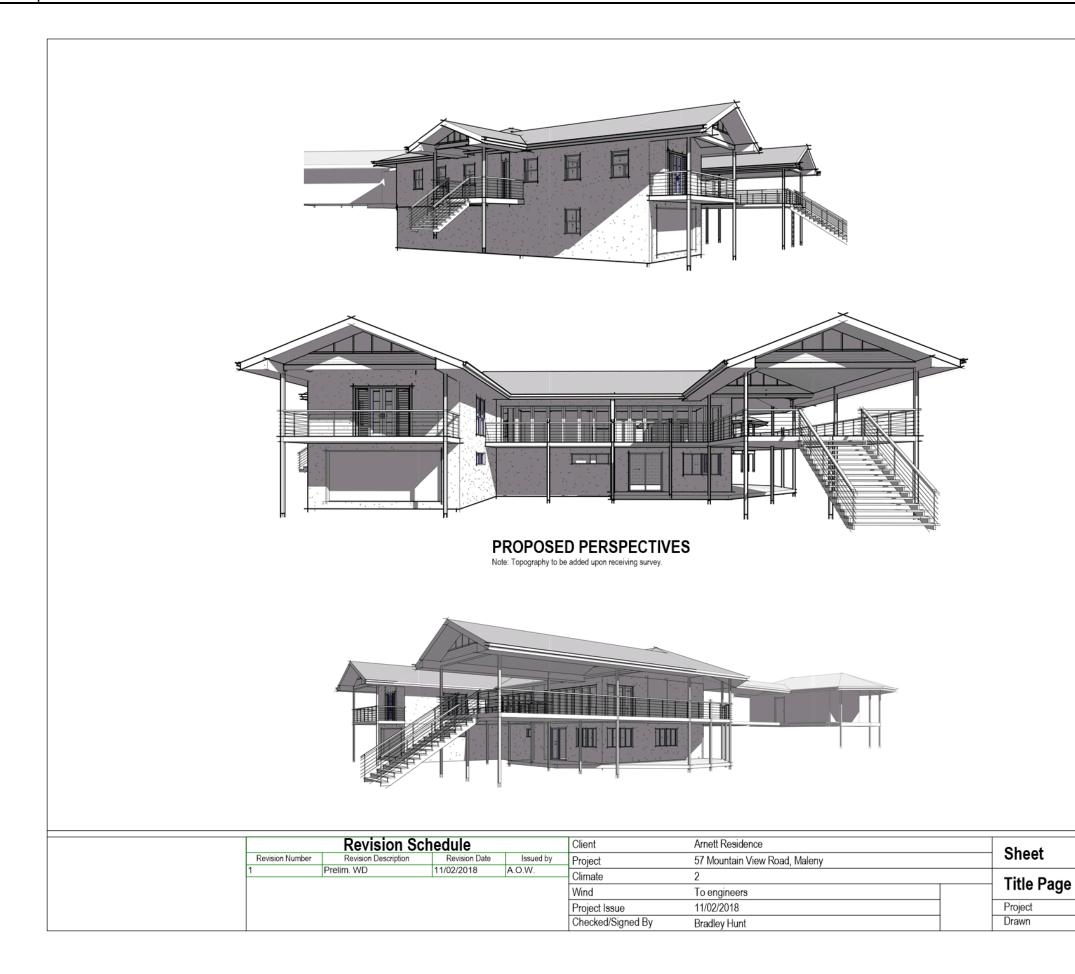
Sunshine Coast Regional Council

OR INFORMATION	17.10.2018
ADMETT	
ARNETT	
ARNETT	
ARNETT	
L UNTAIN VIEW RC	DAD
	DAD
L UNTAIN VIEW RC)AD
L UNTAIN VIEW RC	
EL UNTAIN VIEW RC (NOB GLD	
EL UNTAIN VIEW RC NOB QLD CTION PAVILLIOP	N SECTION
EL UNTAIN VIEW RC (NOB GLD	
EL UNTAIN VIEW RC NOB QLD CTION PAVILLIOP	N SECTION
EL UNTAIN VIEW RC NOB QLD CTION PAVILLIOP	N SECTION

0 1 2 3 4m 1:100



	Issue	Description	Date
UNCIL HEIGHT	D	FOR INFORMATION	N 17.10.2018
PITCH.			
OND CUSTOM ORB ROFILE ROOF G.			
/EL ALUMINIUM GLAZING.			
ONCRETE WALL.			
TUD WALL WITH IBER CLADDING.			
E CLADDING.			
. GROUND LINE AT			
EDGE.			
	Client M &	t C ARNETT	
	Proje CHA	ct PEL	
	57 N	IOUNTAIN VIEW I D KNOB QLD	ROAD
	Title		
		ENITIES BLOCK E TION	LEVATIONS &
	Draw	ing No.	Issue
	A122		D
	Scale 1:1		Drawing Size A3
	Proje	ct	Drawn By
	1810		SA
4m 1:100	Dimens	sioned drawings to take pr . Contractor to verify all di construction. All inconsist	ecedence over mensions on site
	to desi	igner immediately.	encies to be reported



	GENERAL	-	
	Construction of this bu following Australian g		ance with the
	 National Constructi Queensland Develor Standard Building F Local government p 	opment Code Regulation 2006	
	Roof Construction Colorbond sheet meta manufactures specific All ridge capping, step provide waterproofing	ation. os, hips valleys and v	
	Provide reflective foil sheeting. Colorbond g connected to Stormwa local authority.	uttering and PVC Do	wnpipes to be
	Roof water requireme guide. Ensure a qualit reviews the downpipe	ied plumber/ hydrauli	cs consultant
	Icon Building Design I <u>guide only.</u> Layout to persons prior to order All slotted gutters and or AS3500 (relevant p compatible with all co	be checked for compl ing and construction. downpipes to be inst arts). Materials used	iance by qualified alled to NCC and are to be
	Surface water drainag building with FGL slop slab levels. The builde services prior to begin	oing away from the bu er is responsible to ch	ilding & finished
	Position of proposed I Location of existing se verified by builder price	ervices to be	by builder on site.
	Termite method to be and other relevant ma shall be protected fror 3600.1 "Protection of Termites AS2870 Par	nufacturer specification n termite attack in acc the Building from Sub	on. All new work cordance with AS terranean
	01 Pro	ject	18-000
	Working Drawings		le: 1 : 100
Aaron V	valers	QBC	CC LIC#

