

ZELLINGS = 2 = 199 + 204 = 33 = 264 m² or 43% = 2 x 3B x 1.75 ED ED <tr <="" th=""><th>6</th><th>-</th></tr> <tr><td>= 264 m² or 439 ED = 2 x 3B x 1.75 ED ED</td><td>6 = = =</td><td>3.5 4 2</td></tr> <tr><td>ED = 2 x 3B x 1.75 ED ED</td><td>= = =</td><td>4 2</td></tr> <tr><td>ED ED</td><td>= =</td><td>4 2</td></tr> <tr><td>ED ED</td><td>=</td><td>2</td></tr> <tr><td>ED</td><td></td><td>-</td></tr> <tr><td></td><td>=</td><td>2</td></tr> <tr><td></td><td></td><td></td></tr> <tr><td></td><td>=</td><td>6</td></tr> <tr><td>PROVIDED TOTAL</td><td>=</td><td>6</td></tr> <tr><td>UIRED</td><td>=</td><td>2</td></tr> <tr><td>VIDED</td><td>=</td><td>2</td></tr> <tr><td>ACCORDANCE WITH AS2890.1 IN ACCORDANCE WITH AS 2890.3</td><td>3</td><td></td></tr> <tr><td></td><td></td><td>VIDE 2.4M</td></tr>	6	-	= 264 m ² or 439 ED = 2 x 3B x 1.75 ED ED	6 = = =	3.5 4 2	ED = 2 x 3B x 1.75 ED ED	= = =	4 2	ED ED	= =	4 2	ED ED	=	2	ED		-		=	2					=	6	PROVIDED TOTAL	=	6	UIRED	=	2	VIDED	=	2	ACCORDANCE WITH AS2890.1 IN ACCORDANCE WITH AS 2890.3	3				VIDE 2.4M
6	-																																								
= 264 m ² or 439 ED = 2 x 3B x 1.75 ED ED	6 = = =	3.5 4 2																																							
ED = 2 x 3B x 1.75 ED ED	= = =	4 2																																							
ED ED	= =	4 2																																							
ED ED	=	2																																							
ED		-																																							
	=	2																																							
	=	6																																							
PROVIDED TOTAL	=	6																																							
UIRED	=	2																																							
VIDED	=	2																																							
ACCORDANCE WITH AS2890.1 IN ACCORDANCE WITH AS 2890.3	3																																								
		VIDE 2.4M																																							

LAI	ND:	SCA	PΕ	AR	EΑ
-----	-----	-----	----	----	----

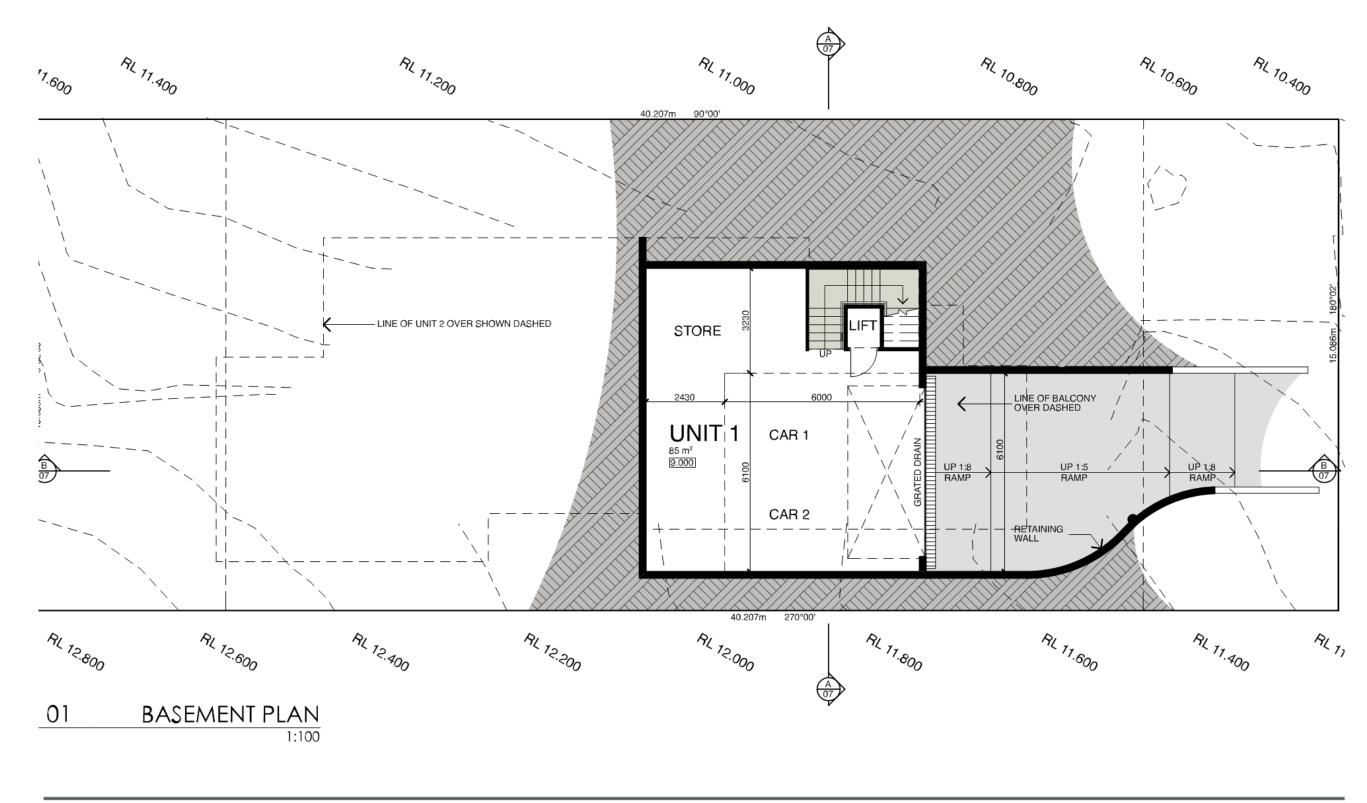
	UNIT 1 PRIVATE OPEN SPAC	E 109 m2			
	UNIT 2 PRIVATE OPEN SPAC	E 132 m2			
	TOTAL	241 m2			
R)					
	AREA SCHEDULE				
TAINED	UNIT 1				
	BASEMENT	85 m2			
	LEVEL1	93 m2			
	LEVEL 1 BALCONY	37 m2			
	LEVEL 2	113 m2			
	LEVEL 2 BALCONY	22 m2			
	SUB TOTAL	350 m2			
	UNIT 2				
	LEVEL 1	106 m2			
	LEVEL 2	91 m2			
	LEVEL 2 BALCONY	13 m2			
	SUB TOTAL	210 m2			

Blackburne Jackson Design

TOTAL



560 m2



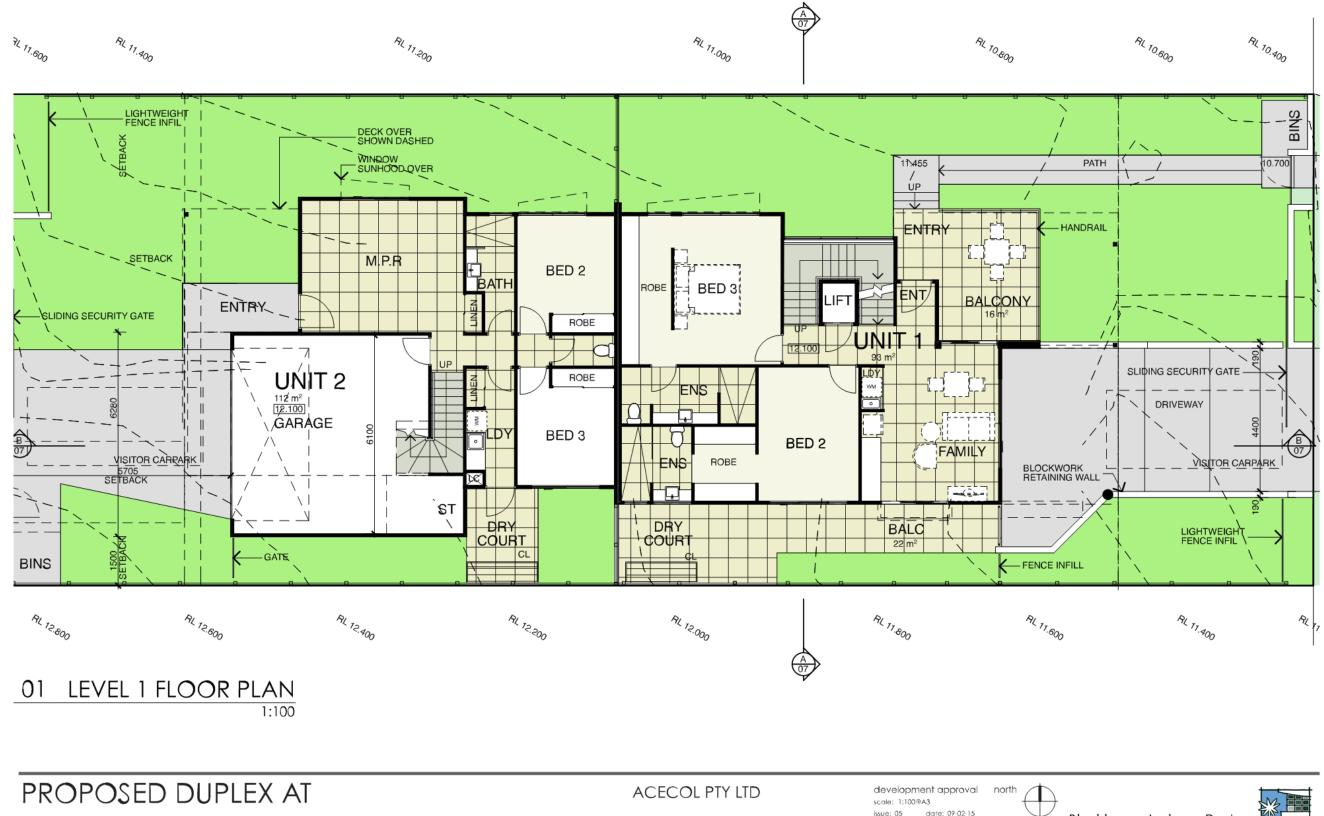
PROPOSED DUPLEX AT HENZELL STREET DICKY BEACH

ACECOL PTY LTD

development approval north scale: 1:100@A3 issue: 03 date: 21-10-15

FLOOR PLAN BASEMENT



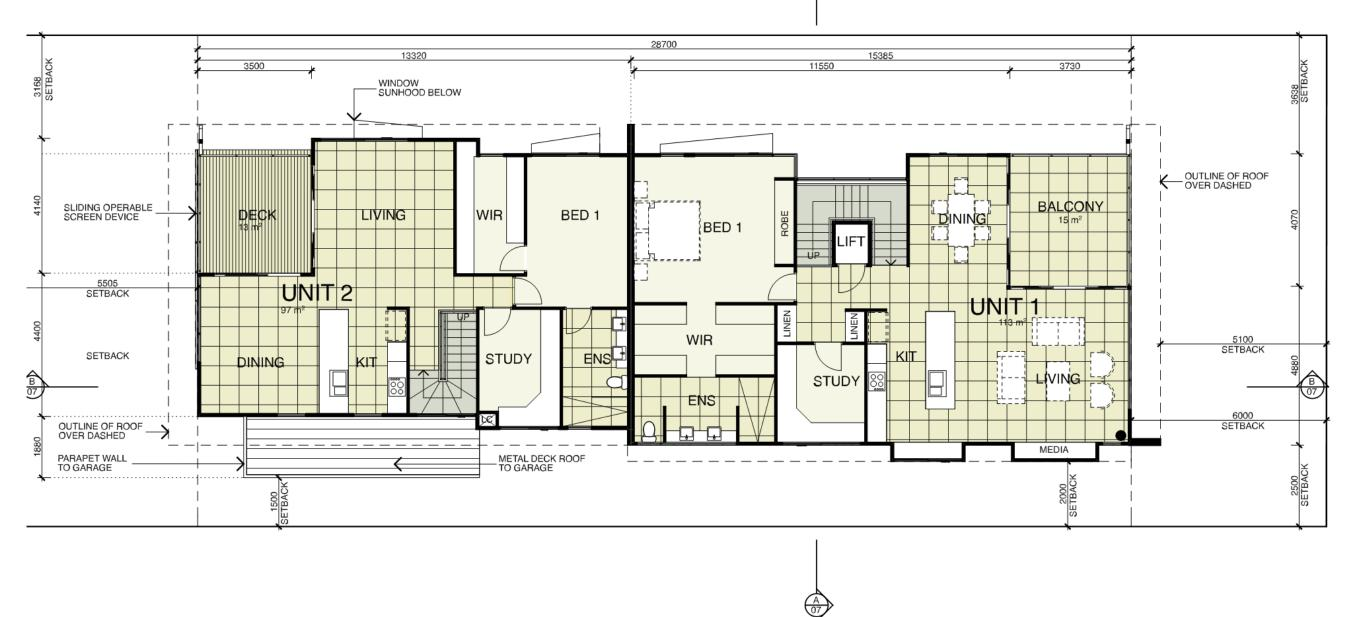


HENZELL STREET, DICKY BEACH

FLOOR PLAN LEVEL 1

scale: 1:100@A3 issue: 05 date: 09-02-15





01 LEVEL 2 FLOOR PLAN 1:100

PROPOSED DUPLEX AT HENZELL STREET, DICKY BEACH

ACECOL PTY LTD

development approval north scale: 1:100/9A3 issue: 05 date: 09-02-15

FLOOR PLAN LEVEL 2

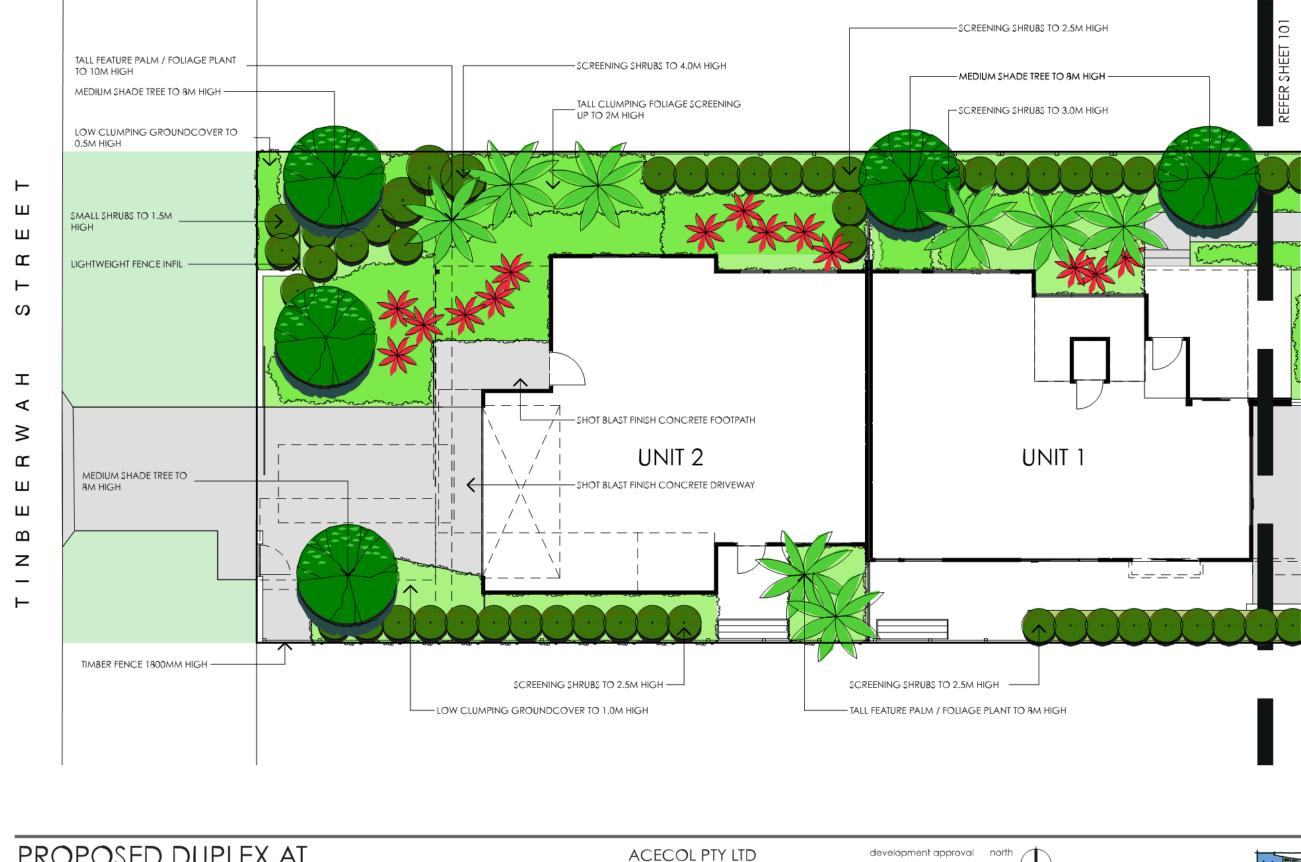








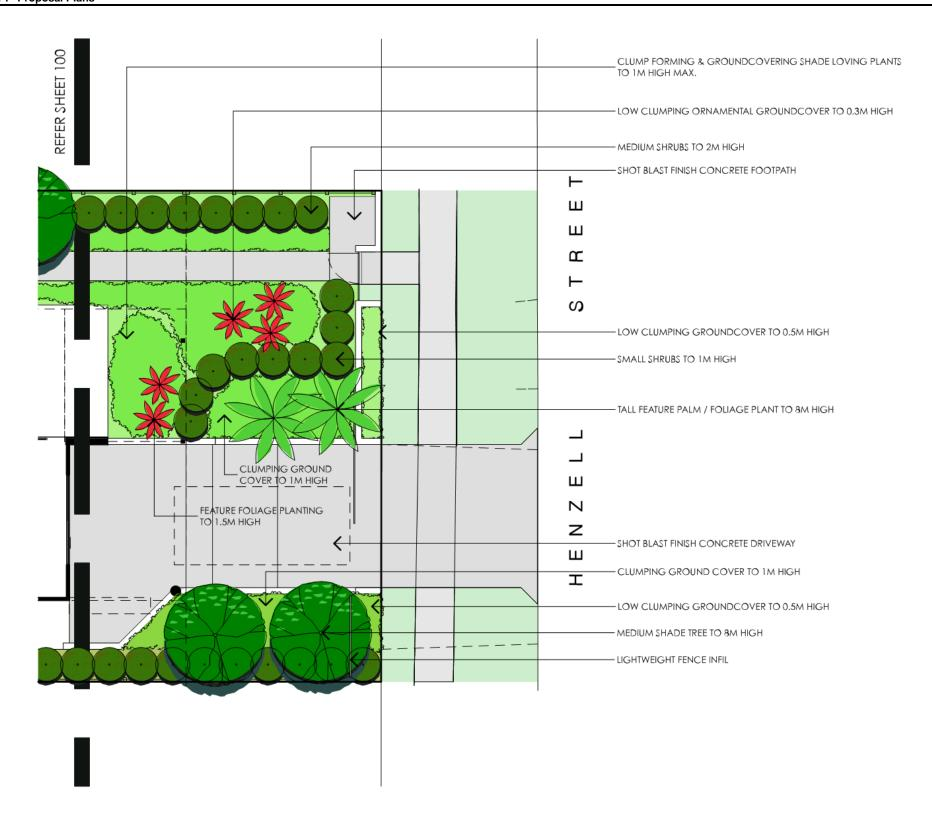




PROPOSED DUPLEX AT HENZELL STREET, DICKY BEACH

development approval north scale: 1:100@A3 issue: 01 date: 09-02-2016

LANDSCAPE PLAN



PROPOSED DUPLEX AT HENZELL STREET, DICKY BEACH

ACECOL PTY LTD

development approval north issue: 01 date: 09-02-2016

LANDSCAPE PLAN





Bush Satinash





Cupaniopsis anacardiodes Tuckeroo





Livistonia australis

Cabbage Tree Palm

Cordyline Stricta Slender Palm Lily



Carpentaria acuminata

Carpentaria Palm



Cyathea cooperi Tree Fern

MEDIUM SHRUB PLANTING







Elaeocarpus obovatus Bluberry Ash

Westringia fruticosa Native Rosemary





ACCENTS & SMALL FOLIAGE PLANTS





Raphis excelsa Bamboo Palm

SMALL SHRUBS (to 1m HIGH)



Acacia cognata Limelight Acacia Limelight



Leucophyllum frutescens Lavender Lights



Babingtonia virgata 'La Petite' Petite Twiggy Heath Myrtle



Rahiopepis Indica Snow Maiden





lxora Prince of Orange Prince of Orange





HENZELL STREET, DICKY BEACH

Lomandra confertifolia Dwarf Mat Rush

PROPOSED DUPLEX AT



Philodendron compacta xanadu Philodendron Xanadu



Asplenium australasicum Birds Nest Fern



ACECOL PTY LTD

Hymenocallis littoralis Spider Lily



Tulbaghia Violacea 'Silver Lace' Society Garlic



Molineria capitulata Palm Lily

development approval scale: issue: 01 date: 09-02-2016



PLANTING PALETTE IMAGES







Pandanus pendunculatus Yucca Silver Star



Crinum pendunculatumc River Lily, Swamp Lily



Phyllanthus multiflorus Waterfall Plant



Liriope Muscari Evergreen Giant Evergreen Giant