


BUDGET

2019/20 Healthy. Smart. Creative.















ENVIRONMENTAL STATEMENT: Nautilus 100% Recycled is an environmentally responsible paper manufactured Carbon Neutral from 100% post consumer waste recycled paper in a process chlorine free environment under the ISO 14001 environmental management system.

© Sunshine Coast Regional Council 2009-current. Sunshine Coast Council™ is a registered trademark of Sunshine Coast Regional Council.

www.sunshinecoast.qld.gov.au mail@sunshinecoast.qld.gov.au T 07 5475 7272 F 07 5475 7277 Locked Bag 72 Sunshine Coast Mail Centre Qld 4560

Acknowledgements

Council wishes to thank all contributors and stakeholders involved in the development of this document.

Disclaimer

Information contained in this document is based on available information at the time of writing. All figures and diagrams are indicative only and should be referred to as such. While the Sunshine Coast Regional Council has exercised reasonable care in preparing this document it does not warrant or represent that it is accurate or complete. Council or its officers accept no responsibility for any loss occasioned to any person acting or refraining from acting in reliance upon any material contained in this document.

Contents

1.	MEDIA RELEASE AT 2019/20 BUDGET ADOPTION	1
2.	MAYORS MESSAGE	6
3.	BUDGET AT A GLANCE	7
4.	RATING COMPARISON	12
5.	REGION MAKING PROJECTS	14
6.	COUNCIL'S CORE SERVICES	15
7.	FINANCIAL STATEMENTS	17
	SUNSHINE COAST COUNCIL - TOTAL Statement of Income & Expenses	23 24 25 26 27
	Statement of Income & Expenses	29
	Statement of Financial Position Statement of Cash Flow	31
	SUNSHINE COAST AIRPORT PROJECT Statement of Income & Expenses Statement of Financial Position Statement of Cash Flow	34
	SUNSHINE COAST INTERNATIONAL BROADBAND NETWORK PROJECT Statement of Income & Expenses Statement of Financial Position Statement of Cash Flow	37
	2019/20 CAPITAL WORKS PROGRAM BY SUB PROGRAM	39
8.	2019/20 REVENUE STATEMENT	42
9.	2019/20 REVENUE POLICY	128
	. 2019/20 DEBT POLICY	
11	. 2019/20 INVESTMENT POLICY	137

Media Release at 2019/20 Budget Adoption

Budget shapes a strong community

Supporting inclusive and vibrant communities, valuing our natural assets and embracing opportunities emerging in our smart economy are the cornerstones of Sunshine Coast Council's \$848 million budget for 2019/20.

Mayor Mark Jamieson said the Council Budget, handed down today, is the eighth consecutive budget which has delivered an operating surplus (\$29.6 million in 2018/19), enabling council to build on the strong foundations laid over the past seven years.

Sunshine Coast. | Our region. Healthy. Smart. Creative. |

BUDGET | 2019-20 | Our region. Healthy. Smart. Creative. | Our region. Healthy. Creative. | Our r

"Our communities are our future and this budget focuses on their needs – today, next year and well into the future," Mayor Jamieson said.

"Once again, our council has delivered a budget which invests in and builds on what is most important — our communities, our environment and natural assets and our economy.

"These attributes are also at the core of why so many of us choose to live here."

Some of the highlights of council's \$848 million budget include:

- \$225 million for roads and transport infrastructure and services, cycleways and pathways, stormwater assets and public lighting
- \$85 million for managing, maintaining and upgrading our parks and gardens, sporting venues, recreation parks, trails and facilities
- \$119 million for the operations and improvements to our community including venues, disaster management services, libraries, cemeteries and public health services
- \$174 million for our environment programs and services, including management, maintenance and enhancement of our beaches, foreshores, coastal infrastructure and canals; bushland conservation and habitat; and improving the health of our rivers, streams, estuaries and water bodies
- \$162 million for economic initiatives which includes developing the new runway at the Sunshine Coast Airport; delivering the International Broadband Submarine Cable network; continuing the Maroochydore city centre development; a range of local business support and investment attraction services; and continuing support to attract and host major events.

"From library services and local venues to sporting fields, parks and gardens, coastal restoration and rehabilitation and continuing to expand our conservation estate, our budget focuses on delivering for communities right across our region," Mayor Jamieson said.

"For a start, Council has allocated \$85 million to ensure our 1403 hectares of parks and gardens, sporting venues and recreation parks, trails and facilities across the Sunshine Coast are well maintained, accessible and can be enjoyed by everyone.f

"Our parks and reserves network is highly valued by our residents and contributes to the Sunshine Coast's unique character, lifestyle and rich biodiversity.

"This network provides the 'green frame' of the region's urban areas, edging our rivers, beaches and foreshores, lining our streets and identifying our communities. It also makes the region an attractive place to visit and provides opportunities for our residents to get active.

"Our region's sporting clubs also play a key role in promoting healthy, active lifestyles and bringing people together, which is why Council has allocated \$6.9 million to renew and upgrade some of our sporting facilities.

"This includes \$1.9 million to finalise upgrades to AFL and netball facilities at the Maroochydore Multi Sports Complex and \$2.1 million to finalise stage two of the regional tennis centre at Caloundra."

Council will also contribute \$3.4 million towards community grants, sports field maintenance, community partnerships and other programs in recognition of the value of its partnerships with community organisations and what they contribute to our region.

"Libraries across the region will continue to be supported as great community spaces to meet, learn and play, with Council allocating \$14 million to support the activities delivered through these vital community assets," Mayor Jamieson said.



"Our Libraries offer so much more than a place to borrow a book, with our residents able to enjoy WiFi, workshops, talks, holiday activities, preservation stations, technology sessions and the online 24/7 eLibrary - which is all provided free of charge."

Mayor Jamieson said council had maintained its focus on providing core council services and investing in local infrastructure which supported communities on a daily basis, while continuing to invest in region-shaping projects which would provide opportunities, employment and better access to services for residents into the future.

"Projects such as the International Broadband Submarine Cable network and the Sunshine Coast Airport Expansion ensure our economy and our community are well-placed to respond to the rapidly evolving demands of the 21st century and enable our region to succeed in the global environment," Mayor Jamieson said.

"Council will continue to deliver the Airport expansion project which is on schedule to be completed in 2020, with \$105 million allocated in 2019/20 as part of the total project delivery budget.

"This project will deliver enormous benefits to the Sunshine Coast, contributing \$4.1 billion to the local economy over the period to 2040 and generating around 2230 local jobs.

"Council has also allocated \$14.4 million as part of its \$20 million contribution to deliver the International Broadband Submarine Cable network, which is scheduled to be in service by mid-2020."

The \$35 million Sunshine Coast International Broadband Submarine Cable project is a jointly funded initiative between Sunshine Coast Council and the Queensland Government's Jobs and Regional Growth Fund.

"The Sunshine Coast cable network will provide the fastest international data and telecommunications transmissions from the east coast of Australia to Asia and the second fastest to the United States," Mayor Jamieson said.



"The project is forecast to deliver up to 864 new jobs and stimulate \$927 million in new investment in Queensland.

"Council will also allocate \$16.6 million towards its long-term, 20-year city building initiative in Maroochydore.

"This will facilitate the delivery of further public infrastructure within the city centre, such as road and service networks and other elements of the public realm."

Council will also continue with a range of initiatives to support community vitality and economic activity in local areas, including investing \$763,000 in 2019/20 in the Nambour Heritage Tramway Project; \$2 million in the Landsborough Placemaking Master Plan Project and \$1 million to improve the Beerwah Aquatic Centre.

General rates for the majority of Sunshine Coast ratepayers will increase by \$36.20 to \$1243.20, while the cost to collect a standard 240 litre wheelie bin will increase by \$8.60 to \$298.60.

The Environment, Heritage and Transport levies will rise by a combined total of \$3.50 which, when added to the increase to general rates and wheelie bin collection services, results in a total increase of 2.97% for most households.

The combined increase equates to 93 cents per week, or \$48.30 per year.

Pensioners will also continue to receive the pensioner rebate which equates to a value of \$3.7 million this year.

Total Environment Levy contributions will increase to \$10.9 million this year.

"Our environment and conservation program is the envy of other local governments and we are investing far more in this important area of responsibility than other councils," Mayor Jamieson said

"This year our investment includes \$1.34 million to rehabilitate our coastal dunes, manage shoreline erosion, educate our community and begin gathering the baseline data needed for a coastal health monitoring and reporting framework.

"An \$824,000 allocation will fund partnerships and grants for not-for-profit community environmental groups and landholders and a further \$545,000 will support Land for Wildlife incentives and the Voluntary Conservation Agreement program which assists landholders with their conservation efforts."



The Transport Levy will raise \$6.2 million this year and continue to be directed towards planning for an integrated transport solution for our region, including partnering with the State Government to deliver a detailed business case which will include pricing options for Light Rail.

The Transport Levy also supports valuable council-run services like Council Link, the Flexilink trials and the Kenilworth Community Transport Service.

Mayor Jamieson said council would continue upgrading bus stops to comply with the Disability Discrimination Act requirements and invest in travel behaviour change programs.

"While the public transport network is the responsibility of the State Government, our council is forging ahead with planning potential solutions so our community can access the transport services the region needs, given the population growth we are experiencing now and will continue to experience into the future," he said.

The Heritage Levy will raise \$1.8 million to go towards projects across four themes – knowledge, conservation, support and communication.

"Council will research regional stories, conserve the region's heritage assets, including our State Heritage-listed Bankfoot House and its collection and support the region's community museums and historical societies through grants, professional development, workshops, community programs, collaborative marketing and events," Mayor Jamieson said.

"Our cultural heritage projects developed in collaboration with Kabi Kabi, Jinibara and Descendants of Australian South Sea Islander peoples will also be supported."

Mayor Jamieson said the council budget was in an excellent financial position, enabling council to deliver a wide breadth of services to the community as well as invest in region-shaping projects which would provide opportunities for the community today and well into the future.

"After all, that is what a healthy, smart, creative region does."

BUDGET PROJECTS

\$320 million capital works program includes:

- \$97 million on transport and stormwater projects
- \$26 million on community, sporting and other public facilities
- \$17 million on parks, gardens and public amenities
- \$21 million on waste management
- \$5 million on holiday parks and the Caloundra Aerodrome
- \$105 million on Sunshine Coast Airport Expansion
- \$14.4 million on Sunshine Coast International Broadband Network
- \$16.6 million on Maroochydore City Centre.



Mayor's Message



Our communities are our future – and this is the focus of Sunshine Coast Council's \$848 million budget for 2019-2020.

Our council has delivered a budget which invests in our greatest assets – our communities, our environment and natural assets, and our economy.

From library services and local venues to sporting fields, parks and gardens, coastal restoration and rehabilitation, and continuing to expand our conservation estate, our budget focuses on delivering for communities right across our region.

Council is also making major investments in improving our local roads and pathways to enable our residents to move around the region and to keep these assets in great shape. We are delivering region-making projects such as the Sunshine Coast Airport expansion project, the new Maroochydore City Centre and the International Broadband Submarine Cable, all of which are delivering jobs now and will continue to generate more enduring employment.

This is the eighth consecutive budget from our council which delivers a surplus and one that has our community and your needs front and centre – today, next year and well into the future.

After all, that is what a healthy, smart, creative region does.

Mark Jamieson Mayor



Budget at a Glance

Council adopted the \$848 million 2019/20 council budget at a special meeting on 20 June 2019.

The budget was developed in conjunction with:

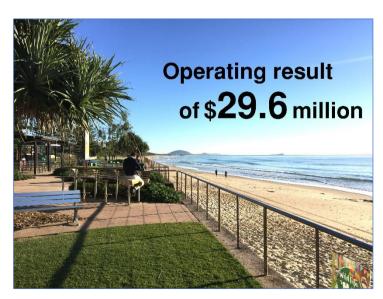
- council's Operational Plan 2019/20
- and in accordance with council's Financial Sustainability Plan 2015-2025.

Budget snapshot

- A budget which includes a positive operating result of \$29.6 million
- A \$848 million dollar budget which delivers services and opportunities to keep our region great
- A \$320 million dollar Capital Works Program
- Environment Levy increases by \$2 to \$76
- Transport Levy increases by \$1 to \$44
- Heritage Levy increases by 50c to \$13
- \$8.60 increase to waste management charges for a 240L wheelie bin
- Overall the general rates and waste management charges combined results in a 2.97% increase
- Pensioner discount continues.
- On-time payment continues

This is a budget that:

- Focuses on delivering for our communities now and into the future
- Invests in our greatest assets-our people, our environment and natural assets, and our economy.



There's something for you in the 2019/20 budget

Community events, venues and parks

- Horizon Festival will once again bring the Sunshine Coast to life with a 10-day celebration of arts and culture
- \$9 million to keep our playgrounds and parks in good condition including \$300,000 for a new playground and much more at Turner Park, Beerwah; \$300,000 at Graeme Stewart Park, Currimundi; and \$655,000 for an adventure playground and more at Russell Family Park, Montville
- Caloundra Regional Gallery will continue to showcase local and national artists in professionally curated exhibitions and programs
- Libraries continue to be great community spaces to meet, learn and play. Check in for WiFi, books, workshops, talks, holiday activities, preservation stations, technology sessions and the online 24/7 eLibrary
- \$1.37 million to complete some missing links along the Coastal Pathway at Tay Avenue, Caloundra; Oceanic Drive, Bokarina and Wilson Avenue, Dicky Beach.

Travelling around our region

\$82.7 million will go towards improving and maintaining our local road and transport network, including:

- \$6.9 million and \$6 million respectively for a four-lane upgrade to both Parklands Boulevard, Meridan Plains and Sippy Downs Drive, Sippy Downs
- \$20 million on resurfacing more than 117 streets across our region
- more than \$4 million to improve facilities and infrastructure for walkers and cyclists including pathway renewals, new green cycle lanes and the start of a new link along Nambour Connection Road, between Erbacher Road and Magnolia Street, Nambour
- \$3.3 million on sealing gravel roads including Kiamba Road, Kiamba and McGilchrist Road, Eudlo and the planning and design work to seal Zgrajewski Road and sections of North Arm-Yandina Creek Road, Yandina Creek.

Enjoy being active

- Healthy Sunshine Coast will provide free and low cost exercise classes - from group fitness to outdoor yoga - across our region
- \$6.9 million is allocated to upgrade sporting facilities supporting our community to get out, get active and form connections. This includes \$1.9 million for the Maroochy Multi-Sports Complex and \$2.1 million to finalise stage 2 of the Regional Tennis Centre at Caloundra.



- \$70,000 to provide visitor access to Doonan Creek Environmental Reserve at Verrierdale
- \$705,000 for the first stage of a program to replace pathways across our region from Coolum to Burnside, Minyama to Little Mountain and widen them to 1.8 metres to cater for prams and mobility scooters.

Protecting our environment

- Over \$3 million for 26 projects to improve the quality of stormwater entering streams and water bodies
- \$1.34 million through the Environment Levy to rehabilitate coastal dunes, manage shoreline erosion and implement a coastal health monitoring system
- More than \$1 million to upgrade recreation trails across the region and progress the Adventure Sunshine Coast project; and \$300,000 for boardwalk upgrades at Mary Cairncross Scenic Reserve
- \$1.1 million for programs and services at Mary Cairncross Scenic Reserve, Maroochy Bushland Botanic Gardens and Maroochy Wetlands - our key centres for conservation, learning and community based partnerships
- \$4 million invested in our programs with community volunteers and private landholders to support environmental education, land restoration and wildlife care
- \$500,000 to complete the \$1 million Maroochydore Beach renourishment program to improve shoreline resilience, community access and enjoyment
- A new roaming education hub called the Coastal Discovery Centre will open.



Dog owners

- A new mobile app will be developed to give dog owners quick and easy information about off-leash, on-leash and prohibited areas across our region
- \$48,000 for a new dog off-leash area at Elders Street, Nambour
- Our littlest residents will continue to enjoy the responsible pet ownership education program in schools and childcare centres across our region.

Operating a business

- Businesses and their employees will be able to access 'B-Well and Prosper' a wellbeing and mental health portal with workshops, factsheets, podcasts and initiatives
- \$14.4 million for the International Broadband Submarine Cable network, which is on track to be in service by mid-2020, and forecast to deliver up to 864 new jobs and stimulate \$927 million in new investment in Queensland
- \$105 million to continue the Sunshine Coast Airport Expansion project, which is on track for completion in 2020 and forecast to create 2230 new full-time direct and indirect jobs by 2040
- A Reduced Infrastructure Charge will remain in place until June 2022 to incentivise investment in defined central areas of Nambour and Caloundra.

Environment, Transport and Heritage Levies

The Heritage, Transport and Environment levy contributions made by all ratepayers enables us to build on our investment in our environment, plan for our region's future transport needs and preserve and celebrate our cultural heritage.

Heritage Levy

The Heritage Levy will increase by 50 cents to \$13, and will continue to:

- support research into regional stories, and explore options for our community to better interact with our heritage through digital solutions
- conserve the region's heritage assets, including State Heritage-listed Bankfoot House and its collection
- support the region's community museums and historical societies through grants, professional development, workshops, community programs, collaborative marketing and events
- support cultural heritage projects in collaboration with Kabi Kabi, Jinabara and Descendants of Australian South Sea Islander peoples.

Transport Levy

The Transport Levy will increase by \$1 to \$44, to support:

- the detailed business case for the Light Rail project and other strategic transport planning outcomes
- the continuation of local transport services for our community such as Council Link, the Flexilink trials and the Kenilworth Community Transport Service
- the continuation of bus stop upgrades to comply with the Disability Discrimination Act requirements
- travel behaviour change programs.



Environment Levy

The Environment Levy will increase by \$2 to \$76, and will continue to:

- support the implementation of the Environment and Liveability Strategy
- protect and enhance our valued natural environment, including our native plants and animals, waterways and wetlands and coastal environments
- support the purchase and management of conservation lands, catchment and coastal rehabilitation projects, and partner with private landholders and environment and community groups.

Not-for-profit organisations

- Charities and not-for-profit organisations will receive a 50 percent fee reduction when lodging a development application
- \$3.4 million in community grants to support projects, events and activities of not-for-profit groups.

Pay your rates on-time

Take advantage of your on-time rate payment discount.

Pensioner rate concession

Eligible pensioners continue to receive a rate concession.

Set and forget your rates payment

Did you know that you can set up a direct debit to have your rates paid in full on the due date? That way, you can set and forget your payment and guarantee receiving your on-time payment discount.

You can also receive your rates notice by email. You'll be helping the environment and if you are travelling or have moved house, you will know when your rates are due.

Check out MyCouncil

You can register your pets, enter and track a service request, view and pay council accounts quickly and view your rates notice on MyCouncil - a secure online gateway to council's services.



Rating Comparison

The differential general rate revenue for the 2019/20 financial year will continue to be levied using a system of differential general rating. The system includes 49 differential categories.

The differential general rate increase of 3.0% results in a minimum differential general rate for the 2019/20 financial year of \$1,243.20, an increase of \$36.20 per annum from \$1,207 per annum in 2018/19. Residential properties account for 51.4% of all rateable properties and 67% of these residential properties incur a minimum differential general rate.

The three separate charges levied in the region have increased collectively by \$3.50, the Environment Levy increased by \$2 to \$76 per annum, the Transport Levy increased by \$1 to \$44 per annum, and the Heritage Levy increased by \$0.50 to \$13 per annum.

The special rates and charges of the Twin Waters Maintenance Charge and the Montville Beautification Levy minimum charge have not changed. The Sunshine Cove Maintenance Levy has increased by 2% in the 2019/20 financial year. The Mooloolah Island Maintenance Charge and the Brightwater Estate Landscaping Charge have decreased.



The continuation of pensioner concessions for the 2019/20 financial year is currently estimated at \$3.7 million. There are approximately 20,000 eligible pensioner properties comprising of:

- 9,000 properties owned by ratepayers receiving a part pension
- 11,000 properties owned by ratepayers receiving a full pensioners.

Waste Management domestic waste charges for the 2019/20 financial year have increased on average 3%:

- the cost of a 140 litre domestic waste container serviced weekly has increased by \$7.60, from \$252.50 to \$260.10
- the cost of a 240 litre domestic waste container serviced weekly has increased by \$8.60, from \$290 to \$298.60.

The cost of a 240 litre green waste container serviced fortnightly has not changed and holding tank service charges have increased by 2.5%.

In accordance with the *Waste Reduction and Recycling Act 2011*, as amended by the *Waste Reduction and Recycling (Waste Levy) Amendment Act 2011*, the commercial waste collection charges for commercial premises are inclusive of the costs to service the Queensland Waste Levy.

The change in rates and charges from 2018/19 to 2019/20 is 2.97%, detailed below:

Total Rates and Charges	2018/19	2019/20	\$ Variation
Minimum differential general rate	\$1,207	\$1,243.20	\$36.20
240 litre domestic waste container	\$290	\$298.60	\$8.60
Environment Levy	\$74	\$76	\$2
Public Transport Levy	\$43	\$44	\$1
Heritage Levy	\$12.50	\$13	\$0.50
Gross Rates and Charges	\$1,626.50	\$1,674.80	\$48.30
Discount (differential general rate only)	\$60.35	\$62.16	\$1.81
Net Rates and Charges	\$1,566.15	\$1,612.64	\$46.49

For the purpose of comparison, the State Emergency Management Levy, Pensioner Concessions and other localised benefited area levies have been omitted in the above example.

Notes:

- General rates have increased by 2.97%
- Wheelie Bin charge has increased on average 3%
- Levies have collectively increased by \$3.50




Region Making Projects

Council is investing in Region Making Projects that align with Council's vision - "to be Australia's most sustainable region – healthy, smart, creative".

A total capital works program of \$320 million including three region making projects for 2019/20 and future years:

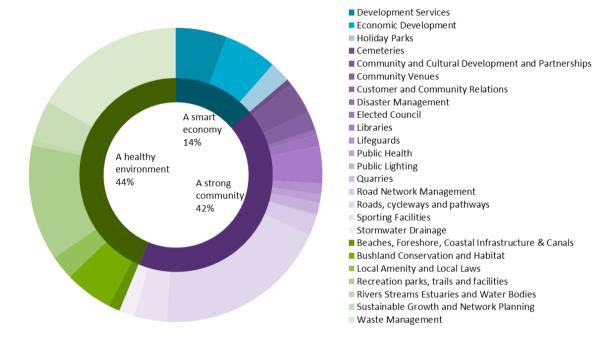
- Maroochydore City Centre
 \$16.6 million for the continuation of the development of the new Maroochydore City Centre.
- <u>Sunshine Coast Airport Runway Project</u>
 \$104.8 million for the Sunshine Coast Airport Runway Project. The project will deliver a new runway fully compliant with regulatory standards, runway end taxiway loops, an expanded apron and terminal facilities, a new air traffic control tower and associated infrastructure.
- <u>Sunshine Coast International Broadband Network</u>
 \$14.4 million for the delivery of the Sunshine Coast International Broadband Network.



Council's Core Services

Council's Corporate Plan sets the pathways we will pursue on behalf of our community. It encompasses our essential day-to-day services and game changing projects for the next five years.

The plan guides decision-making, identifies key operational actions, is the primary business planning and performance tool and steers budget operations with the following services:



A STRONG COMMUNITY

In all our communities, people are included, treated with respect and opportunities are available to all.

Strategic pathways:

- Safe and healthy communities
- Resilient and engaged communities
- A shared future that embraces culture, heritage, diversity
- · People and places are connected
- A creative culture that supports community cohesiveness, development and wellbeing.

How we will measure our progress:

- Annual patronage at Council owned community facilities and events, including major venues, aquatic facilities, libraries, and the gallery will increase by 5% each year.
- Over 80% of customers will be satisfied with Council venues provided for hosting community events and programs.
- Customer satisfaction with library and cultural programs will be 80% or more.
- Community capital projects investments (for every \$1 contributed from Council's grants programs) will be 3:1 ratio.

A HEALTHY **ENVIRONMENT**

Maintaining and enhancing the region's natural assets, liveability and environmental credentials.

Strategic Pathways:

- A resilient region shaped by clever planning and good design
- Protection and enhancement of our natural assets and distinctive landscapes
- Responsive, accessible and well managed assets and infrastructure
- Transitioning to a sustainable and affordable way of living
- A reputation for innovation and sustainability.

A SMART **ECONOMY**

A prosperous, high-value economy of choice for business, investment and employment.

Strategic pathways:

- Strong economic leadership, collaboration and identity
- New capital investment in the region • Investment and growth in high value industries
- · Strong local to global connections
- A regional hub for innovation, entrepreneurship and creativity
- A natural, major and regional event destination.

How we will measure our progress:

- Council will maintain the regional inter-urban break at its 2017 extent of 32,034 hectares.
- Aim to increase renewable energy capacity to greater than 162 megawatts.
- Aim to reduce Council's greenhouse gas emissions to less than 0.45 tonnes of carbon dioxide equivalent per resident.
- Acquisition of 9.6 hectares of land (per 1000 residents) through the environment levy for conservation and preservation purposes.
- Maintenance of 4.74 hectares of land (per 1000 residents) for sport and recreation purposes.

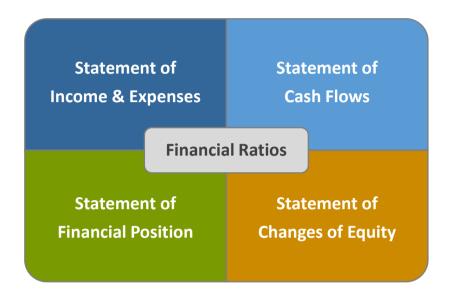


How we will measure our progress:

- A \$1.4 billion annual value of construction from building approvals.
- An estimated \$70 million annual economic benefit from Council supported major and regional events.
- Supporting the local economy through spending 70% of annual contracts with local businesses.
- An 80% level of satisfaction with industry and business programs that support the growth of the regional economy.

Financial Statements

The Financial Statements have been prepared in accordance with legislative requirements and reflect the anticipated operational activities of Council over the 2019/20 financial year, plus forecast for the following 9 years. Council's financial position continues to be strong over the budgeted period.



Financial Statements contained within this report include:

Statement of Income and Expenses - presents Council's consolidated operational revenues and expenses (where money comes from and how it is spent); along with a summary of capital expenditure

Statement of Cash Flows - reports how revenue received and expenses paid impact on Council's cash balances

Statement of Financial Position - identifies the predicted financial position of Council, including Assets (what we own); Liabilities (what we owe); and Equity (our net worth)

Statement of Changes in Equity - reports all changes to equity (Council's assets net of liabilities) during the financial period

Financial Sustainability Ratios - key financial indicators that measure Council's financial performance.

Statement of Income & Expenses

2019/20 Operating Budget

Council's 2019/20 operating result of \$29.6 million is made up of \$484 million of operating revenue, funding \$454 million of operating expenses.

Rates and charges as detailed in the Revenue Statement account for 66% of Council's operating income estimated at \$321 million for 2019/20. Fees and charges form the next largest contribution to Council's income, with a budget of \$57.8 million, made up of \$39.3 million in general cost recovery and commercial charges and \$18.5 in development and plumbing services fees. Council adopted the 2019/20 Fees and Charges registers at the Ordinary Meeting held on 23 May 2019.

The following revenue streams from Unitywater are included in the budget totalling \$49.8 million:

- Interest on shareholder loans \$23.9 million
- dividends \$19.5 million
- tax equivalents \$6.3 million.

Council's Region Making Projects will contribute to total Other Revenue of \$25 million included in the 2019/20 Budget:

• Maroochydore City Centre land sales \$11.9 million.

Council will also receive external grants and contributions totalling \$12.2 million with the Federal Assistance Grant of \$10.3 million and the Libraries State Resources Grant of \$1.6 million, the most significant.

Council estimates its interest received on investments for 2019/20 to be \$8.8 million. Council has budgeted to receive \$14 million in relation to the State Waste levy that is being introduced in 2019/20.

The 2019/20 budget sees \$430 million invested in Council core services and projects, such as:

- \$55 million to maintain and operate parks and gardens and sporting facilities
- \$51 million to maintain roads, pathways and stormwater
- \$36 million in the operations and maintenance of libraries, galleries and community facilities
- \$31 million for economic initiatives including major events and the operations and maintenance of holiday parks
- \$32 million towards the environment, including beaches, foreshores and bushland conservation
- \$7 million contributed to community events and grants.

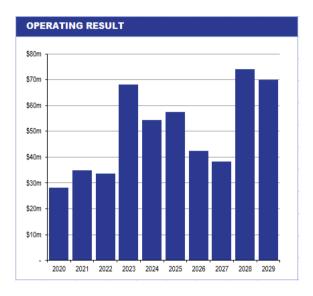
Depreciation of \$79 million is additional to the summary above.

In delivering council services, employee costs account for \$145 million with an additional \$16.5 million of employee costs included in the delivery of capital projects. The workforce of 1,692 full time equivalents (FTE) will deliver the outcomes arising from this budget. Council also partners with contractors in the order of \$101 million and a further \$80 million contributes to materials, supplies, utilities and community grants.

Long Term Forecasts

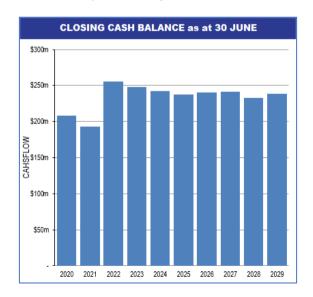
Operating Result

The following graph, which shows Council's operating result for the period 2019/20 to 2028/29 net of capital revenues, is a strong indicator of Council's ongoing financial sustainability. Land sales associated with the Maroochydore City Centre Project are included in the operating result.



Statement of Cash Flows

Over the coming 10 years it is anticipated that Council will maintain a consistent cash balance at above QTC minimum requirements, while investing in key region making projects. The cash balance increases in 2021/22 due to the lease payment from council's operating partner for the completion of the Sunshine Coast Airport Runway.



Statement of Financial Position

Non-current assets are estimated to grow to \$7.6 billion by 2029 – an increase of \$1.8 billion over 10 years. This growth reflects Council's strong investment in capital works. A significant portion of the investment relates to roads, pathways and stormwater with \$664 million forecast spend over the 10 year period.

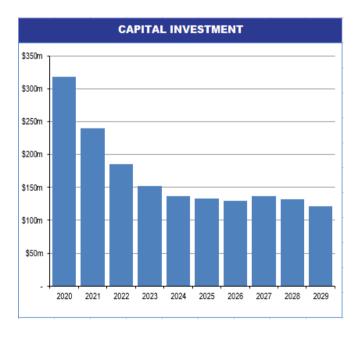
The Maroochydore City Centre development is a 25 year project, with non-current assets estimated to increase to \$165 million by 2029.

It is planned that Council's overall debt will decrease by \$346 million to \$226 million in 2029. Council's debt will peak at \$632 million in 2020/21, due to works associated with the Sunshine Coast Airport Runway Project. It is estimated that the transfer of operations to council's operating partner will reduce the debt by \$245 million in 2021/22.

Capital Expenditure

The 10 year forecast identifies the investment in infrastructure assets of \$1.9 billion funded from the operating result, revenue raised to fund depreciation, capital contributions from State and Commonwealth Government grants, developers, and loan funding.

A graph of the total estimated Capital Works Program by year for the period 2019/20 to 2028/29 is below, including Region Making Projects.



Financial Sustainability

Under the *Local Government Regulation 2012*, Council must prepare an accrual based budget for each financial year which is consistent with Council's Long Term Financial Forecast, 5-year Corporate Plan and Annual Operational Plan.

To comply with section 169(5) of the *Local Government Regulation 2012* Council must also publish results against a series of measures of financial sustainability for the budget year and the next nine (9) financial years:

- a) asset sustainability ratio
- a) net financial liabilities ratio
- b) operating surplus ratio

The following additional measures are also included to further demonstrate Council's long term financial sustainability:

- council controlled revenue ratio
- total debt service cover ratio
- cash expense cover ratio.

The budgeted statements are aligned with Council's Long Term Financial Forecast, Financial Plan, Corporate Plan, Operational Plan and the Department of Infrastructure, Local Government and Planning financial sustainability measures in the 2019/20 budget year and each of the subsequent nine (9) years.

The Asset Sustainability Ratio (reflecting the ongoing development of Council's asset management plans) is in line with Council's targeted ratio, considering Council's relatively young asset base. Council has determined an Asset Sustainability Ratio range of between 60% and 70% for 2019/20.

The Net Financial Liabilities Ratio (reflecting the extent to which the net financial liabilities of Council can be repaid from operating revenue) exceeds the target range in years 2019, 2020 and 2021. The 10 year capital works program requires \$245 million in borrowings for Sunshine Coast Airport Runway Project. Council's debt funding of the Sunshine Coast Airport Runway Project will require the Net Financial Liabilities Ratio target to be exceeded in years 2019, 2020 and 2021.

The Department of Infrastructure, Local Government and Planning Financial Management (Sustainability) Guideline 2013 states – "High average Net Financial Liabilities ratio projections over the long-term are typically indicative of a local government that is undertaking / has undertaken significant infrastructure projects. Whilst some local governments may not achieve the recommended target for Net Financial Liabilities Ratio on average over the long-term, this does not necessarily indicate that a local government is likely to be unsustainable over the long-term. In such cases, well-managed local governments with robust financial management systems and the ability to service current and projected debt levels, can maintain long-term sustainability and average Net Financial Liabilities ratio projections over the long-term that exceed the recommended target."

STATEMENT OF INCOME AND EXPENSES

For period ending 30 June 2020

Sunshine Coast Council - Total

	Revised Budget*	Original Budget					Forecast				
	2019 \$'000	2020	\$1000	2022 \$'000	2023 \$'000	2024 \$'000	2025 \$'000	2026 \$°000	\$2027	\$202	\$202
Operating Revenue			Ī								
Gross Rates & Utility Charges	305.882	335,690	349,387	363.670	379,060	396,521	414.818	433.991	454.084	475,139	497.203
Interest from Rates & Utilities	670	670	669	730	762	800	839	880	923	896	1.016
Less Discounts, Pensioner Remissions	(13,414)	(14,871)	(15,525)	(16,208)	(16,922)	(17,751)	(18,621)	(19,533)	(20,490)	(21,494)	(22,547)
Net Rates & Utility Charges	293,138	321,489	334,562	348,192	362,901	379,570	397,036	415,338	434,517	454,613	475,672
Fees & Charges	56.754	57.857	59,506	61.202	63,313	65,498	67.757		72,513	75.015	77,603
Interest Received from Investments	8,768	8,838	8,838	8,838	8,838	8,838	8,838		8,838	8,838	8,838
Grants and Subsidies - Recurrent	8,176	12,329	12,329	12,329	12,329	12,329	12,329		12,329	12,329	12,329
Operating contributions	303	319	319	319	319	319	319	319	319	319	319
Unitywater Participation	50,095	49,838	49,838	49,838	49,838	49,838	49,838	49,838	49,838	49,838	49,838
Other Revenue Internal Revenues	23,997	25,016	42,065	62,401	33,333	40,233	21,110	21,132	42,360	10.503	39,832
Total Operating Revenue	446,943	483,788	515,789	551,688	539,736	562,795	566,714	587,704	630,868	657,259	675,297
Operating Expenses											
Employee costs	140 389	145 196	150 205	155 387	160 748	166 294	172 034	177 966	184 106	190 458	197 029
Materials & Services	174 323	191 695	204 505	224 158	213,870	225,250	228 886	237,320	254 244	264 609	269,806
Finance Costs	9,824	10,025	13,175	16,263	11,457	10,938	9,970	8,910	7,576	6,484	5,163
Company Contributions	1,495	1,527	1,556	1,586	1,625	1,666	1,707	1,750	1,794	1,839	1,885
Depreciation	75,355	79,076	81,429	84,011	87,151	90,056	93,452	96,740	100,198	103,619	107,232
Other Expenses	21,975	21,206	21,810	22,432	23,206	24,006	24,835	25,691	26,578	27,495	28,443
Recurrent Capital Expenses	12,257	5,250	3,732	4,279	2,967	3,155	2,658	2,667	2,958	2,973	2,658
Total Operating Expenses	435,619	453,975	476,413	508,116	501,024	521,876	533,540	551,045	577,454	597,476	612,216
Operating Result	11,325	29,813	39,376	43,572	38,712	43,919	33,174	36,659	53,414	59,783	63,081
Non-recurrent Revenue & Expenses											
Capital Revenue											
Capital Grants and Subsidies	18,544	12,245	5,385	5,385	5,385	5,385	5,385	5,385	5,385	5,385	5,385
Capital Contributions	31,599	31,599	31,631	28,631	29,642	29,483	29,403	29,403	29,403	23,634	23,634
Contributed Assets	000,000	00,000	000,000	000,000	45,000	40,125	41,278	48,400	49,072	50,913	22,180
Total Capital Revenue	110,143	103,844	92,016	84,016	80,028	80,993	82,067	83,249	84,460	79,933	81,206
Non-recurrent Expenses											
Profit/Loss on disposal, revaluation & impairment	'			(29,047)			'	'	•		
Movements in landfill and quarry provisions	(2,654)	(2,654)	(2,704)	(2,756)	(2,824)	(2,895)	(2,967)	(3,042)	(3,118)	(3, 196)	(3,275)
Assets transferred to third parties	(11,285)	•	•	'	'	'	•	'	'	'	'
NET RESULT	107,377	131,004	128,688	92,786	115,915	122,018	112,273	116,866	134,756	136,521	141,011

STATEMENT OF FINANCIAL POSITION

For period ending 30 June 2020

For Period Ending 30 June

Sunshine Coast Council - Total

Statement of Financial Position (ii)

277,564 23,939 12,812 30,742 445,958 6,580,006 11,496 14,571 87,909 37,611 28,314 35,028 2,121,189 5,384,366 188,862 188,605 52,280 345,058 538,213 7,590,243 7,935,301 240,885 429,747 7,505,554 2029 235,066 22,945 12,874 29,992 7,353,015 12,539 14,571 7,520,335 2,109,661 5,243,354 445,958 6,509,054 7,821,212 84,841 52,200 27,623 34,173 98,838 218,354 51,005 538,213 269,359 468,197 300,877 2028 1,977,146 17,155 14,571 445,958 6,251,182 7,267,079 7,575,397 7,083,980 5,106,833 243,111 21,995 13,950 29,261 81,889 50,602 26,702 33,340 192,533 249,580 49,304 308,317 538,213 298,884 491,417 2027 242,239 21,086 15,058 28,547 21,862 14,571 79,049 48,049 25,811 32,527 1,831,987 445,958 5,995,881 7,323,415 286,256 47,660 6,804,064 6,770,726 7,016,484 333,915 519,351 4,972,077 306,931 538,213 185,436 2026 \$,000 238,742 20,218 13,942 27,851 445,958 5,753,304 18,680 14,571 76,314 43,713 24,950 31,733 299,781 46,070 6,548,918 7,071,480 1,693,707 4,855,211 538,213 176,711 522,562 300,754 345,851 Forecast 2025 2,000 16,356 13,074 445,958 5,517,875 6,532,972 6,836,058 73,594 40,310 24,118 30,959 6,303,681 1,560,744 243,451 19,388 27,172 168,982 318,861 44,534 532,377 538,213 14,571 363,395 4,742,937 303,086 2024 \$.000 16,555 6,300,981 1,433,879 26,509 445,958 5,285,684 349,453 43,049 6,054,799 6,608,512 70,580 37,114 23,314 30,204 249,504 18,594 12,924 538,213 14,571 161,212 392,502 553,714 4,620,920 307,532 2023 1,313,615 445,958 5,048,126 19,730 14,571 6,066,598 6,380,160 367,120 41,613 5,818,619 256,194 17,885 13,620 25,862 68,152 32,652 22,537 29,468 4,505,005 538,213 152,808 408,733 561,541 313,562 2,000 194,081 17,240 17,181 25,232 460,958 5,103,925 33,028 14,571 6,150,694 66,000 26,800 21,785 28,749 5,615,176 1,205,958 4,409,219 6,404,428 605,694 40,225 789,252 253,735 538,213 143,334 645,919 2021 1,102,128 4,280,530 549,554 39,110 17,877 24,761 460,958 4,789,572 36,009 5,839,322 6,107,614 64,122 22,774 21,181 28,213 16,621 724,955 14,571 588,665 209,032 268,291 538,213 136,291 201,182 15,241 17,889 24,299 460,958 1,408,055 396,649 38,027 5,458,357 1,001,467 4,149,526 258,612 538,213 14,571 5,716,969 60,933 22,085 20,594 27,687 131,299 434,676 565,975 5,150,993 36,560 Revised Budget* 2019 2,000 Non-current assets classified as held for sale **Fotal Non-Current Liabilities** rade and other receivables Trade and other receivables Property, plant & equipment **JET COMMUNITY ASSETS Fotal Non-Current Assets** Trade and other payables Asset revaluation surplus Investment in associates **Fotal Current Liabilities Non-Current Liabilities** Other Financial Assets Long Term Inventories Short Term Borrowings Long Term Borrowings Long Term Provisions Fotal Current Assets Cash & Investments Non-Current Assets **FOTAL LIABILITIES** Retained Earnings **Current Liabilities** Community Equity Intangible assets **FOTAL ASSETS Current Assets** Inventories Provisions

Reflects the Statement of Estimated Financial Position for 2018/19

FOTAL COMMUNITY EQUITY

7,083,980 7,353,015 7,505,554

6,054,799 6,303,681 6,548,918 6,804,064

5,818,619

5,150,993 5,382,659 5,615,176

STATEMENT OF CHANGES IN EQUITY

For period ending 30 June 2020

Sunshine Coast Council - Total	rotal										
Statement of Changes in Equity (iii)	€								For Per	For Period Ending 30 June	30 June
	Revised Budget	Original Budget					Forecast				
	2019 \$'000	2020 \$1000	2021 \$'000	2022	2023 \$1000	\$2024	2025 \$1000	2026 \$'000	2027 \$'000	2028 \$'000	2029
Capital Accounts											
Asset Revaluation Reserve Balance at beginning of period	904,819	1,001,467	1,102,128	1,205,958	904,819 1,001,467 1,102,128 1,205,958 1,313,615 1,433,879 1,560,744 1,693,707 1,831,987 1,977,146 2,109,661	1,433,879	1,560,744	1,693,707	1,831,987	1,977,146	2,109,661
Asset revaluation adjustments Transface to capital recented and chareholdings	96,648	100,661	103,829	107,657	120,264	126,865	132,964	138,280	145,159	132,514	11,528
riansiers to capital, reserves and snarenoidings		'	'	'	'	'	'	'	'	'	'
Balance at end of period	1,001,467	1,102,128	1,205,958	1,313,615	1,001,467 1,102,128 1,205,958 1,313,615 1,433,879 1,560,744 1,693,707 1,831,987 1,977,146 2,109,661 2,121,189	1,560,744	1,693,707	1,831,987	1,977,146	2,109,661	2,121,189
Retained Earnings Balance at beginning of period	4 042 150	4 149 526	4 280 530	4 409 219	4 M20 1FF	4 620 920	4 742 937	4 855 211	770 077	5.106.833	5 243 354
Net result for the period	107,377	131,004	128,688	95,786	115,915	122,018	112,273	116,866	134,756	136,521	141,011
Transfers to capital, reserves and shareholdings	1				,	•		•		1	•
Transfers from capital, reserves and shareholdings		•									'
Asset revaluation adjustments	•					•		1			1
Balance at end of period	4,149,526	4,280,530	4,409,219	4,505,005	4,149,526 4,280,530 4,409,219 4,505,005 4,620,920 4,742,937 4,855,211 4,972,077 5,106,833 5,243,354 5,384,366	4,742,937	4,855,211	4,972,077	5,106,833	5,243,354	5,384,366
Total											
Balance at beginning of period	4,946,968	5,150,993	5,382,659	5,615,176	4,946,968 5,150,993 5,382,659 5,615,176 5,818,619 6,054,799 6,303,681 6,548,918 6,804,064 7,083,980 7,353,015	6,054,799	6,303,681	6,548,918	6,804,064	7,083,980	7,353,015
Net result for the period	107,377	131,004	128,688	95,786	115,915	122,018	112,273	116,866	134,756	136,521	141,011
Transfers to capital, reserves and shareholdings					'						'
Transfers from capital, reserves and shareholdings				'							1
Asset revaluation adjustments	96,648	100,661	103,829	107,657	120,264	126,865	132,964	138,280	145,159	132,514	11,528
Balance at end of period	5,150,993	5,382,659	5,615,176	5,818,619	5,150,993 5,382,659 5,615,176 5,818,619 6,054,799 6,303,681 6,548,918 6,804,064 7,083,980 7,353,015 7,505,554	6,303,681	6,548,918	6,804,064	7,083,980	7,353,015	7,505,554

STATEMENT OF CASH FLOW

For period ending 30 June 2020

팀
30
Ending
Period
For

Sunshine Coast Council - Total Statement of Cash Flow (iv)	[otal								For Peri	For Period Ending 30 June	30 June
	Revised Budget	Original Budget					Forecast				
	2019 \$'000	2020 \$1000	2021 \$'000	2022 \$'000	2023 \$1000	\$1024	2025 \$'000	2026 \$'000	2027 \$'000	2028 \$'000	2029 \$'000
Cash flows from operating activities Operating Result	11,173	29,813	39,376	43,572	38,712	43,919	33,174	36,659	53,414	59,783	63,081
Adjustments for: Depreciation	75,355	79,076	81,429	84,011	87,151	90,06	93,452	96,740	100,198	103,619	107,232
Interest and dividends received	(58,863)	(58,676)	(58,676)	(58,676)	(58,676)	(58,676)	(58,676)	(58,676)	(58,676)	(58,676)	(58,676)
Finance Costs	9,824	10,025	13,175	16,263	11,457	10,938	9,970	8,910	7,576	6,484	5,163
Change in Working Capital	(7,118)	8,828	6,719	35,593	7,892	4,652	1,161	117	10,381	10,419	5,250
Change in Receivables	1,824	(1,842)	(1,090)	13,725	(1,356)	(1,456)	(1,509)	(1,565)	(1,622)	(1,682)	(1,744)
Change in Inventories Change in Payables	2,260 (11,202)	5,284	3,677 4,132	16,859 5,010	3,870 5,378	6,059	(3,192)	(4,297) 5,978	5,814 6,189	5,693	1,105 5,888
Net cash inflow (outflow) from operating activities	27,717	66,413	79,319	118,008	83,712	87,994	76,114	80,709	109,775	118,433	118,774
Cash flows from investing activities Payments for property, plant and equipment	(342,263)	(308,123)	(238,934)	(188,192)	(158,159)	(148,651)	(148,732)	(152,301)	(161,466)	(159,945)	(128,267)
rroceas from disposal from transfers Capital grants, subsidies, contributions, donations Interest and dividends received	50,143	43,844	37,016	34,016	35,028	34,868	34,789	34,789	34,789	29,020	29,020
Finance Costs	(9,824)	(10,025)	(13,175)	(16,263)	(11,457)	(10,938)	(9,970)	(8,910)	(7,576)	(6,484)	(5,163)
Net cash inflow (outflow) from investing activities	(243,081)	(215,628)	(156,416)	178,237	(75,912)	(66,045)	(65,238)	(67,746)	(75,577)	(78,733)	(45,734)
Cash flows from financing activities Proceeds from borrowings Repayment of borrowing	145,189 (18,846)	178,658 (21,593)	88,493 (26,346)	42,904 (277,036)	22,204	11,870	26,877 (42,461)	36,491 (45,957)	16,691	5,621	6,305
Net cash inflow (outflow) from financing activities	126,343	157,065	62,147	(234,132)	(14,491)	(28,002)	(15,584)	(9,466)	(33,325)	(47,746)	(30,541)
Net increase (decrease) in cash held	(89,020)	7,850	(14,951)	62,113	(6,691)	(6,052)	(4,709)	3,496	872	(8,045)	42,498
Cash at beginning of reporting period	290,203	201,182	209,032	194,081	256,194	249,504	243,451	238,742	242,239	243,111	235,066
Cash at end of reporting period	201,182	209,032	194,081	256,194	249,504	243,451	238,742	242,239	243,111	235,066	277,564

MEASURES OF FINANCIAL SUSTAINABILITY

For period ending 30 June 2020

June	
8	
Ending	
Period	
ě	

Measures of Financial Sustainability (v)

Sunshine Coast Council - Total

	Revised Budget	Original Budget				For	Forward Estimate	ate			
	2019 \$'000	\$2020	2021 \$'000	2022 \$'000	2023 \$'000	2024 \$'000	2025 \$'000	2026 \$'000	2027 \$'000	\$202 \$1000	2029 \$'000
Operating Performance											
Operating Performance Ratio (%)	2.5%	6.2%	%9'L	7.9%	7.2%	7.8%	%6'9	6.2%	8.5%	9.1%	9.3%
Fiscal Flexibility											
Council controlled revenue (%)	78.3%	78.4%	76.4%	74.2%	%0.67	78.7%	82.0%	85.6%	80.4%	%9.08	81.9%
Total debt service cover ratio (times)	2.9 x	3.2 x	2.9 x	3.3 x	2.8 x	2.7 x	2.5 x	2.5 x	2.6 x	2.7 x	2.8 x
Net Financial Liabilities Ratio (%)	68.8%	94.4%	103.8%	44.9%	45.6%	40.5%	39.1%	36.1%	29.0%	25.5%	12.5%
Liquidity											
Cash expense cover ratio (months)	0.7	6.9	6.1	7.5	9.7	7.0	6.7	9.9	6.3	5.8	6.7
Asset Sustainability											
Asset Sustainability Ratio (%)	75.6%	63.5%	%0.69	%6'99	%8'69	%8'99	63.9%	62.9%	62.3%	59.4%	63.3%

Operating Performance Ratio

Calculation: Operating Result (excluding capital items) as a percentage of operating revenue expenses only or are available for capital funding purposes or other purposes. Measures the extent to which operating revenues raised cover operational

Target: between 0% and 10%

Council Controlled Revenue Ratio

Calculation: Net rates, levies and charges & fees and charges / total operating revenue. Indicates the degree of reliance on external funding sources such as operating subsidies, donations and contributions. Council's financial flexibility improves the higher the level of its own source revenue.

Target: Greater than 60%

Indicates the ability to repay loan funds. A low cover indicates constrained financial **Total Debt Service Cover Ratio**

Calculation: (Operating result (excluding capital items) + depreciation and amortisation + gross interest expense) / (gross interest expense + prior year current interest bearing flexibility and limited capacity to manage unforeseen financial shocks.

Target: Greater than 2 times

Net Financial Liabilities Ratio

Measures the extent to which the net financial liabilities of Council can Calculation: (Total liabilities - current assets) / total operating revenue be repaid from operating revenues. (excl. capital items)

Cash Expense Cover Ratio

Target: not greater than 60%

Calculation: (Current year's cash and cash equivalents balance / (total operating expenses - depreciation and amortisation - finance costs charged by QTC indicates the number of months council can continue paying its immediate expenses without additional cash loans. · interest paid on overdraft) * 12

Asset Sustainability Ratio

Target: Greater than 3 months.

Calculation: Capital expenditure on replacement assets (renewals) / depreciation by Council are being replaced as they reach the end of their useful lives. This ratio reflects the extent to which the infrastructure assets managed

CAPITAL WORKS PROGRAM

For period ending 30 June 2020

₹
30
Ending
Period
For

Sunshine Coast Council

Capital Program (in 2019 dollars)									For Per	For Period Ending 30 June	30 June
	Budget	Budget					Forecast				
	2019	2020	2021	2022	2023	2024	2025	2026	2027	2028	2029
	\$.000	\$.000	\$.000	\$.000	\$.000	\$.000	\$.000	\$.000	\$2000	\$,000	\$.000
Sunshine Coast Council Core Capital Program											
Aerodromes	'	450	1,480	200	200	200	200	200	200	200	200
Buidlings & Facilities	18,070	19,103	45,737	28,195	14,093	4,753	5,860	4,191	5,730	8,443	6,221
Coast & Canals	2,284	2,080	3,080	2,245	2,850	2,237	2,450	2,150	2,090	1,290	2,090
Divisional Allocations	7,125	5,081	4,631	4,631	4,631	4,631	4,631	4,631	4,631	4,631	4,631
Environmental Assets	1,196	1,300	1,625	1,800	2,900	1,710	2,800	2,800	2,800	2,800	2,800
Fleet	3,000	2,900	3,000	3,000	3,000	3,000	3,000	3,000	3,000	3,000	3,000
Holiday Parks	1,875	4,302	801	2,415	2,365	202	205	415	3,855	1,105	1,065
Information Communication Technology	8,738	5,968	5,879	5,235	3,575	3,725	3,375	3,975	3,450	3,750	3,642
Parks & Gardens	17,061	15,971	13,916	14,818	13,680	12,592	13,142	12,831	15,540	9,840	12,300
Quarries	486	1,311	555	635	010	210	485	160	160	160	160
Stormwater	9,637	7,014	7,741	7,567	7,970	8,835	8,291	7,236	6,354	6,366	7,220
Strategic Land & commercial Properties	31,770	14,563	19,770	12,550	10,300	7,200	11,450	14,700	4,500	11,000	7,900
Transportation	62,954	69,240	61,991	58,151	66,413	53,640	52,884	51,161	61,637	59,425	52,005
Waste	12,273	20,622	18,213	20,955	11,450	10,740	10,229	5,614	10,568	4,648	1,011
Total Sunshine Coast Council Core Capital Program	176,470	169,904	188,419	162,396	144,036	113,977	119,001	113,063	124,515	116,658	107,244
Corporate Major Projects Capital Program Corporate Major Projects	4,333	14,831	10,334	300	ı	ı	I	1	1	1	1
Total Corporate Major Projects Capital Program	4,333	14,831	10,334	300	·	·	•	•	·	•	•
Region Making Capital Program											
Maroochydore City Centre Sunshine Coast Airport Runway Project Sunshine Coast International Broadband Network	30,413 127,638 20,610	16,579 104,836 12,943	22,876 19,180	22,803	8,622	23,025	14,552	17,168	12,466	15,011	14,054
Total Region Making Capital Program	178,661	134,358	42,056	22,803	8,622	23,025	14,552	17,168	12,466	15,011	14,054
SCC Total Capital Works Program	359,465	319,093	240,809	185,499	152,657	137,002	133,554	130,232	136,981	131,669	121,298

BUSINESS ACTIVITY STATEMENT

For period ending 30 June 2020

Business Activity Statement

	Quarries Business Unit	Waste & Resource Management	Sunshine Coast Holiday Parks	Total Business Activities
	\$'000	\$1000	\$'000	\$1000
Revenue				
Net Rates & Utility Charges	-	69,864	-	69,864
Fees & Charges	25	7,582	16,508	24,116
Operating contributions	-	276	-	276
Other Revenue	-	3,022	-	3,022
Internal Revenues	7,769	1,020	-	8,789
Community Service Obligations	1,387	1,152	-	2,539
Total Revenue	9,182	82,916	16,508	108,606
Operating Expenses				
Employee costs	855	2,864	252	3,971
Materials and Services	6,040	51,002	5,743	62,785
Internal consumption/charges	584	158	536	1,277
Other Expenses	184	3,434	396	4,015
Competitive neutrality costs	32	442	548	1,023
Total Operating Expenses	7,696	57,899	7,476	73,071
Operating Result	1,486	25,017	9,032	35,535
Depreciation Expense	279	4,141	1,057	5,478
Earnings before Interest and Tax	1,206	20,876	7,975	30,057
Interest Expense	114	3,277	235	3,626
Earnings before Tax	1,092	17,599	7,740	26,430
Income Tax Equivalent	327	5,280	2,322	7,929
Net Result After Tax	764	12,319	5,418	18,501

SUNSHINE COAST COUNCIL - CORE

STATEMENT OF INCOME AND EXPENSES

For period ending 30 June 2020

Operating Revenue Gross Rates & Utility Charges Interest from Dates & Ilifities	Revised	Original					Forecast				
Operating Revenue Gross Rates & Utility Charges Inducet from Dates & Hitting	Budget	Budget									
Operating Revenue Gross Rates & Utility Charges Inducet from Dates & Hitting	2019	2020	2021	2022	2023	2024	2025	2026	2027	2028	2029
Operating Revenue Gross Rates & Utility Charges	\$.000	\$2000	\$.000	\$.000	\$.000	\$.000	2,000	\$.000	\$.000	\$.000	2,000
Gross Rates & Utility Charges											
Internet from Dates & Hilities	305,882	335,690	349,387	363,670	379,060	396,521	414,818	433,991	454,084	475,139	497,203
IIIIEIESI IIOIII Vaies a omines	920	029	669	730	762	800	839	880	923	968	1,016
Less Discounts, Pensioner Remissions	(13,414)	(14,871)	(15,525)	(16,208)	(16,922)	(17,751)	(18,621)	(19,533)	(20,490)	(21,494)	(22,547)
Net Rates & Utility Charges	293,138	321,489	334,562	348,192	362,901	379,570	397,036	415,338	434,517	454,613	475,672
Fees & Charges	56,754	57,857	59,506	61,202	63,313	65,498	67,757	70,095	72,513	75,015	77,603
Interest Received from Investments	8,768	8,838	8,838	8,838	8,838	8,838	8,838	8,838	8,838	8,838	8,838
Grants and Subsidies - Recurrent	8,176	12,329	12,329	12,329	12,329	12,329	12,329	12,329	12,329	12,329	12,329
Operating contributions	303	319	319	319	319	319	319	319	319	319	319
Unitywater Participation	50,095	49,838	49,838	49,838	49,838	49,838	49,838	49,838	49,838	49,838	49,838
Other Revenue	13,317	13,127	13,501	13,886	14,365	14,861	15,373	15,904	16,452	17,020	17,607
Internal Revenues	5,711	8,101	8,332	8,569	8,865	9,171	9,487	9,815	10,153	10,503	10,866
Total Operating Revenue	436,263	471,899	487,225	503,173	520,768	540,423	560,978	582,475	604,959	628,475	653,072
Operating Expenses											
Employee costs	140,389	145,196	150,205	155,387	160,748	166,294	172,031	177,966	184,106	190,458	197,029
Materials & Services	170,296	188,885	193,741	199,992	207,455	217,992	226,658	235,180	244,063	253,326	262,988
Finance Costs	9,824	10,025	9,520	10,805	11,140	10,648	9,708	8,675	7,371	6,309	5,020
Company Contributions	1,495	1,527	1,556	1,586	1,625	1,666	1,707	1,750	1,794	1,839	1,885
Depreciation	75,355	77,239	79,440	81,704	84,523	87,439	90,456	93,577	96,805	100,145	103,600
Other Expenses	21,975	21,206	21,810	22,432	23,206	24,006	24,835	25,691	26,578	27,495	28,443
Recurrent Capital Expenses	6,924	2,1/3	2,216	2,216	2,216	2,216	2,216	7,216	2,216	2,216	2,216
Total Operating Expenses	426,258	446,251	458,490	474,123	490,914	510,262	527,612	545,056	562,933	581,787	601,181
Operating Result	10,005	25,648	28,735	29,050	29,855	30,161	33,366	37,419	42,027	46,688	51,891
Non-recurrent Revenue & Expenses											
Capital Revenue											
Capital Grants and Subsidies	10,404	5,385	5,385	5,385	969'29	5,385	5,385	5,385	5,385	5,385	5,385
Capital Contributions	31,599	31,599	31,631	28,631	29,642	29,483	29,403	29,403	29,403	23,634	23,634
Continued Assets	000,000	000,000	000,00	non'nc	45,000	40,123	41,210	40,400	49,012	CIE'DC	32,100
lotal capital Revenue	102,003	90,984	92,016	84,016	132,339	80,993	92,067	63,249	84,460	79,933	81,206
Profit Loss on disposal, revaluation & Impairment Movements in landfill and quarry provisions	(2,654)	(2,654)	(2,704)	(2,756)	(2,824)	(2,895)	(2,967)	(3,042)	(3,118)	(3,196)	(3,275)
Assets transferred to third parties	-	-	-	-	-	-	-	-	-	_	_
NET RESULT	109,202	119,978	118,047	110,311	159,369	108,259	112,465	117,626	123,369	123,426	129,821

MAROOCHYDORE CITY CENTRE PROJECT

STATEMENT OF INCOME AND EXPENSES

For period ending 30 June 2020

June	
8	
Ending	
Period	
Fو	

Maroochydore City Centre Project

Statement of Income and Expense

							For Peric	For Period Ending 30	္ကါ
= 4					Forecast				
	2021 \$'000	2022 \$'000	2023 \$'000	2024 \$'000	2025 \$°000	2026 \$°000	2027 \$'000	2028 \$°000	~ ×
•	•	•	•	•	•	•	•	•	
1				'	'		'	'	
1			'	'	'	'	'	'	
1		'	'	'	'		'	'	
•	'	'	'	'	'	•	'	'	
•	-	'	'	'	'	'	'	'	
88	25,797	45,748	15,897	22,264	2,589	2,040	22,678	25,512	

	Revised Budget	Original Budget					Forecast				
	2019	2020	2021	2022	2023	2024	2025	2026	2027	2028	2029
	\$.000	\$2000	\$.000	2,000	\$.000	\$.000	\$.000	\$.000	2,000	\$2000	\$.000
Operating Revenue											
Net Rates & Utility Charges	_	•	•	•	•	•	•	•	•	•	•
Fees & Charges	_	'	,	1	1	'	,	,	,	'	
interest Received from investments Grants and Subsidies - Recurrent		' '	' '	' '	' '	' '	' '	' '	' '	' '	
Operating contributions	_	'	1	'	1	'	'	'	'	'	'
Office Revenue	10,680	11,889	25,797	45,748	15,897	22,264	2,589	2,040	22,678	25,512	18,910
Total Operating Revenue	10,680	11,889	25,797	45,748	15,897	22,264	2,589	2,040	22,678	25,512	18,910
Operating Expenses											
Employee costs	- 2007			, ,,,,,,,,	- 100	, 64,0	, 5	' 6	, 0	- 120	- 2007
Materials & Services Finance Costs	4,037	2,020	9,203	999,77	4,011	0,192	510	404	0,404	9,544	ccu,c
Company Contributions	'	'	•			'	'	'	'	'	'
Depreciation Other Evenese		1,837	1,989	2,307	2,628	2,617	2,996	3,164	3,393	3,474	3,632
Recurrent Capital Expenses	4,113	2,382	1,516	2,062	751	939	442	450	742	756	441
Total Operating Expenses	8,150	7,039	12,768	27,035	8,256	9,748	4,050	4,098	12,619	13,774	9,108
Operating Result	2,530	4,851	13,029	18,713	7,641	12,516	(1,462)	(2,058)	10,059	11,737	9,801
Non-recurrent Revenue & Expenses											
Non-recurrent Expenses											
Profit/Loss on disposal, revaluation & impairment	_	'	'	'	'	'	'	'	'	'	'
Movements in landfill and quarry provisions Assets transferred to third parties	(11,285)	' '	' '	' '	' '	' '	' '	' '	' '	' '	' '
NET RESULT	(8,755)	4,851	13,029	18,713	7,641	12,516	(1,462)	(2,058)	10,059	11,737	9,801

MAROOCHYDORE CITY CENTRE PROJECT

STATEMENT OF FINANCIAL POSITION

For period ending 30 June 2020

June	
ဗ္ဗ	
Ending	
Period	
Fو	

Maroochydore City Centre Project

Statement of Financial Position	_								For Perio	For Period Ending 30 June	30 June
	Revised Budget	Original Budget					Forecast				
	2019	2020	2021	2022	2023	2024	2025	2026	2027	2028	2029
	\$.000	\$,000	\$,000	\$.000	\$.000	\$,000	\$.000	\$.000	\$.000	\$.000	\$.000
Current Assets	000	i de		9	i de	0.00	00000	000	000		100
Cash & Investments Trade and other receivables	(22,213)	(20,417)	(24,002)	(10,491)	(1,433)	(19,312)	(25,384)	(21,830)	(22,150)	(24,5/2)	(21,341)
Inventories	10,329	10,173	9,331	5,574	4,677	4,621	5,277	6,176	4,847	3,543	3,248
Other Financial Assets Non-current assets classified as held for sale	' '	' '	1 1	1 1	1 1	' '	1 1	' '	' '	' '	' '
Total Current Assets	(11,884)	(10,243)	(15,331)	(4,917)	(2,756)	(14,691)	(20,106)	(15,654)	(17,309)	(21,030)	(24,099)
Non-Current Assets											
Trade and other receivables Property plant & equipment	73.473	79 547	92 268	105 132	104 682	119 835	126 556	135 732	138 958	145 282	151 643
Investment in associates	500	500	500	500	500	200	2009	500	909	500	2009
Long Term Inventories	36,560	36,009	33,028	19,730	16,555	16,356	18,680	21,862	17,155 1 603	12,539	11,496
Total Non-Current Assets	112,137	117,659	127,398	126,965	123,341	138,294	147,340	159,697	158,217	159,924	165,242
TOTAL ASSETS	100,253	107,416	112,068	122,048	120,584	123,604	127,233	144,043	140,908	138,895	141,143
Current Liabilities											
Irade and other payables Short Term Borrowings	7,688	8,377	8,732	9,105	9,497	906'6	11,132	13,195	13,750	12,553	13,318
Provisions Total Current Liabilities	7,688	8,377	8,732	9,105	9,497	9,908	11,132	13,195	13,750	12,553	13,318
Non-Current Liabilities	24,000	7,000	447 000	400 775	00 020	000	00 00	2	S	00 420	24.75
Long Term Borrowings Long Term Provisions	124,989	126,612	- 117,880	- 108,775	93,278	69,369	93,237	110,042	36,232	63,739	12,421
Total Non-Current Liabilities	124,989	126,612	117,880	108,775	99,278	89,369	93,237	110,042	96,292	83,739	75,421
TOTAL LIABILITIES	132,677	134,989	126,612	117,880	108,775	99,278	104,369	123,237	110,042	96,292	88,739
NET COMMUNITY ASSETS	(32,424)	(27,573)	(14,544)	4,168	11,810	24,326	22,864	20,806	30,865	42,603	52,404
Community Equity Asset revaluation surplus Retained Earnings	500 (32,924)	500 (28,073)	500 (15,044)	3,668	500 11,310	500 23,826	500 22,364	500 20,306	500 30,365	500 42,103	500 51,904
TOTAL COMMUNITY EQUITY	(32,424)	(27,573)	(27,573) (14,544)	4,168	11,810	24,326	22,864	20,806	30,865	42,603	52,404

MAROOCHYDORE CITY CENTRE PROJECT

STATEMENT OF CASH FLOW

For period ending 30 June 2020

Ìαμ	
30	
Inding	
8	

Maroochydore City Centre Project

Statement of Cash Flow									For Perio	For Period Ending 30 June	30 June
	Revised Budget	Original Budget					Forecast				
	2019	2020	2021	2022	2023	2024	2025	2026	2027	2028	2029
	\$,000	\$,000	\$,000	\$,000	\$.000	\$.000	\$.000	\$.000	\$.000	\$2000	\$,000
Cash flows from operating activities											
Operating Result	2,530	4,851	13,029	18,713	7,641	12,516	(1,462)	(2,058)	10,059	11,737	9,801
Adjustments for:		4 007	7	7007	ć	7.7.7	0000	2	,		,,,,
Depreciation	'	1,83/	1,989	7,307	7,628	7,617	2,930	3,164	3,393	3,4/4	3,632
interest and dividends received Landfill Quarry Provision Einange Coete								' '			
Change in Working Capital	(2,460)	707	3,823	17,055	4,071	256	(2,981)	(4,080)	96,036	5,920	1,339
Change in Inventories Change in Payables	(2,460)	707	3,823	17,055	4,071	256	(2,981)	(4,080)	6,036	5,920	1,339
Net cash inflow (outflow) from operating activities	0/	7,395	18,841	38,074	14,341	15,389	(1,447)	(2,974)	19,488	21,131	14,772
Cash flows from investing activities Payments for property, plant and equipment	(22,132)	(7,911)	(14,709)	(15,171)	(2,178)	(17,770)	(9,717)	(12,340)	(6,619)	(9,797)	(6,993)
Proceeds from disposal non current assets Capital grants, subsidies, contributions, donations	' '	1 1	' '	' '	' '	1 1	' '	' '	' '	' '	' '
interest and dividends received Finance Costs	' '	' '	' '	' '	' '	' '	' '	' '	' '	' '	' '
Net cash inflow (outflow) from investing activities (22,132)	(22,132)	(7,911)	(7,911) (14,709)	(15,171)	(2,178)	(2,178) (17,770)	(9,717)	(12,340)	(6,619)	(9,797)	(8,993)
Cash flows from financing activities Proceeds from borrowings Repayment of borrowing	26,686 (6,440)	10,000 (7,688)	(8,377)	(8,732)	(9,105)	-(9,497)	15,000 (9,908)	30,000 (11,132)	(13,195)	(13,750)	5,000
Net cash inflow (outflow) from financing activities	20,246	2,312	(8,377)	(8,732)	(9,105)	(9,497)	5,092	18,868	(13,195)	(13,750)	(7,553)
Net increase (decrease) in cash held	(1,817)	1,796	(4,245)	14,171	3,057	(11,878)	(6,072)	3,554	(326)	(2,416)	(2,774)
Cash at beginning of reporting period	(20,396)	(22,213)	(20,417)	(24,662)	(10,491)	(7,433)	(19,312)	(25,384)	(21,830)	(22,156)	(24,572)
Cash at end of reporting period	(22,213)	(20,417)	(20,417) (24,662)	(10,491)	(7,433)	(19,312)	(25,384)	(21,830)	(22,156)	(24,572)	(27,347)

SUNSHINE COAST AIRPORT RUNWAY

STATEMENT OF INCOME AND EXPENSES

For period ending 30 June 2020

Sunshine Coast Airport Runway

Statement of Income and Expense	cbense								For Peri	For Period Ending 30 June	30 June
	Revised	Original									
	Budget	Budget									
	2019	2020	2021	2022	2023	2024	2025	2026	2027	2028	2029
	\$.000	\$,000	\$:000	\$.000	\$.000	\$:000	000.\$	\$.000	\$.000	000.\$	\$,000
Fotal Operating Revenue	•	•	•	•	•	•			•	•	•
Operating Expenses											
Employee costs Materials & Services	' '	' '	' '	' '	' '	' '	' '	' '	' '	' '	' '
Finance Costs			3,312	5,115							
Company Contributions	'			'	•	•	'			'	'
Depreciation							'			'	
Ourer Expenses Recurrent Capital Expenses	'	' '	' '	' '	' '	' '	' '	' '	' '	' '	' '
Fotal Operating Expenses			3,312	5,115							
Operating Result	•	Ċ	(3,312)	(5,115)	•	•	•	•	•	•	ľ
Non-recurrent Revenue & Expenses											
Capital Revenue											
Capital Grants and Subsidies					(52,311)						
Capital Contributions Contributed Assets	' '	' '	' '	' '	' '	' '	' '	' '	' '	' '	' '
Total Capital Revenue		•	•	•	(52,311)	•	•	•	•	•	•
Non-recurrent Expenses											
Profit/Loss on disposal, revaluation & impairment Assets transferred to third parties	' '	' '	' '	(29,047)	' '	' '	' '	' '	' '	' '	' '
NET RESULT	·	Ċ	(3,312)	(34,162)	(34,162) (52,311)	Ī	ľ	·	·	Ť	ľ

SUNSHINE COAST AIRPORT RUNWAY

STATEMENT OF FINANCIAL POSITION

For period ending 30 June 2020

June	
8	
d Ending	
Period	
For	

Sunshine Coast Airport Runway

Statement of Financial Position

	Revised	Original									
	Budget	Budget									
	2019	2020	2021	2022	2023	2024	2025	2026	2027	2028	5029
	\$.000	\$:000	\$.000	\$.000	\$.000	\$.000	\$.000	\$.000	\$.000	\$.000	\$.000
Current Assets											
Cash & Investments	(24,388)	(2,647)	(2,792)	52,311	'	'	'	'	'	'	'
Trade and other receivables			1	'	'	'	'	'	'	'	'
Inventories		'	1	'	1	'	'	1	1		'
Other Financial Assets Non-current assets algorited as held for solo	'		'	'	'	'	'	'	'	'	'
NOT-Culterit assets classified as field for sale						1		1	1		
Fotal Current Assets	(24,388)	(2,647)	(2,792)	52,311	•	•	•	•	•	•	•
Non-Current Assets											
Long Term Trade and other receivables	15,000	15,000	15,000								
Property, plant & equipment	195,030	299,867	319,047		•	'		'	'		•
Investment in associates		'			'	'		'	'		'
Long Term Inventories		'	'	'		'	'				
Intangible assets	•	•	'	•	•	•	'	1	1	'	1
Fotal Non-Current Assets	210,030	314,867	334,047	•	•	•	•	•	•	•	•
FOTAL ASSETS	185,643	312,220	331,255	52,311	·	Ť	•	Ť	٠	•	•
Current Liabilities											
Trade and other payables	193	193	193	193	193	193	193	193	193	193	193
Short Term Borrowings	'				•	1	•	'		•	•
Fotal Current Liabilities	193	193	193	193	193	193	193	193	193	193	193
Non-Current Liabilities											
Long Term Borrowings	95,858	222,435	244,782	'	'	1	'	'	'	'	'
Long Term Provisions		'	П	1		'		'			
Fotal Non-Current Liabilities	95,858	222,435	244,782	•	•	•	•	•	•	•	•
rotal Liabilities	96,051	222,628	244,975	193	193	193	193	193	193	193	193
NET COMMUNITY ASSETS	89,592	89,592	86,280	52,118	(193)	(193)	(193)	(193)	(193)	(193)	(193)
Community Equity											
Asset revaluation surplus				'	'		'		'	'	'
Retained Earnings	89,592	89,592	86,280	52,118	(193)	(193)	(193)	(193)	(193)	(193)	(193)
FOTAL COMMUNITY EQUITY	89,592	89,592	86,280	52,118	(193)	(193)	(193)	(193)	(193)	(193)	(193)

SUNSHINE COAST AIRPORT RUNWAY

STATEMENT OF CASH FLOW

For period ending 30 June 2020

Sunshine Coast Airport Runway

Statement of Cash Flow									For Perio	For Period Ending 30 June	30 June
	Revised	Original									
	nager	nager									
	2019	2020	2021	2022	2023	2024	2025	2026	2027	2028	5029
	\$.000	\$.000	\$.000	\$.000	\$.000	\$.000	\$.000	\$.000	\$.000	\$.000	\$.000
Cash flows from operating activities											
Operating Result	'	'	(3,312)	(5,115)	'	'	'	•	'	'	'
Adjustments for:											
Depreciation	'	'	'	'		'	'			'	'
Interest and dividends received		'					'	'			
Landfill Quarry Provision	'	'	'	'	'	'	'	'	'	'	
Finance Costs			3,312		'				'	'	
Change in Working Capital	'	'	'	15,000	'	'	'	'		'	
Net cash inflow (outflow) from operating activi	•	Ì	•	15,000	·	•	•	·	·	·	
Cash flows from investing activities											
Payments for property, plant and equipment	(127,638)	(127,638) (104,836)	(19,180)	'	'				'	'	
Proceeds from disposal non current assets		'		290,000	'	'	'	'			
Capital grants, subsidies, contributions, donations	'	'	'	'	(52,311)	'	'	'	'	1	
Interest and dividends received Finance Costs	' '	' '	(3.312)	(5.115)	' '	' '	' '	' '	' '	' '	
Not cash inflow (outflow) from invosting activit (127 638) (104 836)	(427 638)	(404 836)	(22 492)	· ·	(59 344)						
	1		1					'			
Cash flows from financing activities	000		20								
Proceeds from borrowings Renayment of borrowing	95,000 (45)	(98)	(100)	(244 782)	' '	' '	' '	' '	' '	' '	' '
S	(20)		(20.1)	1							
Net cash inflow (outflow) from financing activi	94,905	126,577	22,347	22,347 (244,782)	·	•	•	·	·	·	•
Net increase (decrease) in cash held	(32,734)	21,741	(145)	55,103	(52,311)	·		·	·	·	·
Cash at beginning of reporting period	8,346	(24,388)	(2,647)	(2,792)	52,311	'			'	'	'
Cash at end of reporting period	(24,388)	(2,647)	(2,792)	52,311	·	·	·	·	·	·	·

SUNSHINE COAST INTERNATIONAL BROADBAND NETWORK

STATEMENT OF INCOME AND EXPENSES

For period ending 30 June 2020

Sunshine Coast International Broadband Network

Statement of income and Expense	nse								For Period Ending 30 June	od Ending	30 June
	Revised	Original					Forecast				
	Buaget	Buager									
	2019	2020	2021	2022	2023	2024	2025	2026	2027	2028	2029
	\$.000	\$.000	\$.000	\$.000	\$.000	\$.000	\$.000	\$.000	\$.000	\$.000	\$.000
Operating Revenue											
Fees & Charges											·
Interest Received from Investments				'		'					
Grants and Subsidies - Recurrent								•			
Operating contributions	'	•	•	•	•	•	•	•	•		
Unitywater Participation	'	'	'	1	' !	' !	' !			'	
Other Revenue Internal Revenues	' '	' '	2,767	2,767	3,070	3,109	3,148	3,188	3,230	3,272	3,316
Total Operating Revenue		•	2,767	2,767	3,070	3,109	3,148	3,188	3,230	3,272	3,316
Operating Expenses											
Employee costs	'					,				,	
Materials & Services			1.500	1.500	1.538	1.576	1.615	1.656	1.697	1.740	1.783
Finance Costs	'		343	343	317	290	263	235	205	175	144
Company Contributions	'			•	'	'	'	'	'	•	
Depreciation											
Other Expenses	'										
Recurrent Capital Expenses	1,210	982	1	•	•	•	•	•	•	•	
Total Operating Expenses	1,210	685	1,843	1,843	1,854	1,866	1,878	1,890	1,902	1,915	1,927
Operating Result	(1,210)	(685)	925	926	1,216	1,242	1,270	1,298	1,327	1,358	1,389
Non-recurrent Revenue & Expenses											
Capital Revenue											
Capital Grants and Subsidies	8,140	6,860									
Capital Contributions	'	'	'	'	'	'	'		'	'	
Contributed Assets	'				1					1	
Total Capital Revenue	8,140	6,860	•		•		•	•	•	•	
NET RESULT	6,930	6,175	926	926	1,216	1.242	1,270	1,298	1.327	1.358	1,389

SUNSHINE COAST INTERNATIONAL BROADBAND NETWORK

STATEMENT OF FINANCIAL POSITION

For period ending 30 June 2020

2
٩
÷
č
Δ
ā
0
nan
č

Sunshine Coast International Broadband Network

For Period Ending 30 June

2
0
Ξ
ij
SO
ň
_
ø
-
2
-
Financi
=
ū
ŏ
0
+
Ξ
atement
E
O
Ħ

	Revised Budget	Original Budget					Forecast				
	2019	2020	2021	2022	2023	2024	2025	2026	2027	2028	2029
	\$.000	\$.000	\$.000	\$.000	\$.000	\$.000	\$.000	\$.000	\$.000	\$.000	\$.000
Current Assets											
Cash & Investments	3,480	(1)	333	468	898	1,268	1,668	2,068	2,468	2,868	3,268
Trade and other receivables	'	'	•		•	•		•		1	'
Inventories Other Einancial Accete	'	'	'	'	'	'	'	'	'	'	'
Non-current assets classified as held for sale	'			'	'		'		'	'	'
Total Current Assets	3,480	(1)	333	468	868	1,268	1,668	2,068	2,468	2,868	3,268
Non-Current Assets											
Trade and other receivables											•
Property, plant & equipment	19,400	31,658	31,658	31,658	31,658	31,658	31,658	31,658	31,658	31,658	31,658
Investment in associates	'		•		•						1
Long Term inventories Intangible assets	' '	' '		' '		' '	' '	' '	' '	' '	' '
Total Non-Current Assets	19,400	31,658	31,658	31,658	31,658	31,658	31,658	31,658	31,658	31,658	31,658
TOTAL ASSETS	22,880	31,657	31,991	32,126	32,526	32,926	33,326	33,726	34,126	34,526	34,926
Current Liabilities											
Trade and other payables											1
Short Term Borrowings	290	290	790	816	842	870	868	927	928	686	686
Total Current Liabilities	590	590	790	816	842	870	898	927	958	989	989
Non-Current Liabilities											
Long Term Borrowings	7,910	10,512	9,722	8,906	8,064	7,194	6,296	5,368	4,410	3,422	2,433
Long Terrii Provisions Total Non-Current Liabilities	7,910	10,512	9,722	8,906	8,064	7,194	6,296	5,368	4,410	3,422	2,433
TOTAL LIABILITIES	8.500	11.102	10.512	9.722	8.906	8.064	7.194	6.296	5.368	4.410	3.422
NET COMMUNITY ASSETS	14,380	20,555	21,480	22,404	23,620	24,862	26,132	27,430	28,758	30,115	31,504
Community Equity											
Asset revaluation surplus Retained Earnings	14,380	20,555	21,480	22,404	23,620	24,862	26,132	27,430	28,758	30,115	31,504
TOTAL COMMUNITY EQUITY	14.380	20.555	21.480	22.404	23.620	24.862	26.132	27.430	28.758	30.115	31.504

SUNSHINE COAST INTERNATIONAL BROADBAND NETWORK

2,468 2,868

2,068 2,468

1,668 2,068

1,268 1,668

468 868

333 468

3,480

7,450 3,480

Cash at beginning of reporting period Cash at end of reporting period

333

1,268 898

STATEMENT OF CASH FLOW

For period ending 30 June 2020

Sunshine Coast International Broadband Network

Statement of Cash Flow									For Perio	For Period Ending 30 June	30 June
	Revised	Original									
	Budget	Budget					Lorecast				
	2019	2020	2021	2022	2023	2024	2025	2026	2027	2028	2029
	\$.000	\$.000	\$.000	\$.000	\$.000	\$.000	\$.000	\$.000	\$.000	\$.000	\$.000
Cash flows from operating activities											
Operating Result	(1,210)	(982)	925	925	1,216	1,242	1,270	1,298	1,327	1,358	1,389
Adjustments for: Depreciation	'	'	'	'	'	'	'	'	'		
Interest and dividends received											·
Landfill Quarry Provision											İ
Finance Costs			343	343	317	290	263	235	205	175	144
Change in Working Capital	'		'	'				1		'	•
Net cash inflow (outflow) from operating activities	(1,210)	(685)	1,267	1,267	1,533	1,533	1,533	1,533	1,533	1,533	1,533
Cash flows from investing activities											
Payments for property, plant and equipment	(19,400)	(12,258)	1	'	'	'	'	1	'	1	
Proceeds from disposal from current assets Capital grants, subsidies, contributions, donations	8.140	6,860		' '	' '	' '	' '	' '	' '		
Interest and dividends received	. '										•
Finance Costs	'	'	(343)	(343)	(317)	(290)	(263)	(235)	(205)	(175)	(144)
Net cash inflow (outflow) from investing activities	(11,260)	(5,398)	(343)	(343)	(317)	(290)	(263)	(235)	(202)	(175)	(144)
Cash flows from financing activities											
Proceeds from borrowings	8,500	2,602	'	'		•					
Repayment of borrowing	'	•	(290)	(200)	(816)	(842)	(870)	(868)	(927)	(928)	(686)
Net cash inflow (outflow) from financing activities	8,500	2,602	(290)	(790)	(816)	(842)	(870)	(868)	(927)	(928)	(686)
Net increase (decrease) in cash held	(3,970)	(3,481)	334	135	400	400	400	400	400	400	400

2019/20 CAPITAL WORKS PROGRAM BY SUB-PROGRAM

Core Capital Program by Sub-Program	rogram							For Period Ending 30 June	Ending	30 June
	Original Budget					Forecast				
	2020	2021	2022	2023	2024	2025	2026	2027	2028	2029
Aerodromes Caloundra Aerodrome Airside	410	1,280	200	200	200	200	200	200	200	200
Caloundra Aerodrome Landside	40	200	1	'	1	'	'	1		
Aerodromes Total	450	1,480	200	200	200	200	200	200	200	200
Buildings and Facilities										
Cemeteries	198	173	168	113	170	190	180	180	180	180
Community Facilities	4,516	4,126	4,099	2,100	2,428	2,270	1,791	3,180	1,401	2,300
Corporate Buildings	12,331	40,518	20,599	10,520	1,040	1,485	1,040	1,040	1,962	1,321
I.A Community Facilities	982	400	2,400	200	245	908	900	650	3,800	1,600
Public Amenities	1,073	520	930	860	870	1,010	989	089	1,100	820
Buildings and Facilities Total	19,103	45,737	28,195	14,093	4,753	5,860	4,191	5,730	8,443	6,221
Coast and Canals										
Beach Accesses and Dunal Areas Development	80	150	230	150	150	150	150	200	150	205
Coast, Canals and Waterways	2,000	2,930	2,015	2,700	2,087	2,300	2,000	1,890	1,140	1,885
Coast and Canals Total	2,080	3,080	2,245	2,850	2,237	2,450	2,150	2,090	1,290	2,090
Divisional Allocations										
Emergent Capital Works	4,631	4,631	4,631	4,631	4,631	4,631	4,631	4,631	4,631	4,631
Minor Operational Works	450	1	'		'	'	'	'	'	
Divisional Allocations Total	5,081	4,631	4,631	4,631	4,631	4,631	4,631	4,631	4,631	4,631
Environmental Assets										
Environmental Reserve Infrastructure	173	215	99	80	06	903	260	130	410	335
Environmental Tracks Trails and Infrastructure	1,002	1,235	1,360	1,495	1,320	196	1,640	1,770	1,090	1,165
Environmental Visitor Education Facilities	125	175	385	1,325	300	930	900	900	1,300	1,300
Environmental Assets Total	1,300	1,625	1,800	2,900	1,710	2,800	2,800	2,800	2,800	2,800
Fleet										
Plant Replacement	2,900	3,000	3,000	3,000	3,000		3,000			3,000
Fleet Total	2,900	3,000	3,000	3,000	3,000	3,000	3,000	3,000	3,000	3,000

Continued 2019/20 CAPITAL WORKS PROGRAM BY SUB-PROGRAM

For period ending 30 June 2020

	Original Budget				ľ	Forecast				
	2020	2021	2022	2023	2024	2025	2026	2027	2028	2029
	\$.000	\$.000	\$.000	\$.000	\$.000	\$.000	\$.000	\$,000	\$.000	\$,000
Holiday Parks										
Holiday Parks	4,302	801	2,415	2,365	505	205	415	3,855	1,105	1,065
Holiday Parks Total	4,302	801	2,415	2,365	505	205	415	3,855	1,105	1,065
Information Technology										
Corporate Solutions	191	2,304	1,950	1,820	1,400	1,400	1,400	1,400	1,500	1,400
ICTS Cloud Transition	3,140	1,630	2,310	1,130	650	1,350	2,050	1,350	2,000	1,642
Line of Business Solutions	1,280	1,925	975	625	275	625	525	700	250	009
Whole of Council Commodity Investments	780	20	•	'	1,400	•	•	'	'	1
Information Technology Total	5,968	5,879	5,235	3,575	3,725	3,375	3,975	3,450	3,750	3,642
Parks and Gardens										
Recreation Park and Landscape Amenity	9,021	6,531	7,733	5,705	8,442	6,992	6,191	7,790	5,990	6,800
Sport and Recreational Facilities	6,950	7,385	7,085	7,975	4,150	6,150	6,640	7,750	3,850	5,500
Parks and Gardens Total	15,971	13,916	14,818	13,680	12,592	13,142	12,831	15,540	9,840	12,300
Quarries										
Quarries	1,311	999	635	610	210	485	160	160	160	160
Quarries Total	1,311	555	635	610	210	485	160	160	160	160
Stormwater										
Stormwater Management	3,955	4,176	4,115	4,370	5,160	5,030	3,660	3,000	3,000	4,000
Stormwater Quality Management	3,059	3,565	3,452	3,600	3,675	3,261	3,576	3,354	3,366	3,220
Stormwater Total	7,014	7,741	7,567	7,970	8,835	8,291	7,236	6,354	6,366	7,220
Strategic Land and Commercial Properties										
Commercial Property	523	1	'	'		1	1		1	•
Social Land	7,225	8,850	6,600	6,300	6,700	5,800	4,700	2,000	7,500	6,400
Strategic Land Economic Development and Innovation	1	1				1	1		1,000	1
Transport Corridors	6,815	10,920	5,950	4,000	200	5,650	10,000	2,500	2,500	1,500
Strategic Land and Commercial Properties Total	14,563	19,770	12,550	10,300	7,200	11,450	14,700	4,500	11,000	7,900
Transportation										
Bridges	2,793	2,850	2,900	2,900	2,900	3,000	2,900	2,900	2,650	2,900
Carparks	992	1,432	1,032	1,032	1,032	1,032	1,032	1,032	1,032	1,032
Gravel Road Network	3,280	3,500	3,465	3,500	3,500	3,500	3,500	3,500	3,500	3,500
Major Transportation Infrastructure	27.157	17,950	15,980	20.760	9.730	7.325	5.780	13,480	13,580	8,680

Continued 2019/20 CAPITAL WORKS PROGRAM BY SUB-PROGRAM

For period ending 30 June 2020

	Original Budget				ľ	Forecast				
	2020	2021	2022	2023	2024	2025	2026	2027	2028	2029
	\$.000	\$.000	\$,000	\$.000	\$.000	\$.000	\$.000	\$.000	\$.000	\$.000
Pedestrian and Cyclist Enabling Facilities	969	1,310	910	920	920	1,010	910	910	1,250	1,020
Public Transport Infrastructure	1,260	260	999	290	80	8	80	80	'	90
Reseals and Rehabilitation	19,825	21,000	22,000	23,000	24,000	25,000	26,000	27,000	27,000	27,000
Road Safety	240	350	200	200	920	920	920	920	920	920
Sealed Road Network	2,006	2,771	3,100	3,300	1,147	1,355	1,500	2,500	2,500	2,150
Strategic Pathway and On Road Cycle Networks	2,729	2,946	2,042	2,569	2,401	3,402	2,279	3,055	1,633	2,048
Street Lighting	72	72	72	72	80	80	80	80	80	80
Streetscapes Local Centres	3,056	1,980	1,480	1,030	1,530	1,105	1,555	1,080	1,030	1,245
Streetscapes Major Centres	3,400	3,550	2,300	4,420	4,020	3,695	3,245	3,720	2,870	3,000
Transport Management	150	200	250	250	250	250	250	250	250	250
Transport Renewals	1,585	1,520	1,560	1,600	1,500	1,500	1,500	1,500	1,500	1,500
Transportation Total	69,240	61,991	58,151	66,413	53,640	52,884	51,161	61,637	59,425	52,005
Waste										
Waste Avoidance and Minimisation	3,206	12,170	12,170	6,070	5,670	5,170	170	170	170	170
Waste Collection	7,057	841	1,441	841	841	841	841	841	841	841
Waste Disposal	10,359	5,202	7,344	4,539	4,229	4,218	4,603	9,557	3,637	•
Waste Total	20,622	18,213	20,955	11,450	10,740	10,229	5,614	10,568	4,648	1,011
Total Sunshine Coast Council Core Capital Program	169,904	188,419	162,396	144,036	113,977	119,001	113,063	124,515	124,515 116,658	107,244

REVENUE STATEMENT

1.	INTR	ODUCT	ION	. 45
2.	ADM	INISTR A	ATIONNOIT	. 46
	2.1	Issue d	of Rates Notices	. 46
	2.2	Adjusti	ment of Rates and Charges	. 46
	2.3		e Payment Discount	
		2.3.1	Method of Calculation	. 46
		2.3.2	Payments Made Before the Due Date	. 47
		2.3.3	Allowance of Early Payment Discount for Late Payments	. 47
	2.4	Pensic	oner Concession	
		2.4.1	Eligibility Criteria	
		2.4.2	Method of Calculation – Per Property	
		2.4.3	Pensioner Rate Concession and/or Queensland Government Pensioner	
			Rate Subsidy Adjustment for previous rating periods	. 51
	2.5	Outsta	nding Rates and Charges	. 51
		2.5.1	Interest Charges	
		2.5.2	Arrangements to Pay	. 51
		2.5.3	Overdue Rates and Charges	
		2.5.4	Rates & Charges Debt Concession	
		2.5.5	Sale of Land for Arrears of Rates & Charges	
	2.6	Defern	nent of Differential General Rates	
		2.6.1	Deferment for Eligible Pensioners	. 53
		2.6.2	Deferment for Businesses or Enterprises	
		2.6.3	Additional Charges	. 53
		2.6.4	Application to Defer	. 53
	2.7	Differe	ntial General Rate Exemptions and Concessions	. 53
	2.8	Fees a	and Charges	. 55
	2.9		ions	
3.	DIFF		AL GENERAL RATES	
	3.1	Basis of	of Rates	. 63
		3.1.1	Outline	
		3.1.2	Differential General Rates	. 63
	3.2	Rates	to Apply	
		3.2.1	Explanation	. 63
		3.2.2	Differential General Rates	
		3.2.3	Minimum Differential General Rates	. 65
		3.2.4	Objecting to a Differential General Rate Category	
		3.2.5	Principal Place of Residence Exceptions	
	3.3	Discou	ints and Concessions	. 66
	3.4		S	
4.	SPEC		TES AND CHARGES	
	4.1	Montvi	lle Beautification Levy	
		4.1.1	Basis of Rate	
		4.1.2	Rate to Apply	
		4.1.3	Basis of Charge Calculation	
		4.1.4	Discounts and Concessions	
		4.1.5	Notices	
	4.2		Vaters Maintenance Charge	
		4.2.1	Basis of Charge	
		4.2.2	Charge to Apply	
		4.2.3	Basis of Charge Calculation	. 89

		4.2.4	Discounts and Concessions	
		4.2.5	Notices	89
	4.3	Rural F	ire Charge	89
		4.3.1	Basis of Charge	89
		4.3.2	Charge to Apply	89
		4.3.3	Exclusions	89
		4.3.4	Basis of Charge Calculation	89
		4.3.5	Discounts and Concessions	90
		4.3.6	Notices	
	4.4	Brightw	vater Estate Landscaping Charge	90
		4.4.1	Basis of Charge	90
		4.4.2	Charge to Apply	
		4.4.3	Basis of Charge Calculation	
		4.4.4	Discounts and Concessions	
		4.4.5	Notices	
	4.5	Sunshi	ne Cove Maintenance Charge	
		4.5.1	Basis of Charge	
		4.5.2	Charge to Apply	
		4.5.3	Basis of Charge Calculation	
		4.5.4	Discounts and Concessions	
		4.5.5	Notices	
	4.6	Mooloo	olah Island Maintenance Charge	92
		4.6.1	Basis of Charge	
		4.6.2	Charge to Apply	
		4.6.3	Basis of Charge Calculation	
		4.6.4	Discounts and Concessions	
		4.6.5	Notices	
5.	UTILI	TY CHA	RGES	
	5.1	Waste	Management Charge	93
		5.1.1	Basis of utility charge	
		5.1.2	Charge to apply	
		5.1.3	Inclusions	94
		5.1.4	Exclusions	98
		5.1.5	Cancellations or change of service	
		5.1.6	Waste Management Facility Charge for domestic premises	99
		5.1.7	Waste Management Facility Charge for commercial premises	
		5.1.8	Minimum charges	99
		5.1.9	Calculation of waste management utility charge for domestic premises	99
		5.1.10	Calculation of waste management utility charge for commercial premise	
		5.1.11	Additional charges	102
		5.1.12	Discounts and concessions	102
		5.1.13	Notices	102
	5.2	Marood	chydore City Centre Priority Development Area - Waste Management	
			ge	102
		5.2.1	Basis of charge	102
		5.2.2	Charge to apply (general)	102
		5.2.3	Charge to apply (specific)	
		5.2.4	Development types	
		5.2.5	Exclusions	
		5.2.6	Cancellation of service	
		5.2.7	Calculation of Maroochy City Centre Priority Development Area waste	
			management utility charge for domestic premises	104

		5.2.8	Calculation of Maroochy City Centre Priority Development Area waste	
			management utility charge for commercial premises	
		5.2.9	Minimum charges	
		5.2.10		
		5.2.11		104
		5.2.12		
			Charge - Map	
	5.3		g Tank Charge	
		5.3.1	Basis of Charge	
		5.3.2	Charge to Apply	
		5.3.3	Service Frequencies	
		5.3.4	Calculation of Charge	
		5.3.5	Additional Charges	
		5.3.6	Discounts and Concessions	
	<i>-</i> 1	5.3.7	Notices	
c	5.4		ONS	
6.			CHARGES	
	6.1		nment Levy	
		6.1.1	Basis of Charge	
		6.1.2 6.1.3	Charge to Apply	
		6.1.4	Exclusions	
		6.1.5	Basis of Charge Calculation Discounts and Concessions	
		6.1.6	Notices	
	6.2		ort Levy	
	0.2	6.2.1	Basis of Charge	
		6.2.2	Charge to Apply	
		6.2.3	Basis of Charge Calculation	
		6.2.4	Discounts and Concessions	
		6.2.5	Notices	
	6.3		je Levy	
	0.0	6.3.1	Basis of Charge	
		6.3.2	Charge to Apply	
		6.3.3	Basis of Charge Calculation	
		6.3.4	Discounts and Concessions	
		6.3.5	Notices	
		X LISTII		
			erall Plan, Montville Beautification Levy	
			erall Plan, Twin Waters Maintenance Charge	
			erall Plan, Rural Fire Charge	
APP	ENDI	X 4 - Ov	erall Plan, Brightwater Estate Landscaping Charge	118
APP	ENDI	X 5 - Ov	erall Plan, Sunshine Cove Maintenance Charge	120
APP	ENDI	X 6 - Ov	erall Plan, Mooloolah Island Maintenance Charge	122
APP	ENDI	X 7 - 20	19/20 Land Use Codes	123
APP	ENDI		velopment Types – Maroochydore City Centre Priority Development Ard	

1. INTRODUCTION

The Revenue Statement provides an explanation of the revenue raising measures. Section 169(2) of the *Local Government Regulation 2012* requires council to prepare and adopt a Revenue Statement each financial year as part of the local government's budget. Section 172 of the *Local Government Regulation 2012* specifies the content to be included in the Revenue Statement.

Pursuant to sections 169(2) and 172 of the *Local Government Regulation 2012*, council hereby resolves at the Special Meeting on 20 June 2019 to adopt the following Revenue Statement, which provides details of the following:

- Differential General Rate including the rating categories for rateable land in the local government area and a description of each rating category
- Separate Charges (a charge made and levied equally on all rateable land)
 - Environment Levy
 - Transport Levy
 - Heritage Levy
- Special Rates (a rate made and levied on the rateable value of some, but not all, rateable land in the region)
 - Montville Beautification Levy
- Special Charges (a charge made and levied on some, but not all, rateable land in the region).
 - Twin Waters Maintenance Charge
 - Rural Fire Charge
 - Brightwater Estate Landscaping Charge
 - Sunshine Cove Maintenance Charge
 - Mooloolah Island Maintenance Charge
- Utility Charges
- Administration which includes Pensioner Concessions, On-time Payment Discount, Arrangements to Pay, Differential General Rate Deferments, Differential General Rate Concessions, Differential General Rate Exemptions, Interest and Sale of Land
- The criteria used to decide the amount of cost-recovery fees
- The criteria used to decide the amount of the charges for a commercial business activity's goods and services.

2. ADMINISTRATION

2.1 Issue of Rates Notices

Separate rate notices will be issued in the first six months of the financial year (July to December), and in the second half of the financial year (January to June), for the billing periods 1 July 2019 to the 31 December 2019, and 1 January 2020 to the 30 June 2020 respectively. Each rate notice includes one half of the annual rates and charges levied for the financial year. Land valuation fees issued by the Department of Natural Resources, Mines and Energy will be passed on to land owners via the rate notice.

In accordance with section 118 of the *Local Government Regulation 2012*, and section 115 of the *Fire and Emergency Services Act 1990* all rates and charges and the State Government's Emergency Management Levy are to be paid by the due date shown on the rate notice.

The council is required to collect the Emergency Management Levy in accordance with the *Fire and Emergency Services Act 1990* and this levy is included on the rate notice. The council billing frequency and method noted above will be applied to the Emergency Management Levy. All funds raised from this levy are forwarded to the Queensland Fire and Emergency Services. For the financial year 2019/20, the rates are those as prescribed by the *Fire and Rescue Service Regulation 2011*, which is subject to alteration from time to time and are therefore outside the Sunshine Coast Regional Council's discretion. An early payment discount as shown in section 2.3 and council pensioner concessions as shown in section 2.4 will not be applied to the Emergency Management Levy.

2.2 Adjustment of Rates and Charges

Supplementary rates notices for variations in rates and charges will be issued as required during the financial year. It is the owner's responsibility to check that all rates and charges are correct at the time of the issue of the rate notice. Adjustment to rates and charges up to a maximum of twelve months prior to the current rating period, will only be done in exceptional circumstances.

Adjustment for rates and charges levied in the prior twelve months will **not** be made where; a property has been categorised in Differential General Rate Categories 16,16UT,16RT, 17,17UT,17RT,18,18UT,18RT,19,19UT,19RT, 27, 27UT, 27RT, 29, 29UT or 29RT and the owner/s have not provided a completed differential general rate objection notice advising that the property is his/her/their principal place of residence per section 3.2.4 of this Revenue Statement.

2.3 On-time Payment Discount

Discounts for prompt payments will be allowed on the rates and charges stipulated in council's Revenue Statement as having discount applying to them. Such discounts are allowed in accordance with section 130 of the *Local Government Regulation 2012*. A discount will be allowed where full payment of the current period rates and charges, plus any overdue rates and charges and interest thereon, is received before the first working day following the due date shown on the rate notice.

2.3.1 Method of Calculation

Subject to section 2.3.2 of this Revenue Statement the following discount will be allowed on differential general rates where the net amount payable shown on the rate notice is paid by the due date shown on the rate notice:

- 5% of the differential general rate; or
- \$200 per annum (ie \$100 for each half yearly rate period)

whichever is the lesser amount.

In the case of pensioners complying with the eligibility criteria contained in the Queensland Government's Rate Subsidy Scheme and Retirement Villages as per Differential General Rate Category 23, the half yearly discount offered will be 5% of the differential general rates. No maximum will apply.

No Discount is applied on the following rates and charges which may appear on the rate notice:

- Emergency Management Levy
- All Special Rates
- All Special Charges
- All Separate Charges
- Utility Charges
- Change of Ownership Fee
- Backflow Device Registration Fee
- Valuation Fee
- Infrastructure charges or overdue Infrastructure charges
- Any property charge relating to the provision of temporary services or the carrying out of council works on or in connection with the property
- Any non-rate item included on the rate notice
- Legal costs incurred in rate collection
- Interest charges on overdue rates
- Any other rate, charge or amount unless a discount is specifically permitted by this Revenue Statement.

2.3.2 Payments Made Before the Due Date

A discount will be allowed where full payment of the current period rates and charges, plus any overdue rates and charges and interest thereon, is received before the first working day following the due date shown on the rate notice. This will apply to all payments made at a council office, an approved agency, or by electronic means. For payments made through an approved agent or by electronic means the payment is deemed to be received on the transaction date provided by the approved agent or relevant financial institution.

2.3.3 Allowance of Early Payment Discount for Late Payments

There are occasions when payment by the due date is not achieved through circumstances beyond the control of the ratepayer and section 130(9) of the *Local Government Regulation* 2012 provides council with a discretionary power to allow discount in such circumstances.

2.3.3.1 Payments made after the Due Date

Discount will be allowed if the full payment of the overdue rates and charges is made within a period specified by council AND the applicant provides proof satisfactory to council of any of the following:

- Illness involving hospitalisation and/or incapacitation of the ratepayer at or around the due date for payment; or
- the death or major trauma (accident/life threatening illness/emergency operation) of the ratepayer and/or associated persons (Spouse/Children/Parents) at or around the due date for payment; or
- the loss of records resulting from factors beyond the ratepayer's control (Fire/Flood etc);
 or

- prepayments did not clear net rates and charges resulting in \$50 or less remaining unpaid; or
- as a result of a change of ownership, where council received notification between the generation of the rates notice and the due date for payment.

and council is satisfied that the event was the cause of the ratepayer's failure to make full payment by the due date.

2.3.3.2 Late payments Due to Delivery Difficulties

An application for allowance of discount on late payment under the circumstances detailed in this section will only be considered where the application is received within 35 days after the Rate Notice due date and the account has been paid in full. Discount will be allowed due to delivery difficulties only:

- · following the non-receipt of the rates notice by the ratepayer, or
- the non-receipt or late receipt of the rates payment by council, and
- where the reason for either, the non-receipt of the notice or the non-receipt of payment or late payment of payment, is separately substantiated as detailed below and discount has not been allowed on a previous late payment in similar circumstances in the last five (5) years.

To substantiate the claim for discount, due to non-receipt of the rates notice or non-receipt of the payment by council or late receipt of the payment by council, the following is required:

- a written statement from the ratepayer detailing non-receipt of the rates notice; or
- other evidence that payment of the rates was made by the ratepayer before or on the due date, but did not reach council due to circumstances beyond the control of the ratepayer; or
- other evidence that an administrative error occurred at the Department of Natural Resources, Mines and Energy which resulted in the rates notice being incorrectly addressed by council.

Discount may also be allowed, if substantiated by evidence, the return of the rate notice to council although correctly addressed occurred through no fault or instigation of the ratepayer and beyond the ratepayer's reasonable control.

Discount will **NOT** be allowed if the circumstances above are:

- as a result of the failure of the ratepayer to ensure that council was given correct notification of the postal address for service of notices prior to the issue of the rate notices; or
- as a result of the failure of the ratepayer to ensure that council was given correct
 notification of the email address for service of the notices prior to the issue of the rate
 notices.

2.3.3.3 Administrative Errors

An extended discount period will be allowed if council has failed to correctly issue the rates notice in sufficient time to permit the ratepayer to make payment before the expiration of the discount period. The extended discount period will be equivalent to that period provided to other ratepayers and will commence from the date council specifies.

2.3.3.4 Payment Errors

Where there is an apparent accidental short payment of the rates resulting from a miscalculation of the net amount payable, arising from the payment of a number of rate

notices at one time (i.e. addition error) OR the tendering of an incorrect amount for a single rate notice (i.e. transposition error) THEN discount will be allowed in the following manner:

• Where the amount of the error is \$50 or less:

Full discount will be allowed and the underpaid amount will be treated as 'Arrears of Rates'.

• Where the amount of the error exceeds \$50:

The ratepayer will be given 14 days to pay the shortfall. If the shortfall is paid by the date advised, full discount will be allowed at that time.

Allowance of discount in these circumstances will **NOT** be allowed if any transposition error or addition error exceeds 20% of the total net rates payable on the single rate notice or the number of rate notices paid at one time.

2.4 Pensioner Concession

Council's pensioner rate concession to eligible pensioners will be allowed under Chapter 4, Part 10 of the *Local Government Regulation 2012.*

To qualify for council's Pensioner Rate Concession the ratepayer **MUST ALSO** qualify for the Queensland Government Pensioner Rate Subsidy.

2.4.1 Eligibility Criteria

For Queensland Government Pensioner Rate Subsidy

The pensioner:

- (a) Must possess a current, valid qualifying concession card, namely:
 - (i) Pensioner Concession Card issued by Centrelink or the Department of Veteran Affairs, **OR**,
 - (ii) Repatriation Health (Gold) Card (for all Conditions) issued by the Department of Veteran Affairs; and
- (b) Must be the owner (either solely or jointly), or be an eligible life tenant, in accordance with the guidelines for Queensland Government Pensioner Rate Subsidy, of property within the Sunshine Coast Regional Council local government area which is their principal place of residence, AND must have (either solely or jointly with a co-owner/s), the legal responsibility for payment of rates and charges which are levied in respect of the said property by the council. In the case of joint ownership, the subsidy will only apply to the applicable rates and charges proportionate to the share of property ownership of the approved pensioners. Where a co-owner is a declared dependant displayed on the applicant's pension card the declared dependant's proportionate share of property ownership is incorporated when assessing the proportionate share of property ownership of the applicant. For holders of the Repatriation Health (Gold) card issued by the Department of Veteran Affairs the name of the co-owner de facto/spouse, is not listed on cards and therefore when assessing the proportionate share of property ownership of the applicant the co-owner de facto/spouse portion is consequently incorporated; and
- (c) Must, if a 'first time' applicant, lodge and complete the prescribed application to be entitled to a Queensland Government Pensioner Rate Subsidy. The information on this application form will be used by council to verify the eligibility of all pensioners (Centrelink and Veteran Affairs pension recipients). Upon proof of eligibility, the entitlement to a subsidy will commence from either the card start date shown on the Pensioner Concession Card or the date of occupation of their principal place of

residence or the start of the current rating period, whichever is the later date. Such entitlement will continue until the sale of that property or until the entitlement to a pension ceases to exist; and

- (d) Must, if an 'existing' applicant, lodge another application on the acquisition of a replacement property within the Sunshine Coast Regional Council local government area, OR if required by council; and
- (e) Pensioner Rate Subsidy will only be allowed where there is an approved habitable residence on the land which complies with the *Queensland Building Act 1975*.

For the Sunshine Coast Regional Council Pensioner Rate Concession In addition to the above, the ratepayer **MUST**:

a) Have owned property within the Sunshine Coast Regional Council local government area for the preceding three years. Pensioner concession may be allowed where the applicant has paid rates on property within the Sunshine Coast Regional Council local government area for five of the last ten years, so long as the "gap" between ownerships in this period does not exceed twelve months. If currently not eligible and upon meeting the qualifying period of three years, rating concession will be applied from the start of the next rating period. Discretion may be applied in relation to contribution to the Sunshine Coast Regional Council local government area regarding continuous residency, consistent with pensioner concession arrangements as listed above.

For holders of the Repatriation Health (Gold) card issued by the Department of Veteran Affairs who have been classified as Totally and Permanently Incapacitated the three year ownership provision is waived.

2.4.2 Method of Calculation – Per Property

Pension Rate	Sole title to the property	Joint title to the property
Maximum level of pension (full pension)	\$230 per annum maximum	\$180 per annum maximum
Not Maximum level of pension (part pension)	\$115 per annum maximum	\$65 per annum maximum

2.4.2.1 Single Owner on the Maximum Rate of Pension

Where the pensioner is in receipt of the maximum level of pension and is the sole owner of the property that is their principal place of residence the concession will be 25% of the differential general rate up to a maximum amount of \$230 per annum.

2.4.2.2 Joint Owner on the Maximum Rate of Pension

Where the pensioner is in receipt of the maximum level of pension and the property is their principal place of residence and owns the property jointly with one or more people per eligibility criteria in section 2.4.1, the concession will be 25% of the differential general rate up to a maximum amount of \$180 per annum.

2.4.2.3 Single Owner not on the Maximum Rate of Pension

Where the pensioner is not in receipt of the maximum level of pension and is the sole owner of the property that is their principal place of residence the concession will be 25% of the differential general rate up to a maximum amount of \$115 per annum.

2.4.2.4 Joint Owner not on the Maximum Rate of Pension

Where the pensioner is not in receipt of the maximum level of pension and the property is their principal place of residence and owns the property jointly with one or more people per eligibility criteria in section 2.4.1, the concession will be 25% of the differential general rate up to a maximum amount of \$65 per annum.

2.4.3 Pensioner Rate Concession and/or Queensland Government Pensioner Rate Subsidy Adjustment for previous rating periods

Where a pensioner requests a pensioner rate concession adjustment for a previous rating period, requests must be submitted to council in writing with supporting evidence, in addition an Application for Pension Rate/Subsidy Concession form and a copy of the Pensioner Concession Card must be submitted.

Requests will be considered that meet one of the following criteria:

- a) The applicant's pension has been granted and backdated, or their pensioner status restored retrospectively as a result of a proper appeal process with Centrelink or Department of Veteran Affairs, thereby preventing them from applying at the date of grant; or,
- b) A person's failure to be granted the Queensland Government Pensioner Rate Subsidy and/or the Sunshine Coast Regional Council Pensioner Concession has resulted from an acknowledged error on the part of a Local Government or the Department of Communities, Disability Services and Seniors, or a person professionally advising the pensioner, such as a solicitor or financial adviser.

All written backdate requests will be forwarded to State Government Concession Services by council for review and to determine if a Queensland Government Pensioner Rate Subsidy will be granted.

2.5 Outstanding Rates and Charges

2.5.1 Interest Charges

Interest Charges will be applied to all Overdue Rates or Charges under section 133 of the *Local Government Regulation 2012*. The interest will be compound interest, calculated on daily rests. For a day before 1 July 2019 the interest rate of 11% per annum applied. For a day on or after 1 July 2019 the interest rate will be 9.83% per annum.

2.5.2 Arrangements to Pay

Arrangements to pay in accordance with section 129 of the *Local Government Regulation 2012*, will be entered into if applied for by the ratepayer and where there are no overdue rates and charges from previous rating periods and the ratepayer and council agree that such arrangements will allow the outstanding rates or charges to be paid by the end of the current six month rating period. A separate arrangement is required to be made with council for each six month rating period. No recovery action will be taken on any instalment payment that is not overdue.

Where a ratepayer defaults on an arrangement to pay, the arrangement will be cancelled from the date of default, and interest will be charged on the overdue rates and charges in accordance with section 2.5.1 of this Revenue Statement. Additionally council will not enter into any further arrangements during the six month rating period covered by the initial arrangement request.

2.5.3 Overdue Rates and Charges

Where the rates and charges remain unpaid and an arrangement to pay has not been made, a reminder notice will be issued.

Where rates and charges remain unpaid after the reminder notice period, further recovery action will commence, which may include being referred to an external Debt Recovery Agent. Council may also undertake court proceedings to recover overdue rates and charges in accordance with section 134 of the *Local Government Regulation 2012*.

As per sections 138 to 144 of the *Local Government Regulation 2012*, council has the power to sell the property for the recovery of outstanding rates and charges, which have been overdue for at least three years. Vacant land and commercial properties can be sold after one year where judgment has been entered.

2.5.4 Rates & Charges Debt Concession

In accordance with section 120 of the *Local Government Regulation 2012*, a concession by way of an agreement to defer payment of rates and charge may be granted to landowners that satisfy council that payment of the rates and charges will cause them hardship. The overdue rates and charges must be discharged in full by the end of the period granted under this concession which is a maximum of 12 months.

The granting of this concession will be subject to conditions as included in council resolutions, policy and procedural documents prepared from time to time.

In accordance with section 125(3) of the *Local Government Regulation 2012* an additional charge will accrue on all rates and charges in arrears in return for council agreeing to defer the payment. The additional charge will be equivalent to compound interest, calculated in daily rests and will be set at the 90 day Bank Bill Rate as at the date of adoption of the 2019/20 Budget.

2.5.5 Sale of Land for Arrears of Rates & Charges

To exercise the powers of the local government to sell or acquire land for overdue rates according to the *Local Government Act 2009* (the Act) and *Local Government Regulation 2012* including but not limited to the following:

- Some or all of the overdue rates and charges have been outstanding for at least three
 years.
- The Local Government may, by resolution, decide to sell the land.
- The Local Government must as soon as practicable give all interested parties a Notice of Intention to Sell the land.
- Procedures for selling the land must be commenced generally three months after the Notice of Intention to Sell the land is issued and within six months after the Notice of Intention to Sell the land is issued.
- The Local Government must end the procedures if the overdue rates and charges and all expenses the local government incurs in attempting to sell the land are paid in full.

The CEO, upon legal advice, has the authority to remove a property from the Sale of Land list or defer the sale of the property and reschedule the auction to a later date within the timeframes prescribed by the *Local Government Regulation 2012*.

2.6 Deferment of Differential General Rates

Chapter 4, Part 10 of the *Local Government Regulation 2012* allows council to enter into an agreement with certain ratepayers to defer the payment of their differential general rates.

The deferment of the differential general rate will apply to:

- Eligible Pensioners
- Eligible Business/Enterprises

2.6.1 Deferment for Eligible Pensioners

Eligible pensioners will be allowed under Chapter 4, Part 10 of the *Local Government Regulation* 2012, section 120(1)(a).

To assist eligible pensioners who have experienced large increases in the value of their property as determined by the Department of Natural Resources, Mines and Energy or have experienced financial hardship council will allow deferment of up to 50% of the differential general rate. The deferred rates will accumulate as a debt against the property until it is sold or until the death of the ratepayer.

The deferment of differential general rates applies only to ratepayers categorised in Differential General Rates Categories 1, 6, 7, 8, 9, 10, 11, 12, 13, 14, 15, 28 & 30. To be eligible to defer up to 50% of the differential general rate the applicant must:

- own no less than 50% of the property and occupy the property; and
- have no overdue rates and charges on the said property; and
 - be the holder of either:
 - (a) a Pension Concession Card issued by Centrelink or the Department of Veteran Affairs; or
 - (b) a Repatriation Health (Gold) Card issued by the Department of Veteran Affairs; or
 - (c) a Commonwealth Seniors Health Card; or
 - (d) a Queensland Seniors Card issued by the Queensland State Government.

Note that automatic eligibility applies to those ratepayers currently receiving a Pension Concession on their rate notice. Eligibility for those ratepayers with a Seniors Card will be assessed accordingly.

2.6.2 Deferment for Businesses or Enterprises

Eligible businesses or enterprises will be allowed to defer payment of differential general rates under Chapter 4, Part 10 of the *Local Government Regulation 2012*, section 120(1)(d).

To assist businesses and enterprises, council will allow deferment of the differential general rate to approved applicants under the Sunshine Coast Regional Council Investment Incentive Scheme. The deferred rates will accumulate as a debt against the property until it is sold or until the payment is required in accordance with the provisions of the Sunshine Coast Regional Council Investment Incentive Scheme.

2.6.3 Additional Charges

Additional charges will be applied to all deferred differential general rates under section 122(5) of the *Local Government Regulation 2012*. The additional charges will be equivalent to compound interest, calculated in daily rests and will be set at the 90 day Bank Bill Rate as at the date of adoption of the 2019/20 Budget.

2.6.4 Application to Defer

Ratepayers will be required to apply for a deferment of the differential general rate. Upon approval of the application the deferment agreement will continue until council is notified in writing to cease the agreement, or until such time as the property is sold, or upon the death of the ratepayer, or until payment in full, or such other dates as specified in the provisions of the deferment agreement.

2.7 Differential General Rate Exemptions and Concessions

Section 93 (3) of the *Local Government Act 2009* states that certain land is exempt from differential general rates. Additionally, section 73 of the *Local Government Regulation 2012*

provides details of land that is exempt from rating in accordance with section 93(3)(j)(ii) of the Local Government Act 2009.

In applying these sections of the *Local Government Act* 2009 and supporting regulation, council will be guided by the principle of communication by raising the awareness of target groups that may qualify for these exemptions.

Section 73 of the *Local Government Regulation* 2012 states that for section 93(3)(j)(ii) of the Act, the following land is exempted from rating:

- (a) land owned by a religious entity if the land is less than 20ha and is used for 1 or more of the following purposes:
 - (i) religious purposes, including, for example, public worship;
 - the provision of education, health or community services, including facilities for aged persons and persons with disabilities;
 - (iii) the administration of the religious entity;
 - (iv) housing incidental to a purpose mentioned in subparagraph (i), to (iii);
- (b) land vested in, or placed under the management and control of, a person under an Act for:
 - (i) a public purpose that is a recreational or sporting purpose; or
 - (ii) a charitable purpose.
- (c) land used for purposes of a public hospital if:
 - (i) the public hospital is
 - (A) part of a private hospital complex; or
 - (B) a private and public hospital complex; and
 - (ii) the land used for the purposes is more than 2ha and is separated from the rest of the complex;
- (d) land owned by a community organisation if the land is less than 20ha and is used for providing one of the following:
 - (i) accommodation associated with the protection of children;
 - (ii) accommodation for students:
 - (iii) educational, training or information services aimed at improving labour market participation or leisure opportunities;
- (e) land used for a cemetery.

In addition to those classes of land granted a differential general rate exemption under section 93(3)(j)(ii) of the *Local Government Act 2009* and section 73 of the *Local Government Regulation 2012* council grants a differential general rate concession to land identified in section 120(1)(b) of the *Local Government Regulation 2012* to the extent council is satisfied the land is owned by an entity whose objects do not include making a profit or an entity that provides assistance or encouragement for arts or cultural development and is one of the following:

- Boy Scout and Girl Guide Associations
- Surf Lifesaving and Coastguard organisation
- Community Sporting Organisation Not for profit organisations without a commercial liquor licence or a community club liquor licence
- Community Cultural or Arts Organisation Not for profit organisations without a commercial liquor licence or a community club liquor licence
- Charitable Organisations
 - (a) Not for profit organisation; and

- (b) Registered as a charity institution or a public benevolent institution; and
- (c) Providing benefits directly to the community; and
- (d) Endorsed by the Australian Tax Office Charity Tax Concession.

The concession will be 100% of the differential general rate. Applications received during the current year that fall within the categories above will be granted a differential general rate concession for the year. If a property has previously been granted a differential general rate concession in the previous financial year the owner will not be required to re-apply to obtain the concession for the current financial year, however they may be required to provide proof of their ongoing eligibility if requested to do so. Property owners must immediately notify council if there is a substantive change of land use for a property in receipt of a differential general rate concession.

2.8 Fees and Charges

Section 97 of the *Local Government Act 2009* allows a local government to fix a cost recovery fee and section 172(1)(c) of the *Local Government Regulation 2012* provides that the Revenue Statement must state the criteria used to decide the amount of any cost recovery fees.

All fees and charges will be set with reference to full cost pricing. Cost-recovery fees will be charged up to a maximum of full cost and reflect as far as possible the actual cost of providing services and facilities. Commercial charges will be at commercial rates. Council acknowledges the community benefit associated with not-for-profit organisations and Traditional Owners conducting activities on the Sunshine Coast. All not-for-profit organisations are exempt from cost recovery fees for applications to conduct activities requiring an approval on public and private land within the Sunshine Coast Regional Council local government area. All applications from Traditional Owners of the Kabi Kabi and Jinibara people are exempt from cost-recovery application fees in relation to tourism and cultural business activities occurring on community land within the Sunshine Coast Regional Council local government area.

Section 172(1)(d) of the *Local Government Regulation 2012* provides that if the local government conducts a business activity on a commercial basis the Revenue Statement must state the criteria used to decide the amount of the charges for the activity's goods and services. Commercial charges will be charged at commercial rates for a business activity conducted by council on a commercial basis and all commercial charges for the 2019/20 financial year are set out in the Register of General Cost-Recovery Fees and Commercial Charges 2019/20 as previously adopted.

Infrastructure Charges apply for the Maroochydore City Centre Priority Development Area in accordance with the SunCentral Maroochydore Infrastructure Agreement. The Prescribed Service Charge (PSC) under the SunCentral Maroochydore Infrastructure Agreement will appear on rate notices and is payable by the due date shown on the rates notice. If the PSC commences during a financial year it will be charged on a pro-rata basis. In accordance with the Infrastructure Agreement interest will be applied to all overdue Prescribed Service Charge payments. The interest will be compound interest, calculated on daily rests, at a rate of 11% per annum in accordance with the Infrastructure Agreement.

2.9 Definitions

In this Revenue Statement, with the exception of section 5, the following definitions apply:

Terms Used	Explanation
Community Title Scheme	premises situated on land in respect of which a Community Title Scheme or Layered Community Title Scheme has been and remains

	registered pursuant to the Body Corporate and Community Management Act 1997.
Differential General Rates Table	Table 1 and Table 2 in this Revenue Statement.
due date	the due date for payment as shown on the rate notice.
dual occupancy	a lot containing two dwellings or dwelling units on a single lot, whether or not attached, for separate households.
dwelling house	a separate building that is used or is adapted to be used for principal residential purposes .
dwelling unit	a room or group of rooms that is used or is adapted to be used for <i>principal residential purposes</i> .
full payment	the amount of the most recently issued rates notice less any applicable discount. These payments are also cleared on the transaction date. 'Cleared' payment means money which can be transferred to council's bank accounts at the time of the transaction or at the end of the day.
group title multi dwelling	land with 09 Land Use Code which contains multiple dwellings.
group title single dwelling:	land with 09 Land Use Code which contains a single dwelling house only.
group title vacant land	land with 09 Land Use Code which does not contain any improvements.
high-rise unit	all strata units within a complex as defined under the <i>Body Corporate and Community Management Act 1997</i> containing greater than four stories above the ground.
land parcel	any parcel which is registered with the Department of Natural Resources, Mines and Energy as a separate subdivision, resubdivision, allotment, lot, section or portion and which is capable of being occupied separately regardless of whether a separate title is held for such parcel.
land use codes	the land use codes used by council, derived from the Department of Natural Resources, Mines and Energy, used in this Revenue Statement and appearing in Table 1 Differential General Rates. A full list of land use codes is detailed at Appendix 7 of this Revenue Statement.
low-rise unit	all strata units within a complex defined under the <i>Body Corporate</i> and <i>Community Management Act 1997</i> containing no more than four stories above the ground.
multi dwelling	dual occupancy, secondary dwelling or flats, on the same lot, categorised under land use code 03.
non-residential purposes	classified as all land that does not conform to the definition of residential purposes.

overdue rates	has the meaning assigned to that term by section 132 of the <i>Local Government Regulation 2012</i> . Without limiting that definition, overdue rates generally means those rates and charges remaining unpaid after the <i>due date</i> for payment, as prescribed in a rate notice issued to ratepayers. Overdue rates exclude all rates and charges of any current arrangement to pay.
owner	for purposes of the differential general rates table and associated provisions means; (e) the 'registered proprietor' (f) a resident Life Tenant, nominated as such by the terms of a will or Family/Supreme Court Order, and having been specifically given responsibility for payment of all rates and charges (g) a resident lessee of an Auction Perpetual Lease, the terms of any such lease must provide for the lessee to be responsible for the payment of rates and charges and the lessee must be granted title to the land in fee simple at the conclusion of the lease.
predominant use	the single use, or in the case of multiple usages, the predominant use, for which in the opinion of the council the <i>property</i> is being used or could potentially be used by virtue of improvements or activities conducted upon the <i>property</i> .
primary production purposes	land available for the business or industry of grazing, dairying, pig farming, poultry farming, viticulture, orchard, apiculture, horticulture, aquaculture, vegetable growing, the growing of crops of any kind, forestry; or any other business or industry involving the cultivation of soils, the gathering in of crops or the rearing of livestock; and where a farming concession is granted by the Department of Natural Resources, Mines and Energy in accordance with Chapter 2, Part 2, Division 5, Subdivision 2 of the <i>Land Valuation Act 2010</i> .
premises	includes: (h) the whole or any part of any building, structure, or land (i) any construction works whether on private land, Crown land, council land or any public place.
principal place of residence	a single <i>dwelling house</i> or single <i>dwelling unit</i> that is the place of residence at which at least one natural person who constitutes the <i>owner/s</i> of the land predominantly resides, or a <i>multi dwelling</i> house or <i>multi dwelling</i> unit that is the place of residence where at least one owner is a pensioner who complies with the eligibility criteria contained in the Queensland Government's Rate Subsidy Scheme resides. In establishing <i>principal place of residence</i> council may consider, but not be limited to, the <i>owner's</i> declared address for electoral, taxation, government social security or national health registration purposes, or any other form of evidence deemed acceptable by the council. Without limiting the above meaning the following cases do <i>not</i>
	comply with the definition of a <i>principal place</i> of residence, namely

a single *dwelling house* or a single *dwelling unit*, or a *multi dwelling* house or a *multi dwelling* unit that is:

- (j) not occupied by at least one person/s who constitutes the owner/s, but occupied by any other person/s, whether in return for rent or remuneration or not, including members of the owner's family; or
- (k) not occupied, whether permanently or temporarily (for more than 120 days of the *financial year*), including for the purposes of renovation or redevelopment, except in the case where;
 - (iv) a premises being renovated remains the registered principal place of residence for the purposes specified above and that the owner/s do not own any other property which they claim to be their principal place of residence; and
 - (v) a property is vacant for a period longer than 120 continuous days of the financial year due to the owner/s absence on an extended holiday, provided that the property remains vacant for the entire period of their absence.
 - (vi) a property is occupied by the owner/s less than 120 days of the financial year due to the owner/s absence due to work commitments, provided that the absence is confirmed by the employer and the property remains vacant or is occupied by immediate family members only during the period of the owner's absence.
 - (vii) The owner is absent due to medical reasons of the owner or a close relative and this is confirmed by a health professional.
- (I) not owned by a natural person, eg owned by a company, excepting where the ratepayer residing at the property as their principal place of residence is the company owner.
- (m) multi dwelling (dual occupancy or a secondary dwelling) on a single lot whether or not the properties are attached, except where the multi dwelling, on a single lot is owned by an approved pensioner in receipt of the Queensland Government Pensioner Rate Subsidy.
- (n) a property categorised as *transitory accommodation* within rating categories 16RT, 16UT, 17RT, 17UT, 18RT, 18UT, 19RT, 19UT, 27RT, 27UT, 29RT, 29UT.

principal residential purpose(s)

the purpose of a use of a *dwelling house* or *dwelling unit* where that purpose is solely for a *principal place of residence*, not used as *transitory accommodation*, not containing any improvements of a non-residential nature nor comprising any non-residential or commercial activity unless such improvements or activity is limited to:

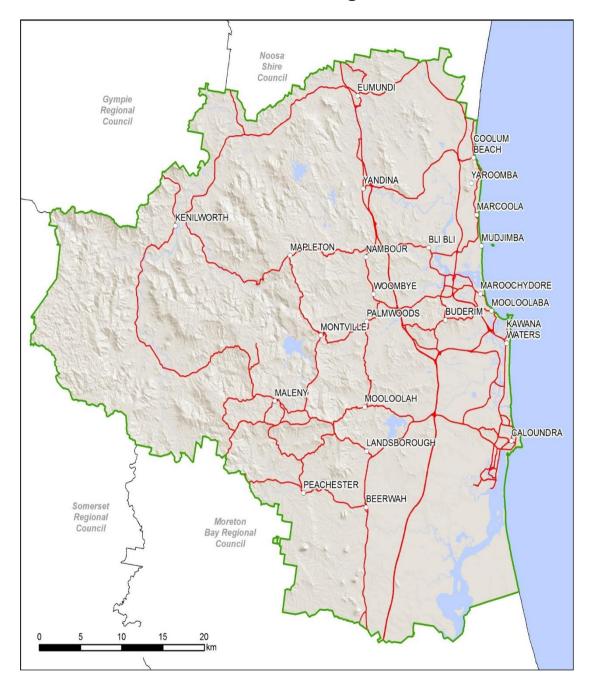
 the owner/s working from home being either self-employed or working for their employer either permanently or temporarily, provided any such activity conforms with and does not exceed

	the conditions set out in the Differential General Rates Table included in council's Revenue Statement 2019/20, and/or (p) engaging in a hobby or past-time that involves the sale, manufacture or provision of goods or services and/or the reception of customers to view, purchase or consult on any such goods or services on site, including low-key, kerb-side sales and stalls, provided any such activity conforms with and does not exceed the conditions set out in the <i>Differential General Rates Table</i> included in council's Revenue Statement 2019/20.
property	a parcel or parcels of land recorded together within council's systems for rating and charging purposes.
rateable property	property that is not exempted in accordance with section 93 of the Local Government Act 2009.
rateable value	the value of land for the financial year as issued by the Department of Natural Resources, Mines and Energy in accordance with the Land Valuation Act 2010.
residential purpose(s)	land that is in, or if it were categorised would be in, Differential Rating Categories 6, 7, 8, 9, 10, 11, 12, 13, 14, 15, 16, 16RT, 16UT, 17, 17RT, 17UT, 18, 18RT, 18UT, 19, 19RT, 19UT, 27, 27RT, 27UT, 28, 29, 29RT, 29UTor 30 as set out in the <i>Differential General Rates Table</i> included in council's Revenue Statement 2019/20. Any residential <i>premises</i> that does not comply with the General Description and Specific Description and Identification for Differential Rating Categories 6, 7, 8, 9, 10, 11, 12, 13, 14, 15, 16, 16RT, 16UT, 17, 17RT, 17UT, 18, 18RT, 18UT, 19, 19RT, 19UT, 27, 27RT, 27UT, 28, 29, 29RT, 29UT or 30 as set out in the <i>Differential General Rates Table</i> (Table 1) included in council's Revenue Statement 2019/20, is deemed to be <i>non-residential purposes</i> .
retirement village	a registered premise where older members of the community or retired persons reside, or are to reside, in independent living units or serviced units in accordance with the <i>Retirement Villages Act 1999</i> .
rural	the <i>rural</i> area shown on Map 2 (unshaded white areas), within the Sunshine Coast Regional Council local government area delineated on Map 2.
secondary dwelling	a dwelling used in conjunction with a <i>dwelling house</i> or <i>dwelling unit</i> on the same lot. For example, may be constructed under a dwelling house, be attached or freestanding from the dwelling house, may be a separate self-contained part of a <i>dwelling house</i> or <i>dwelling unit</i> .
shopping centre purposes	land which has a predominant use of major retail activities or retail warehouses.
single residential dwelling	land which contains a single dwelling house or a single dwelling unit only.
strata unit	scheme land as defined under the <i>Body Corporate and Community Management Act 1997, Mixed Use Development Act 1993</i> , or similar strata title legislation.

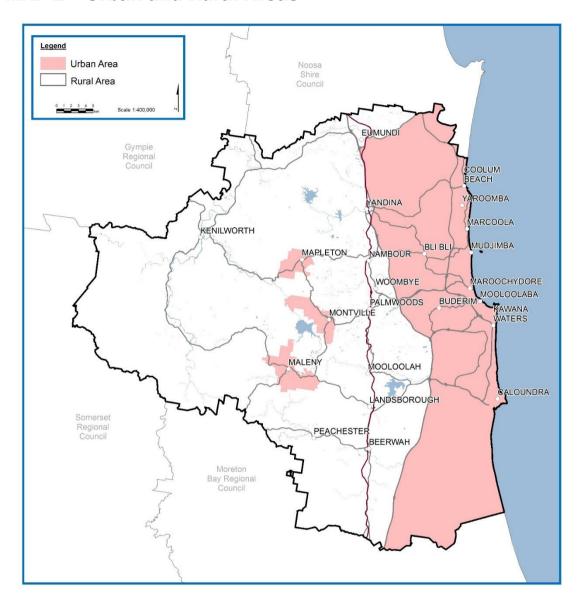
Sunshine Coast Airport and Sunshine Coast Airport Precinct	land which is located within either the Sunshine Coast Airport or Sunshine Coast Airport Precinct, an area as identified in council's Planning Scheme, and is used for activities associated, related or connected with the provision, management and operation of an airport facility; including passenger terminal, freight, car parking facilities, storage and industrial facilities. The intention of this description is to cover all properties used for a range of purposes located within the footprint of the Sunshine Coast Airport and Sunshine Coast Airport Precinct, an area as identified in council's Planning Scheme.
transitory accommodation	where a <i>property</i> is offered or available for rental in a manner generally associated with holiday rental letting, typically for a rental period or rental periods of less than 28 consecutive days at any one time. Without limiting the meaning the following does not comply with the definition of <i>transitory accommodation</i> ; a room in a property that is offered or available for holiday rental letting within a <i>principal place of residence</i> and the owner/s reside at the property when the room is offered or available for holiday rental letting.
	For the purposes of clarity, where a <i>multi dwelling</i> is used to provide <i>transitory accommodation</i> the <i>predominant use</i> definition is applied. Without limiting the meaning the following complies with a <i>predominant use of transitory accommodation</i> ; where 50% or more of a single <i>dwelling house</i> or <i>dwelling unit</i> is offered or available as <i>transitory accommodation</i> , in addition the users of the <i>transitory accommodation</i> may have access to other areas of the <i>property</i> which may include, parking, gardens, pool, patios, etc.
urban	the <i>urban</i> areas shown on Map 2 (shaded pink areas), within the Sunshine Coast Regional Council local government area delineated on Map 2.
vacant land	land devoid of buildings or structures with the exception of outbuildings or other minor structures not designed or used for human habitation or occupation. It does not apply to land that is used for car parking or in conjunction with any commercial activity, eg heavy vehicle or machinery parking, outdoor storage areas, assembly areas or rural activities such as cultivation, grazing or agistment.

Any terms not defined in this Revenue Statement will be as defined under the *Local Government Act 2009* and supporting regulations and if not defined there the term will be given the meaning determined by council.

MAP 1 – Sunshine Coast Council Region



MAP 2 - Urban and Rural Areas



3. DIFFERENTIAL GENERAL RATES

3.1 Basis of Rates

Differential General Rates are to be levied under section 94 of the *Local Government Act 2009*. The rate so made will be applied to the rateable value of properties.

3.1.1 Outline

The Sunshine Coast Regional Council will use a system of differential general rating for 2019/20.

3.1.2 Differential General Rates

Sunshine Coast Regional Council will not make a resolution limiting the increases in differential general rates for the 2019/20 financial year.

3.2 Rates to Apply

3.2.1 Explanation

The applicable Differential General Rates for the financial year ending 30 June 2020 are identified in *Table 2 Schedule of Rates*, as adopted in the 2019/20 council budget. The rate will apply to the rateable value of lands which are within the Sunshine Coast Regional Council area as provided by the Department of Natural Resources, Mines and Energy.

3.2.2 Differential General Rates

There will be 49 differential general rating categories in 2019/20. The categories and the relevant description and identification of those categories are outlined in *Table 1 Differential General Rates*. Land use codes are listed at *Appendix 7*.

For the purpose of making and levying differential general rates for the financial year on all rateable land in the regional council area, pursuant to section 81 of the *Local Government Regulation 2012* the council determines that:

- (a) the categories into which the rateable land in the regional council area is to be categorised are:
 - **1** Agricultural
 - **2RN** Rural Commercial & Industrial with a rateable value from \$0 to \$90,000
 - 2UN Urban Commercial & Industrial with a rateable value from \$0 to \$90,000
 - 2R Rural Commercial & Industrial with a rateable value from \$90,001 to \$175,000
 - 2U Urban Commercial & Industrial with a rateable value from \$90,001 to \$175,000
 - **3R** Rural Commercial & Industrial with a rateable value from \$175,001 to \$400.000
 - **3U** Urban Commercial & Industrial with a rateable value from \$175,001 to \$400,000
 - **4R** Rural Commercial & Industrial with a rateable value greater than \$400,000
 - **4U** Urban Commercial & Industrial with a rateable value greater than \$400,000
 - 4I Other Commercial & Industrial
 - 5 Extractive Industries
 - 6 Residential/Vacant Land/Other with a rateable value from \$0 to \$310,000
 - **7** Residential/Vacant Land/Other with a rateable value from \$310,001 to \$500.000

- **8** Residential/Vacant Land/Other with a rateable value from \$500,001 to \$615,000
- **9** Residential/Vacant Land/Other with a rateable value from \$615,001 to \$775,000
- Residential/Vacant Land/Other with a rateable value from \$775,001 to \$890,000
- Residential/Vacant Land/Other with a rateable value from \$890,001 to \$1,008,000
- Residential/Vacant Land/Other with a rateable value from \$1,008,001 to \$1,220,000
- 13 Residential/Vacant Land/Other with a rateable value from \$1,220,001 to \$1.540.000
- Residential/Vacant Land/Other with a rateable value from \$1,540,001 to \$2,728,000
- 15 Residential/Vacant Land/Other with a rateable value over \$2,728,000
- Residential Not Principal Place of Residence/Multi Dwelling with a rateable value from \$0 to \$468.000
- **16RT** Residential Rural Transitory Accommodation with a rateable value from \$0 to \$468,000
- **16UT** Residential Urban Transitory Accommodation with a rateable value from \$0 to \$468.000
- 17 Residential Not Principal Place of Residence/Multi Dwelling with a rateable value from \$468,001 to \$560,000
- **17RT** Residential Rural Transitory Accommodation with a rateable value from \$468,001 to \$560,000
- **17UT** Residential Urban Transitory Accommodation with a rateable value from \$468.001 to \$560.000
- Residential Not Principal Place of Residence/Multi Dwelling with a rateable value from \$560,001 to \$835,000
- **18RT** Residential Rural Transitory Accommodation with a rateable value from \$560,001 to \$835,000
- **18UT** Residential Urban Transitory Accommodation with a rateable value from \$560,001 to \$835,000
- 19 Residential Not Principal Place of Residence/Multi Dwelling with a rateable value over \$835,000
- **19RT** Residential Rural Transitory Accommodation with a rateable value over \$835,000
- **19UT** Residential Urban Transitory Accommodation with a rateable value over \$835,000
- Vacant Land with a rateable value over \$1 million and total area greater than 1500 square metres.
- 21 Lots less than 20 square metres, Pump Stations, Stock Grazing Permit, Strata Garage

- 22 Land Subject to Chapter 2, Part 2, Division 5, Subdivision 3 of the *Land Valuation Act 2010*
- 23 Retirement Villages & Nursing Homes
- 24 Shopping Centres with a rateable value from \$3 million to \$10 million
- 25 Shopping Centres with a rateable value over \$10 million not in Category 26
- Shopping Centres in Maroochydore with a rateable value over \$45 million
- 27 High-rise Units Not Principal Place of Residence
- **27RT** High-rise Units Rural Transitory Accommodation
- **27UT** High-rise Units Urban Transitory Accommodation
- 28 High-rise Units Principal Place of Residence
- 29 Low-rise Units Not Principal Place of Residence
- 29RT Low-rise Units Rural Transitory Accommodation
- **29UT** Low-rise Units Urban Transitory Accommodation
- 30 Low-rise Units Principal Place of Residence
- 31 Other Significant Commercial & Industrial
- (b) the description of the categories into which land is to be categorised are specified in the 'General Description' and 'Specific Description and Identification' columns of Table 1 Differential General Rates.

3.2.3 Minimum Differential General Rates

Council has applied the rate in the dollar and minimum differential general rate levy as indicated in *Schedule of Rates* Table 2. Minimum Differential General Rates are levied pursuant to section 77 of the *Local Government Regulation 2012*.

3.2.4 Objecting to a Differential General Rate Category

In accordance with section 90(2) of the *Local Government Regulation 2012* the only ground for objecting is that the owner considers the land should belong to a different rate category.

In accordance with section 90(3) of the *Local Government Regulation 2012* the owner may object by giving the local government an objection notice. Section 90(4) of the *Local Government Regulation 2012* details the form an objection notice should take. Sunshine Coast Regional Council will assess differential general rate objections submitted on an approved form.

Section 90(5) of the *Local Government Regulation 2012* specifies that the owner must give the objection notice within one of the following:

- (a) 30 days after the day when the rate notice was issued
- (b) a longer period that the local government allows.

Sunshine Coast Regional Council will only accept a differential general rate objection notice in the current financial year. Adjustment to rates and charges will only be done in exceptional circumstances for up to a maximum of twelve months prior to the current rating period in accordance with section 2.2.

In accordance with section 91(5) of the *Local Government Regulation 2012* if the Chief Executive Officer decides to change the rating category of the land, the rating category is taken to have been changed from the start of the period of the rate notice.

3.2.5 Principal Place of Residence Exceptions

Where a landowner makes an objection, who:

- (a) has a property that would, but for the provisions of this paragraph, be categorised in Differential General Rate Category 16, 17, 18, 19, 27 and 29.
- (b) is using the property to provide accommodation to a member of their immediate family, and
- (c) the family member being housed has special circumstances such as a physical or mental disability or safety and privacy concerns, or
- (d) in the case of a secondary dwelling, all dwellings are occupied by owners listed on the Title Deed.

The Sunshine Coast Regional Council may treat the property as their principal place of residence for the purposes of determining the Differential General Rate Category.

3.3 Discounts and Concessions

An early payment discount as mentioned in section 2.3 and council pensioner concessions as mentioned in section 2.4 will be applied to this rate for qualifying ratepayers.

3.4 Notices

Section 2.1 of this Revenue Statement sets out the council billing frequency and method that will be applied to this rate.

Table 1 - Differential General Rates

Category	General Description	Specific Description and Identification
1	This category will apply where the land is: a. used for <i>primary production purposes</i> , or has the potential <i>predominant use</i> by virtue of its improvements or activities conducted upon the land of <i>primary production purposes</i> ; and b. used for <i>non-residential purposes</i> , or has the potential <i>predominant use</i> by virtue of its improvements or activities conducted upon the land of <i>non-residential purposes</i> ; and c. characterised by one of the <i>land use codes</i> in the adjacent column detailing specific description and identification attributable to this category.	Subject to meeting the general description, land where a primary production concession is granted by the Department of Natural Resources, Mines and Energy in accordance with Chapter 2, Part 2, Division 5, Subdivision 2 of the Land Valuation Act 2010 and to which the following land use codes apply: 44 nursery garden centre 60 sheep grazing 61 sheep breeding 64 livestock grazing – breeding 65 livestock grazing – breeding and fattening 66 livestock grazing – fattening 67 goats 68 dairy cattle – quota milk 69 dairy cattle – non-quota milk 70 cream 71 oilseeds 73 grains 74 turf farm 75 sugar cane 76 tobacco 77 cotton 78 rice 79 orchard 80 tropical fruit 81 pineapple 82 vineyard 83 small crops and fodder irrigated 84 small crops & fodder non-irrigated 85 pigs

Table 1 - Differential General Rates

Category	General Description	Specific Description and Identification
		86 horses 87 poultry 88 forestry and logs 89 animals (special), boarding kennels/cattery 93 peanuts
2RN	This category will apply where the land is: a. used for <i>non-residential</i> purposes, or has the potential predominant use by virtue of its improvements or activities conducted upon the land of non- residential purposes; and b. characterise in the adjacent column detailing specific description and identification attributable to this category; and c. not included in category 4I, and d. located in a rural area as delineated on Map 2.	Subject to meeting the general description, land with a rateable value from \$0 to \$90,000, to which the following <i>land use codes</i> apply: 7 guest house/private hotel/hostel/bed and breakfast 8 <i>community title scheme</i> unit(s), not used for residential purposes or vacant land 9 group title multi dwelling not used for residential purposes or vacant land 10 combined multiple dwelling and shop 11 shop/office (single) with or without accommodation 12 shops – shopping group (more than 6 shops) 13 shops – shopping group (2 to 6 shops) 14 shops main retail 15 shop secondary retail drive-in shopping center 17 restaurant/fast food outlet 18 special tourist attraction 19 walkway/ramp 20 marina 21 car park 22 car park 23 retail warehouse 24 sales area 25 office(s) 26 funeral parlour 27 private hospital/convalescent home (medical care) 28 warehouse and bulk store transport terminal 30 service station 31 oil depot 32 wharf 33 builder's yard/contractor's yard 34 cold store/ice works 35 general industry 36 light industry 37 noxious/offensive industry 38 advertising – hoarding 39 harbour industry 41 child care centre 45 theatres/cinemas 46 drive-in theatres 47 licensed club 48 sports club/facilities

Table 1 - Differential General Rates

Category	General Description	Specific Description and Identification
		 49 caravan park 50 other club (non business) 52 cemetery 91 transformers/utility installation
2UN	This category will apply where the land is: a. used for <i>non-residential purposes</i> , or has the potential <i>predominant use</i> by virtue of its improvements or activities conducted upon the land of <i>non-residential purposes</i> ; and b. characterised by one of the <i>land use codes</i> in the adjacent column detailing specific description and identification attributable to this category; and c. not included in category 4I, and d. located in an <i>urban</i> area as delineated on Map 2.	52 cemetery
		46 drive-in theatres 47 licensed club 48 sports club/facilities 49 caravan park

Table 1 - Differential General Rates

Category	General Description	Specific Description and Identification
		50 other club (non business) 52 cemetery 91 transformers/utility installation
2R	This category will apply where the land is: a. used for <i>non-residential purposes</i> , or has the potential <i>predominant use</i> by virtue of its improvements or activities conducted upon the land of <i>non-residential purposes</i> ; and b. characterised by one of the <i>land use codes</i> in the adjacent column detailing specific description and identification attributable to this category; and c. not included in category 4l, and d. located in a <i>rural</i> area as delineated on Map 2.	Subject to meeting the general description, land with a rateable value from \$90,001 to \$175,000, to which the following land use codes apply: 7 guest house/private hotel/hostel/bed and breakfast 8 community title scheme unit(s), not used for residential purposes or vacant land group title multi dwelling not used for residential purposes or vacant land 10 combined multiple dwelling and shop 11 shop/office (single) with or without accommodation 12 shops – shopping group (more than 6 shops) 13 shops – shopping group (2 to 6 shops) 14 shops main retail 15 shop secondary retail 16 drive-in shopping center 17 restaurant/fast food outlet 18 special tourist attraction 19 walkway/ramp 20 marina 22 car park 23 retail warehouse 24 sales area 25 office(s) 26 funeral parlour 27 private hospital/convalescent home (medical care) 28 warehouse and bulk store 29 transport terminal 30 service station 31 oil depot 34 vharf 35 builder's yard/contractor's yard 36 cold store/ice works 37 general industry 38 advertising – hoarding 39 harbour industry 41 child care centre 42 hotel/tavern 34 motel 45 nursery/garden centre 46 theatres/cinemas 46 drive-in theatres 47 licensed club 48 sports club/facilities 49 caravan park 50 other club (non business)

Table 1 - Differential General Rates

Category	General Description	Specific Description and Identification
		52 cemetery 91 transformers/utility installation
2U	This category will apply where the land is: a. used for non-residential purposes, or has the potential predominant use by virtue of its improvements or activities conducted upon the land of non-residential purposes; and b. characterised by one of the land use codes in the adjacent column detailing specific description and identification attributable to this category; and c. not included in category 4I, and d. located in an urban area as delineated on Map 2.	Subject to meeting the general description, land with a rateable value from \$90,001 to \$175,000, to which the following <i>land use codes</i> apply: 7 guest house/private hotel/hostel/bed and breakfast 8 <i>community title scheme</i> unit(s), not used for residential purposes or vacant land group title multi dwelling not used for residential purposes or vacant land 10 combined multiple dwelling and shop shop/office (single) with or without accommodation 11 shops – shopping group (more than 6 shops) shops – shopping group (2 to 6 shops) 12 shops secondary retail drive-in shopping center restaurant/fast food outlet special tourist attraction 13 walkway/ramp marina car park retail warehouse sales area office(s) funeral parlour private hospital/convalescent home (medical care) 28 warehouse and bulk store transport terminal service station oil depot wharf builder's yard/contractor's yard cold store/ice works general industry light industry noxious/offensive industry advertising – hoarding harbour industry caravan park theatres/cinemas drive-in theatres licensed club sports club/facilities caravan park other club (non business) cemetery

Table 1 - Differential General Rates

Category	General Description	Specific Description and Identification
		91 transformers/utility installation
3R	This category will apply where the land is: a. used for <i>non-residential</i> purposes, or has the potential predominant use by virtue of its improvements or activities conducted upon the land of nonresidential purposes; and b. characterised by one of the land use codes in the adjacent column detailing specific description and identification attributable to this	-
	category; and	12 shops – shopping group (more than 6 shops) 13 shops – shopping group (2 to 6 shops) 14 shops main retail
	c. not included in category 4I, and d. located in a <i>rural</i> area as delineated on Map 2.	shops main retail shop secondary retail drive-in shopping center restaurant/fast food outlet special tourist attraction marina car park retail warehouse sales area ffice(s) funeral parlour rprivate hospital/convalescent home (medical care) warehouse and bulk store transport terminal service station iil depot wharf subulder's yard/contractor's yard cold store/ice works general industry light industry roxious/offensive industry advertising – hoarding harbour industry child care centre hotel/tavern motel nursery/garden centre theatres/cinemas drive-in theatres drive-in theatres find outlet
		 48 sports club/facilities 49 caravan park 50 other club (non business) 52 cemetery

Table 1 - Differential General Rates

Category	General Description	Specific Description and Identification
		91 transformers/utility installation
3U	This category will apply where the land is: a. used for <i>non-residential</i> purposes, or has the potential predominant use by virtue of its improvements or activities conducted upon the land of non-residential purposes; and b. characterised by one of the land use codes in the adjacent column detailing specific description and identification attributable to this category; and c. not included in category 4I, and d. located in an urban area as delineated on Map 2.	Subject to meeting the general description, land with a rateable value from \$175,001 to \$400,000, to which the following land use codes apply: guest house/private hotel/hostel/bed and breakfast community title scheme unit(s), not used for residential purposes or vacant land group title multi dwelling not used for residential purposes or vacant land combined multiple dwelling and shop shop /office (single) with or without accommodation shops – shopping group (more than 6 shops) shops – shopping group (2 to 6 shops) shops sain retail shop secondary retail drive-in shopping center restaurant/ fast food outlet special tourist attraction walkway/ramp marina car park retail warehouse sales area office(s) funeral parlour private hospital/convalescent home (medical care) warehouse and bulk store transport terminal service station oil depot wharf builder's yard/contractor's yard cold store/ice works general industry light industry noxious/offensive industry saidvertising – hoarding harbour industry child care centre hotel/tavern motel nursery/garden centre theatres/cinemas drive-in theatres (incense dub sports club/facilities caravan park other club (non business) cemetery transformers/utility installation

Table 1 - Differential General Rates

Category	General Description	Specific Description and Identification
4R	This category will apply where the land is: a. used for non-residential purposes, or has the potential predominant use by virtue of its improvements or activities conducted upon the land of non-residential purposes; and b. characterised by one of the land use codes in the adjacent column detailing specific description and identification attributable to this category; and c. not included in category 4I, and d. located in a rural area as delineated on Map 2.	Subject to meeting the general description, land with a rateable value greater than \$400,000, to which the following land use codes apply: guest house/private hotel/hostel/bed and breakfast community title scheme unit(s), not used for residential purposes or vacant land group title multi dwelling not used for residential purposes or vacant land combined multiple dwelling and shop shop/office (single) with or without accommodation shops – shopping group (more than 6 shops) shops – shopping group (ze to 6 shops) shops main retail shop secondary retail drive-in shopping center restaurant/ fast food outlet special tourist attraction walkway/ramp marina car park retail warehouse sales area office(s) funeral parlour private hospital/convalescent home (medical care) warehouse and bulk store transport terminal service station oil depot wharf builder's yard/contractor's yard cold store/ice works general industry ilight industry noxious/offensive industry advertising – hoarding harbour industry thelit care centre hotel/tavern motel nursery/garden centre theatres/cinemas drive-in theatres licensed club sports club/facilities caravan park other club (non business) cemetery transformers/utility installation

Table 1 - Differential General Rates

Category	General Description	Specific Description and Identification
4U	This category will apply where the land is: a. used for non-residential purposes, or has the potential predominant use by virtue of its improvements or activities conducted upon the land of non-residential purposes; and b. characterised by one of the land use codes in the adjacent column detailing specific description and identification attributable to this category; and c. not included in category 4I, and d. located in an urban area as delineated on Map 2.	Subject to meeting the general description, land with a rateable value greater than \$400,000, to which the following *Iand use codes* apply: 97

Table 1 - Differential General Rates

Category	General Description	Specific Description and Identification
41	This category will apply where the land is: a. used for <i>non-residential purposes</i> , or has the potential <i>predominant use</i> by virtue of its improvements or activities conducted upon the land of <i>non-residential purposes</i> ; and b. characterised by the specific description and identification in the adjacent column attributable to this category.	Subject to meeting the general description, land to which one of the following property numbers apply; property number 166386 Big Kart Track, property number 239029 The Big Pineapple, property number 120180 Nambour RSL (Returned and Services League), property number 43000 Sea Life Sunshine Coast, property number 29377 The Ginger Factory, property number 106063 Maroochy RSL (Returned and Services League), property number 220902 Caloundra RSL (Returned and Services League), property number 221819 Sunshine Coast Turf Club, property number 171510 Aussie World and The Pub, property number 223890 Pelican Waters Golf Club, property number 233443 Australia Zoo, property number 14232 Palmer Coolum Resort and property number 122307 Twin Waters Resort.
5	This category will apply where the land is: a. used for <i>non-residential purposes</i> , or has the potential <i>predominant use</i> by virtue of its improvements or activities conducted upon the land of <i>non-residential purposes</i> ; and b. characterised by one of the land use codes in the adjacent column detailing specific description and identification attributable to this category.	Subject to meeting the general description, land to which the following <i>land use codes</i> apply: 40 extractive industry.
6	Applies only where land does not fall within categories: 1, 2RN, 2UN, 2R, 2U, 3R, 3U, 4R, 4U, 4I, 5, 16, 16RT, 16UT, 17, 17RT, 17UT, 18, 18RT, 18UT, 19, 19RT, 19UT, 20, 21, 22, 23, 24, 25, 26, 27, 27RT, 27UT, 28, 29, 29RT, 29UT, 30 or 31.	Subject to meeting the general description, land with a rateable value from \$0 to \$310,000, has been included in this category.
7	Applies only where land does not fall within categories: 1, 2RN, 2UN, 2R, 2U, 3R, 3U, 4R, 4U, 4I, 5, 16, 16RT, 16UT, 17, 17RT, 17UT, 18, 18RT, 18UT, 19, 19RT, 19UT, 20, 21, 22, 23, 24, 25, 26, 27, 27RT, 27UT, 28, 29, 29RT, 29UT, 30 or 31.	Subject to meeting the general description, land with a rateable value from \$310,001 to \$500,000, has been included in this category.
8	Applies only where land does not fall within categories: 1, 2RN, 2UN, 2R, 2U, 3R, 3U, 4R, 4U, 4I, 5, 16, 16RT, 16UT, 17, 17RT,	Subject to meeting the general description, land with a rateable value from \$500,001 to \$615,000, has been included in this category.

Table 1 - Differential General Rates

Category	General Description	Specific Description and Identification
	17UT, 18, 18RT, 18UT, 19, 19RT, 19UT, 20, 21, 22, 23, 24, 25, 26, 27, 27RT, 27UT, 28, 29, 29RT, 29UT, 30 or 31.	
9	Applies only where land does not fall within categories: 1, 2RN, 2UN, 2R, 2U, 3R, 3U, 4R, 4U, 4I, 5, 16, 16RT, 16UT, 17, 17RT, 17UT, 18, 18RT, 18UT, 19, 19RT, 19UT, 20, 21, 22, 23, 24, 25, 26, 27, 27RT, 27UT, 28, 29, 29RT, 29UT, 30 or 31.	Subject to meeting the general criteria, land with a rateable value from \$615,001 to \$775,000, has been included in this category.
10	Applies only where land does not fall within categories: 1, 2RN, 2UN, 2R, 2U, 3R, 3U, 4R, 4U, 4I, 5, 16, 16RT, 16UT, 17, 17RT, 17UT, 18, 18RT, 18UT, 19, 19RT, 19UT, 20, 21, 22, 23, 24, 25, 26, 27, 27RT, 27UT, 28, 29, 29RT, 29UT, 30 or 31.	Subject to meeting the general description, land with a rateable value from \$775,001 to \$890,000, has been included in this category.
11	Applies only where land does not fall within categories: 1, 2RN, 2UN, 2R, 2U, 3R, 3U, 4R, 4U, 4I, 5, 16, 16RT, 16UT, 17, 17RT, 17UT, 18, 18RT, 18UT, 19, 19RT, 19UT, 20, 21, 22, 23, 24, 25, 26, 27, 27RT, 27UT, 28, 29, 29RT, 29UT, 30 or 31.	Subject to meeting the general description, land with a rateable value from \$890,001 to \$1,008,000, has been included in this category.
12	Applies only where land does not fall within categories: 1, 2RN, 2UN, 2R, 2U, 3R, 3U, 4R, 4U, 4I, 5, 16, 16RT, 16UT, 17, 17RT, 17UT, 18, 18RT, 18UT, 19, 19RT, 19UT, 20, 21, 22, 23, 24, 25, 26, 27, 27RT, 27UT, 28, 29, 29RT, 29UT, 30 or 31.	Subject to meeting the general description, land with a rateable value from \$1,008,001 to \$1,220,000, has been included in this category.
13	Applies only where land does not fall within categories: 1, 2RN, 2UN, 2R, 2U, 3R, 3U, 4R, 4U, 4I, 5, 16, 16RT, 16UT, 17, 17RT, 17UT, 18, 18RT, 18UT, 19, 19RT, 19UT, 20, 21, 22, 23, 24, 25, 26, 27, 27RT, 27UT, 28, 29, 29RT, 29UT, 30 or 31.	Subject to meeting the general description, land with a rateable value from \$1,220,001 to \$1,540,000, has been included in this category.
14	Applies only where land does not fall within categories: 1, 2RN, 2UN, 2R, 2U, 3R, 3U, 4R, 4U, 4I, 5, 16, 16RT, 16UT, 17, 17RT,	Subject to meeting the general description, land with a rateable value from \$1,540,001 to \$2,728,000, has been included in this category.

Table 1 - Differential General Rates

Category	General Description	Specific Description and Identification
	17UT, 18, 18RT, 18UT, 19, 19RT, 19UT, 20, 21, 22, 23, 24, 25, 26, 27, 27RT, 27UT, 28, 29, 29RT, 29UT, 30 or 31.	
15	Applies only where land does not fall within categories: 1, 2RN, 2UN, 2R, 2U, 3R, 3U, 4R, 4U, 4I, 5, 16, 16RT, 16UT, 17, 17RT, 17UT, 18, 18RT, 18UT, 19, 19RT, 19UT, 20, 21, 22, 23, 24, 25, 26, 27, 27RT, 27UT, 28, 29, 29RT, 29UT, 30 or 31.	Subject to meeting the general description, land with a rateable value over \$2,728,000, has been included in this category.
16	This category will apply where the land is: a. used for <i>residential purposes</i> , or has the potential <i>predominant use</i> by virtue of its improvements or activities conducted upon the land of <i>residential purposes</i> ; and b. characterised by one of the <i>land use codes</i> in the adjacent column detailing specific description and identification attributable to this category and does <i>not</i> fall into category 16RT or 16UT.	Subject to meeting the general description, land with a rateable value from \$0 to \$468,000, to which the following land use codes apply: 02 single dwelling, not used as a principal place of residence 03 multi dwelling (dual occupancy, secondary dwelling or flats) 05 large homesite - dwelling, not used as a principal place of residence 09 group title multi or single dwelling, not used as a principal place of residence
16RT	This category will apply where the land is: a. used for <i>residential purposes</i> , or has the potential <i>predominant use</i> by virtue of its improvements or activities conducted upon the land of <i>residential purposes</i> ; and b. characterised by one of the <i>land use codes</i> in the adjacent column detailing specific description and identification attributable to this category; and c. is defined as <i>transitory accommodation</i> ; and d. located in a <i>rural</i> area as delineated on Map 2.	Subject to meeting the general description, land with a rateable value from \$0 to \$468,000, to which the following land use codes apply: 02 single dwelling 03 multi dwelling (dual occupancy, secondary dwelling or flats) 05 large homesite - dwelling 09 group title single dwelling
16UT	This category will apply where the land is: a. used for <i>residential purposes</i> , or has the potential <i>predominant use</i> by virtue of its improvements or activities conducted upon the land of <i>residential purposes</i> ; and	Subject to meeting the general description, land with a rateable value from \$0 to \$468,000, to which the following land use codes apply: 02 single dwelling 03 multi dwelling (dual occupancy, secondary dwelling or flats) 05 large homesite - dwelling

Table 1 - Differential General Rates

	b. characterised by one of the <i>land</i> use codes in the adjacent column	09 group title single dwelling
	detailing specific description and identification attributable to this category; and	
	 c. is defined as <i>transitory</i> accommodation; and 	
	d. located in an <i>urban</i> area as delineated on Map 2.	
17	This category will apply where the land is: a. used for <i>residential purposes</i> , or has the potential <i>predominant use</i> by virtue of its improvements or activities conducted upon the land of <i>residential purposes</i> ; and b. characterised by one of the <i>land use codes</i> in the adjacent column	Subject to meeting the general description, land with a rateable value from \$468,001 to \$560,000, to which the following land use codes apply: 02 single dwelling, not used as a principal place of residence 03 multi dwelling (dual occupancy, secondary dwelling or flats) 05 large homesite - dwelling, not used as a principal place of residence
	detailing specific description and identification attributable to this category and does not fall into category 17RT or 17UT.	09 group title single dwelling, not used as a principal place of residence
17RT	This category will apply where the land is: a. used for <i>residential purposes</i> , or has the potential <i>predominant use</i> by virtue of its improvements or activities conducted upon the land of <i>residential purposes</i> ; and	Subject to meeting the general description, land with a rateable value from \$468,001 to \$560,000, to which the following land use codes apply: 02 single dwelling 03 multi dwelling (dual occupancy, secondary dwelling or flats) 05 large homesite - dwelling
	 b. characterised by one of the <i>land use codes</i> in the adjacent column detailing specific description and identification attributable to this category; and c. is defined as <i>transitory</i> 	09 group title single dwelling
	accommodation; and	
	d. located in a <i>rural</i> area as delineated on Map 2.	
17UT	This category will apply where the land is: a. used for <i>residential purposes</i> , or has the potential <i>predominant use</i> by virtue of its improvements or activities conducted upon the land of <i>residential purposes</i> ; and b. characterised by one of the <i>land</i>	Subject to meeting the general description, land with a rateable value from \$468,001 to \$560,000, to which the following land use codes apply: 02 single dwelling 03 multi dwelling (dual occupancy, secondary dwelling or flats) 05 large homesite - dwelling 09 group title single dwelling

Table 1 - Differential General Rates

Category	General Description	Specific Description and Identification
	detailing specific description and identification attributable to this category; and	
	 c. is defined as transitory accommodation; 	
	 d. located in an <i>urban</i> area as delineated on Map 2. 	
18	This category will apply where the land is: a. used for residential purposes , or	Subject to meeting the general description, land with a rateable value from \$560,001 to \$835,000, to which the following land use codes apply:
	has the potential predominant use by virtue of its improvements or activities conducted upon the land of residential purposes ; and	 o2 single dwelling, not used as a principal place of residence o3 multi dwelling (dual occupancy, secondary
	b. characterised by one of the <i>land</i> use codes in the adjacent column detailing specific description and identification attributable to this category and does not fall into category 18RT or 18UT.	dwelling or flats) 05 large homesite - dwelling, not used as a principal place of residence 09 group title single dwelling, not used as a principal place of residence
18RT	This category will apply where the land is: a. used for residential purposes, or has the potential predominant use by virtue of its improvements or activities conducted upon the land of residential purposes; and b. characterised by one of the land use codes in the adjacent column detailing specific description and identification attributable to this category; and c. is defined as transitory accommodation; and d. located in a rural area as delineated on Map 2.	Subject to meeting the general description, land with a rateable value from \$560,001 to \$835,000, to which the following land use codes apply: 02 single dwelling 03 multi dwelling (dual occupancy, secondary dwelling or flats) 05 large homesite - dwelling 09 group title single dwelling
18UT	This category will apply where the land is: a. used for <i>residential purposes</i> , or has the potential <i>predominant use</i> by virtue of its improvements or activities conducted upon the land of <i>residential purposes</i> ; and b. characterised by one of the <i>land use codes</i> in the adjacent column detailing specific description and identification attributable to this category; and	Subject to meeting the general description, land with a rateable value from \$560,001 to \$835,000, to which the following land use codes apply: 02 single dwelling 03 multi dwelling (dual occupancy, secondary dwelling or flats) 05 large homesite - dwelling 09 group title single dwelling

Table 1 - Differential General Rates

Category	General Description	Specific Description and Identification
	c. is defined as <i>transitory accommodation</i> ; and d. located in an <i>urban</i> area as defined in Map 2.	
19	This category will apply where the land is: a. used for <i>residential purposes</i> , or has the potential <i>predominant use</i> by virtue of its improvements or activities conducted upon the land of <i>residential purposes</i> ; and b. characterised by one of the <i>land use codes</i> in the adjacent column detailing specific description and identification attributable to this	Subject to meeting the general description, land with a rateable value over \$835,000, to which the following land use codes apply: 02 single dwelling, not used as a principal place of residence 03 multi dwelling (dual occupancy, secondary dwelling or flats) 05 large homesite - dwelling, not used as a principal place of residence 09 group title single dwelling, not used as a principal place of residence
19RT	category and does not fall into category 19RT or 19UT. This category will apply where the land is: a. used for <i>residential purposes</i> , or has the potential <i>predominant use</i> by virtue of its improvements or activities conducted upon the land of <i>residential purposes</i> ; and b. characterised by one of the <i>land use codes</i> in the adjacent column detailing specific description and identification attributable to this category; and c. is defined as <i>transitory accommodation</i> ; and d. located in a <i>rural</i> area as delineated on Map 2.	Subject to meeting the general description, land with a rateable value over \$835,000, to which the following land use codes apply: 02 single dwelling 03 multi dwelling (dual occupancy, secondary dwelling or flats) 05 large homesite - dwelling 09 group title single dwelling
19UT	This category will apply where the land is: a. used for <i>residential purposes</i> , or has the potential <i>predominant use</i> by virtue of its improvements or activities conducted upon the land of <i>residential purposes</i> ; and b. characterised by one of the <i>land use codes</i> in the adjacent column detailing specific description and identification attributable to this category; and c. is defined as <i>transitory accommodation</i> ; and	Subject to meeting the general description, land with a rateable value over \$835,000, to which the following land use codes apply: 02 single dwelling 03 multi dwelling (dual occupancy, secondary dwelling or flats) 05 large homesite - dwelling 09 group title single dwelling

Table 1 - Differential General Rates

Category	General Description	Specific Description and Identification
	d. located in an <i>urban</i> area as delineated on Map 2.	
20	This category will apply where one or more parcels of land that is valued together and is vacant land with a total area greater than 1500 square metres.	Subject to meeting the general description, land where the area is greater than 1500 square metres and the rateable value is greater than \$1 million, to which the following <i>land use codes</i> apply: 01 vacant urban land 04 large homesite - vacant 06 outbuildings
21	This category will apply where the land is: a. classified by council to be subject	
	to a Stock Grazing Permit; b. classified by council to be a Pump Station; or c. classified by council to be a small	
	lot or strata garage less than 20 square metres.	
22	This category will apply where the land is: a. subject to Chapter 2, Part 2, Division 5, Subdivision 3 of the Land Valuation Act 2010; and b. characterised by one of the <i>land use codes</i> in the adjacent column detailing specific description and identification attributable to this	Subject to meeting the general description, land to which the following <i>land use codes</i> apply: 72 vacant land – valuation discounted subdivided land.
23	category. This category will apply where the land is: a. used for <i>retirement village</i> purposes, or has the potential predominant use by virtue of its improvements or activities conducted upon the land; and b. characterised by one of the land use codes in the adjacent column detailing specific description and identification attributable to this category.	Subject to meeting the general description, land to which the following <i>land use codes</i> apply: 21 retirement village, aged people home (non-medical care or mixed medical and non-medical care).

Table 1 - Differential General Rates

Category	General Description	Specific Description and Identification
24	This category will apply where the land is: a. used for <i>shopping centre</i> purposes, or has the potential predominant use by virtue of its improvements or activities conducted upon the land of shopping centre purposes; and b. characterised by one of the land use codes in the adjacent column detailing specific description and identification attributable to this category.	Subject to meeting the general description, land where the rateable value is from \$3 million to \$10 million, to which the following <i>land use codes</i> apply: 14 shops main retail 15 shop (secondary retail) 16 drive-in shopping centre 23 retail warehouse
25	This category will apply where the land is: a. used for <i>shopping centre</i> purposes, or has the potential predominant use by virtue of its improvements or activities conducted upon the land of shopping centre purposes; and b. characterised by one of the land use codes in the adjacent column detailing specific description and identification attributable to this category.	Subject to meeting the general description, land where the rateable value is over \$10 million, to which the following <i>land use codes</i> apply: 14 shops main retail 15 shop (secondary retail) 16 drive-in shopping centre 23 retail warehouse which does not fall into category 26.
26	This category will apply where the land is: a. used for shopping centre purposes, or has the potential predominant use by virtue of its improvements or activities conducted upon the land of shopping centre purposes; and b. characterised by one of the land use codes in the adjacent column detailing specific description and identification attributable to this category.	Subject to meeting the general description, land in Maroochydore where the rateable value is over \$45 million, to which the following <i>land use codes</i> apply: 16 drive-in shopping centre

Table 1 - Differential General Rates

Category	General Description	Specific Description and Identification
27	This category will apply where the land is:	Subject to meeting the general description, land to which the following <i>land use codes</i> apply:
	 a. used for residential purposes, or has the potential predominant use by virtue of its improvements 	08 community title scheme with a high-rise unit not used as a principal place of residence.
	or activities conducted upon the land of <i>residential purposes</i> ; and	09 group title multi dwelling with a high-rise unit not used as a principal place of residence
	b. characterised by one of the <i>land use codes</i> in the adjacent column detailing specific description and identification attributable to this category and does not fall into category 27RT or 27UT.	
27RT	This category will apply where the land is:	Subject to meeting the general description, land to which the following <i>land use codes</i> apply:
	 a. used for residential purposes, or has the potential predominant 	08 community title scheme with a high-rise unit
	use by virtue of its improvements or activities conducted upon the land of residential purposes; and	09 group title multi dwelling with a high-rise unit
	 b. characterised by one of the <i>land use codes</i> in the adjacent column detailing specific description and identification attributable to this category; and 	
	 c. is defined as <i>transitory</i> accommodation; and 	
	d. located in a <i>rural</i> area as delineated on Map 2.	
27UT	This category will apply where the land is:	Subject to meeting the general description, land to which the following <i>land use codes</i> apply:
	 a. used for residential purposes, or has the potential predominant 	08 community title scheme with a high-rise unit
	use by virtue of its improvements or activities conducted upon the land of residential purposes; and	09 group title multi dwelling with a high-rise unit
	 b. characterised by one of the <i>land use codes</i> in the adjacent column detailing specific description and identification attributable to this category; and 	
	c. is defined as <i>transitory</i> accommodation; and	
	d. located in an <i>urban</i> area as delineated on Map 2.	

Table 1 - Differential General Rates

Category	General Description	Specific Description and Identification
28	This category will apply where the land is:	Subject to meeting the general description, land to which the following <i>land use codes</i> apply:
	 a. used for residential purposes, or has the potential predominant use by virtue of its improvements 	08 community title scheme with a high-rise unit used as a principal place of residence.
	or activities conducted upon the land of <i>residential purposes</i> ; and	09 group title multi dwelling with a high-rise unit used as a principal place of residence .
	 b. characterised by one of the <i>land use codes</i> in the adjacent column detailing specific description and identification attributable to this category. 	
29	This category will apply where the land is:	Subject to meeting the general description, land to which the following <i>land use codes</i> apply:
	a. used for residential purposes , or has the potential predominant	08 community title scheme with a low-rise unit not used as a principal place of residence.
	use by virtue of its improvements or activities conducted upon the land of residential purposes; and	09 group title multi dwelling with a low-rise unit not used as a principal place of residence.
	b. characterised by one of the <i>land use codes</i> in the adjacent column detailing specific description and identification attributable to this category and does not fall into category 29RT or 29UT.	
29RT	This category will apply where the land is:	Subject to meeting the general description, land to which the following <i>land use codes</i> apply:
	a. used for <i>residential purposes</i> , or	08 community title scheme with a low-rise unit
	has the potential <i>predominant use</i> by virtue of its improvements or activities conducted upon the land of <i>residential purposes</i> ; and	09 group title multi dwelling with a low-rise unit
	 b. characterised by one of the <i>land use codes</i> in the adjacent column detailing specific description and identification attributable to this category; and 	
	 c. is defined as <i>transitory</i> accommodation; 	
	d. located in a <i>rural</i> area as delineated on Map 2.	

Table 1 - Differential General Rates

Category	General Description	Specific Description and Identification	
29UT	This category will apply where the land is:	Subject to meeting the general description, land to which the following <i>land use codes</i> apply:	
	 a. used for residential purposes, or has the potential predominant use by virtue of its improvements or activities conducted upon the land of residential purposes; and 	08 community title scheme with a low-rise unit 09 group title multi dwelling with a low-rise unit	
	 b. characterised by one of the <i>land use codes</i> in the adjacent column detailing specific description and identification attributable to this category; and 		
	 c. is defined as <i>transitory</i> accommodation; and 		
	 d. located in an <i>urban</i> area as delineated on Map 2. 		
30	This category will apply where the land is:	Subject to meeting the general description, land to which the following <i>land use codes</i> apply:	
	 a. used for residential purposes, or has the potential predominant use by virtue of its improvements or activities conducted upon the land of residential purposes; and 	 08 community title scheme with a low-rise unit used as a principal place of residence. 09 group title multi dwelling with a low-rise unit used as a principal place of residence. 	
	b. characterised by one of the <i>land use codes</i> in the adjacent column detailing specific description and identification attributable to this category.		
31	This category will apply where the land is:	Subject to meeting the general description, land to which the following <i>land use codes</i> apply:	
	 a. used for other significant industry or <i>non-residential purposes</i>; and b. characterised by one of the <i>land use codes</i> in the adjacent column detailing specific description and identification attributable to this category. 	100 Sunshine Coast Airport, Sunshine Coast Airport Precinct	

Table 2 - Schedule of Rates

	Category	Differential General Rate cents in dollar	Minimum Differential General Rate
1	Agricultural	0.4414	\$1,243.20
2RN	Rural Commercial & Industrial - \$0 to \$90,000 RV	1.5084	\$1,351
2UN	Urban Commercial & Industrial - \$0 to \$90,000 RV	1.5084	\$1,351
2R	Rural Commercial & Industrial - \$90,001 to \$175,000 RV	0.9872	\$1,358
2U	Urban Commercial & Industrial - \$90,001 to \$175,000 RV	1.0444	\$1,358
3R	Rural Commercial & Industrial - \$175,001 to \$400,000 RV	0.8835	\$1,728
3U	Urban Commercial & Industrial - \$175,001 to \$400,000 RV	0.9026	\$1,828
4R	Rural Commercial & Industrial - over \$400,000 RV	0.8795	\$3,535
4U	Urban Commercial & Industrial - over \$400,000 RV	0.9029	\$3,621
41	Other Commercial & Industrial	1.0480	\$8,961
5	Extractive Industries	0.7692	\$1,823
6	Residential/Vacant Land/Other - \$0 to \$310,000 RV	0.4279	\$1,243.20
7	Residential/Vacant Land/Other - \$310,001 to \$500,000 RV	0.3796	\$1,327
8	Residential/Vacant Land/Other - \$500,001 to \$615,000 RV	0.3682	\$1,898
9	Residential/Vacant Land/Other - \$615,001 to \$775,000 RV	0.3654	\$2,265
10	Residential/Vacant Land/Other - \$775,001 to \$890,000 RV	0.3575	\$2,833
11	Residential/Vacant Land/Other - \$890,001 to \$1,008,000 RV	0.3593	\$3,198
12	Residential/Vacant Land/Other - \$1,008,001 to \$1,220,000RV	0.3466	\$3,622
13	Residential/Vacant Land/Other - \$1,220,001 to \$1,540,000RV	0.3253	\$4,229
14	Residential/Vacant Land/Other - \$1,540,001 to \$2,728,000RV	0.2991	\$5,010
15	Residential/Vacant Land/Other - over \$2,728,000 RV	0.3423	\$9,348
16	Residential - Not Principal Place of Residence/Multi Dwelling - \$0 to \$468,000 RV	0.4696	\$1,494
16RT	Residential - Rural Transitory Accommodation - \$0 to \$468,000 RV	0.7178	\$1,919
16UT	Residential - Urban Transitory Accommodation - \$0 to \$468,000 RV	0.7682	\$1,642
17	Residential - Not Principal Place of Residence/Multi Dwelling - \$468,001 to \$560,000 RV	0.4633	\$2,198
17RT	Residential - Rural Transitory Accommodation - \$468,001 to \$560,000 RV	0.6222	\$3,360
17UT	Residential - Urban Transitory Accommodation - \$468,001 to \$560,000 RV	0.7236	\$3,596
18	Residential - Not Principal Place of Residence/Multi Dwelling - \$560,001 to \$835,000 RV	0.4571	\$2,595

18RT	Residential - Rural Transitory Accommodation - \$560,001 to \$835,000 RV	0.6767	\$3,985
18UT	Residential - Urban Transitory Accommodation - \$560,001 to \$835,000 RV	0.7084	\$4,053
19	Residential - Not Principal Place of Residence/Multi Dwelling - over \$835,000 RV	0.4462	\$3,817
19RT	Residential - Rural Transitory Accommodation - over \$835,000 RV	0.4930	\$5,651
19UT	Residential - Urban Transitory Accommodation - over \$835,000 RV	0.7174	\$6,019
20	Vacant Land with a rateable value over \$1 million and total area greater than 1500 square metres	0.7713	\$8,169
21	Stock Grazing Permits, Pump Stations and small lots less than 20 square metres	0.5824	\$184
22	Land which is subject to Chapter 2, Part 2, Division 5, Subdivision 3 of the Land Valuation Act 2010	0.2353	No Min.
23	Retirement Villages & Nursing Homes	0.6590	\$1,243.20
24	Shopping Centres - \$3 million to \$10 million RV	1.3390	\$47,002
25	Shopping Centres - over \$10 million RV not in Category 26	1.5646	\$159,500
26	Shopping Centres - Maroochydore over \$45 million RV	2.6871	\$1866,510
27	High-rise Units - Not Principal Place of Residence	1.1041	\$2,304
27RT	High-rise Units - Rural Transitory Accommodation	1.5458	\$2,430
27UT	High-rise Units - Urban Transitory Accommodation	1.5888	\$2,526
28	High-rise Units - Principal Place of Residence	1.0310	\$1,909
29	Low-rise Units - Not Principal Place of Residence	0.7599	\$1,494
29RT	Low-rise Units - Rural Transitory Accommodation	0.9593	\$1,584
29UT	Low-rise Units - Urban Transitory Accommodation	1.2145	\$1,617
30	Low-rise Units - Principal Place of Residence	0.6381	\$1,243.20
31	Other Significant Commercial & Industrial	0.2719	No Min.

Where two or more concurrent valuations have been issued affecting a property which consists of one block of land, and, as a result, two or more rate assessments will apply to the subject property, such assessments will be levied in such a manner that the minimum differential general rate will apply only to the combined total of the rateable valuations for the subject properfty.

4. SPECIAL RATES AND CHARGES

4.1 Montville Beautification Levy

4.1.1 Basis of Rate

Special rates and charges are to be levied under section 94(1)(b)(i) of the Local Government Act 2009. The Montville Town Centre Beautification and Improvement Project Overall Plan is included as Appendix 1.

4.1.2 Rate to Apply

The applicable rate for the financial year ended 30 June 2020 will be 0.1109 cents in the dollar of rateable valuation with a minimum of \$264 per annum as adopted in the 2019/20 budget. The rate so made will be applied to all rateable properties within the benefited area delineated on the map in *Appendix 1*, being properties on Main Street between Western Avenue and Hoffman Close, Montville. These properties are in the Montville Town Centre Beautification and Improvement Project.

4.1.3 Basis of Charge Calculation

Council considers that the rateable land described above or its occupier specially benefits or will specially benefit, or has or will have special access to, the service, facility or activity supplied or provided through:

- the provision of the works for, and/or works for access to the Montville Town Centre, including cleaning;
- managing, operating, promoting and developing the Montville Town Centre Beautification and Improvement Project undertaken or proposed to be undertaken by the council.

4.1.4 Discounts and Concessions

An early payment discount as mentioned in section 2.3 and council pensioner concessions as mentioned in section 2.4 will NOT be applied to this rate.

4.1.5 Notices

Sections 2.1 and 2.2 of this Revenue Statement sets out the council billing frequency and method that will be applied to this rate.

4.2 Twin Waters Maintenance Charge

4.2.1 Basis of Charge

Special rates and charges are to bfprovisions of the deferment

e levied under section 94(1)(b)(i) of the *Local Government Act* 2009. The *Twin Waters Maintenance Overall Plan* is included as *Appendix 2*.

4.2.2 Charge to Apply

The applicable charges for the financial year ended 30 June 2020 will be as follows:

Details	Amount
Living Choice Twin Waters Retirement Village (Property number 89200)	\$1175
All other properties	\$113

The charges so made will be applied to all rateable properties within the benefited area delineated on the map in *Appendix 2*, including lots created pursuant to the *Body Corporate and*

Community Management Act 1997, the Mixed Use Development Act 1993 or similar strata legislation.

4.2.3 Basis of Charge Calculation

Council considers that the rateable land described above or its occupier specially benefits or will specially benefit from, or has or will have special access to, the service, facility or activity supplied or provided through the provision of landscaping and maintenance services in the *Twin Waters Maintenance Benefit Area*.

4.2.4 Discounts and Concessions

An early payment discount as shown in section 2.3 and council pensioner concessions as shown in section 2.4 will NOT be applied to this charge.

4.2.5 Notices

Sections 2.1 and 2.2 of this Revenue Statement sets out the council billing frequency and method that will be applied to this charge.

4.3 Rural Fire Charge

Subject to any change necessitated by the change in State Government legislation the following will apply.

4.3.1 Basis of Charge

Special rates and charges are to be levied under section 94(1)(b)(i) of the *Local Government Act* 2009. The Rural Fire Charge is levied for the purpose of assisting the Rural Fire Boards in the areas where the charge is applied with the operations, maintenance and provision of buildings, land and/or equipment for those Rural Fire Boards. The *Rural Fire Charge Overall Plan* is included as *Appendix* 3. All funds raised from this special charge are forwarded to the Rural Fire Brigade Group. Council considers that in the areas where the charge is applied, detailed below, the rateable land or its occupier, specially benefits or will specially benefit, or has or will have special access to, the service, facility or activity supplied.

4.3.2 Charge to Apply

The land to which this charge is to be applied is identified by the Gazetted Rural Fire Board area maps for each particular Rural Fire Board area. All such lands are deemed to benefit from this charge as a result of the Rural Fire Board operating in the area. Properties which fall within the boundaries of two Rural Fire Boards will only be levied a charge for one Rural Fire Board. Such charges will apply to all rateable properties within the Rural Fire Board areas which are listed in the table at 4.3.4 except for the exclusions as listed below.

4.3.3 Exclusions

That land which is both:

- owned or otherwise under the control of the council but not leased; <u>OR</u> that land which is specifically excluded from the provision of such a service by council; and
- within the Emergency Management Levy Classes A to D (as per Schedule 1 Fire and Rescue Service Regulation 2011).

4.3.4 Basis of Charge Calculation

The charge will be a set charge per rateable property within the Rural Fire Board area.

Rural Fire Charge

Rural Fire Board Area	Annual Charge
Belli Park	\$25

Rural Fire Board Area	Annual Charge
Bli Bli & District	\$25
Conondale	\$25
Beerwah & District	\$25
Crystal Waters Village	\$25
Doonan	\$25
Eudlo	\$25
Eumundi	\$25
Glasshouse Mountains	\$25
Ilkley & District	\$25
Image Flat/Cooloolabin	\$25
Keils Mountain	\$25
Kenilworth	\$25
Kureelpa	\$25
Landsborough	\$25
Maleny & District	\$25
Mapleton	\$25
Maroochy River	\$25
Montville	\$25
Obi Obi	\$25
Palmwoods	\$25
Peachester	\$25
Starlight	\$25
Valdora/Yandina Creek	\$25
Verrierdale	\$25
West Woombye	\$25
Yandina/North Arm	\$25

4.3.5 Discounts and Concessions

An early payment discount as shown in section 2.3 and council pensioner concessions as shown in section 2.4 will NOT be applied to this charge.

4.3.6 Notices

Sections 2.1 and 2.2 of this Revenue Statement sets out the council billing frequency and method that will be applied to this charge.

4.4 Brightwater Estate Landscaping Charge

4.4.1 Basis of Charge

Special rates and charges are to be levied under section 94(1)(b)(i) of the Local Government Act 2009. The Brightwater Estate Landscaping Overall Plan is included as Appendix 4.

4.4.2 Charge to Apply

The applicable charge for the full financial year ended 30 June 2020 will be as follows:

Details	Amount
Brightwater Shopping Centre (Property number 232054)	\$3670
Brightwater Hotel (Property number 232595)	\$1835
All other properties	\$141

The charges so made will be applied to all rateable properties within the benefited area delineated on the map in *Appendix 4*, pro-rata and commencing two years after the lot was registered.

4.4.3 Basis of Charge Calculation

Council considers that the rateable land described above or its occupier specially benefits or will specially benefit, or has or will have special access to, the service, facility or activity supplied or provided through the provision of landscaping and maintenance services in the *Brightwater Estate Benefit Area*.

4.4.4 Discounts and Concessions

An early payment discount as shown in section 2.3 and council pensioner concessions as shown in section 2.4 will NOT be applied to this charge.

4.4.5 Notices

Sections 2.1 and 2.2 of this Revenue Statement sets out the council billing frequency and method that will be applied to this charge.

4.5 Sunshine Cove Maintenance Charge

4.5.1 Basis of Charge

Special rates and charges are to be levied under section 94(1)(b)(i) of the Local Government Act 2009. The Sunshine Cove Maintenance Overall Plan is included as Appendix 5.

4.5.2 Charge to Apply

The applicable charges for the financial year ended 30 June 2020 will be as follows:

Details	Amount
Sunshine Cove Retirement Village (future)	\$1158
All other properties	\$132

The charges so made will be applied to all rateable properties within the benefited area delineated on the map in *Appendix 5*, including lots created pursuant to the *Body Corporate and Community Management Act 1997*, the *Mixed Use Development Act 1993* and similar strata title legislation.

4.5.3 Basis of Charge Calculation

Council considers that the rateable land described above or its occupier specially benefits or will specially benefit, or has or will have special access to, the service, facility or activity supplied or provided through the provision of landscaping and maintenance services in the *Sunshine Cove Benefit Area*.

4.5.4 Discounts and Concessions

An early payment discount as shown in section 2.3 and council pensioner concessions as shown in section 2.4 will NOT be applied to this charge.

4.5.5 Notices

Sections 2.1 and 2.2 of this Revenue Statement sets out the council billing frequency and method that will be applied to this charge.

4.6 Mooloolah Island Maintenance Charge

4.6.1 Basis of Charge

Special rates and charges are to be levied under section 94(1)(b)(i) of the Local Government Act 2009. The Mooloolah Island Maintenance Overall Plan is included as Appendix 6.

4.6.2 Charge to Apply

The applicable charge for the full financial year ended 30 June 2020 will be \$154 per rateable property. The charges so made will be applied to all rateable properties within the benefited area delineated on the map in *Appendix 6*, including lots created pursuant to the *Body Corporate and Community Management Act 1997, the Mixed Use Development Act 1993* and similar strata title legislation.

4.6.3 Basis of Charge Calculation

Council considers that the rateable land described above or its occupier specially benefits or will specially benefit, or has or will have special access to, the service, facility or activity supplied or provided through the provision of above normal standard maintenance of streetscapes in the *Mooloolah Island Maintenance Benefit Area.*

4.6.4 Discounts and Concessions

An early payment discount as shown in section 2.3 and council pensioner concessions as shown in section 2.4 will NOT be applied to this charge.

4.6.5 Notices

Sections 2.1 and 2.2 of this Revenue Statement sets out the council billing frequency and method that will be applied to this charge.

5. UTILITY CHARGES

5.1 Waste Management Charge

5.1.1 Basis of utility charge

Utility charges for waste management, including cleansing and waste removal activities, are levied pursuant to section 94(1)(b)(ii) of the *Local Government Act 2009* for the purpose of defraying the costs of operating, maintaining and managing the collection and disposal of waste from all lands and premises in council's local government area.

5.1.2 Charge to apply

Charges, in accordance with section 5.1.9 or 5.1.10 shall apply to all lands and/or premises within the local government area of council where waste collection services are, or can be, made available.

If premises are in an area designated by council as an area in which council will conduct general waste or green waste collection, council will determine, having regard to the nature and volume of the general waste produced as a result of the ordinary use or occupation of the premises:

- (a) the number of standard general waste containers to be supplied to the premises; and
- (b) the size and type of each standard general waste container; and
- (c) the nature of the general waste to be stored in each standard general waste container, for example, whether the standard general waste container is to be set aside for the storage of:
 - (i) commercial waste; or
 - (ii) domestic waste; or
 - (iii) recyclable waste (but excluding green waste); or
 - (iv) recyclable waste (but limited to green waste); and
- (d) how often council will arrange for the collection of general waste from each standard general waste container supplied to the premises.

For the avoidance of doubt, in making a determination, from time to time, council is not obliged to have regard to:

- (a) the extent to which the owner or occupier of the premises elects to utilise, for the storage of general waste, 1 or more of the standard general waste containers supplied to the premises for, or on behalf of, council; or
- (b) the extent to which the owner or occupier of the premises elects to utilise, for the storage of general waste, 1 or more containers, other than standard general waste containers supplied to the premises for, or on behalf of, council.

Council delegates, to the Chief Executive Officer of council, the power to make a determination, having regard to the nature and volume of general waste produced as a result of the ordinary use or occupation of premises, about each of the following:

- (a) the number of standard general waste containers to be supplied to the premises; and
- (b) the size and type of each standard general waste container to be supplied to the premises; and

- (c) the nature of the general waste to be stored in each standard general waste container supplied to the premises; and
- (d) how often council will arrange for the collection of general waste from each standard general waste container supplied to the premises.

5.1.3 Inclusions

Domestic premises

If domestic premises are in an area designated by council as an area in which council will conduct general waste or green waste collection, council may, having regard to the nature and volume of the domestic waste and recyclable waste produced as a result of the ordinary use or occupation of the domestic premises:

- (c) require the supply and servicing of waste containers, at a frequency considered necessary by council, but in any event not less frequently than the following:
 - (i) one 140 litre waste container for the collection of domestic waste from the domestic premises serviced weekly and one 240 litre waste container for the collection of recyclable waste from the domestic premises serviced fortnightly; or
 - (ii) one 140 litre waste container for the collection of domestic waste from the domestic premises serviced weekly and one 360 litre waste container for the collection of recyclable waste from the domestic premises serviced fortnightly; or
 - (iii) one 240 litre waste container for the collection of domestic waste from the domestic premises serviced weekly and one 240 litre waste container for the collection of recyclable waste from the domestic premises serviced fortnightly; or
 - (iv) one 240 litre waste container for the collection of domestic waste from the domestic premises serviced weekly and one 360 litre waste container for the collection of recyclable waste from the domestic premises serviced fortnightly
 - (v) if 2 or more domestic premises are located on land, for example, domestic premises located on a community title scheme, and the place set aside for the keeping of waste containers for the domestic premises on the land is not adequate to accommodate waste containers for the collection of domestic waste and recyclable waste in the number specified in paragraph (a), (i), (ii), (iii) or (iv):
 - (A) 1, or multiple, 660 litre low noise waste containers for the collection of domestic waste from the domestic premises located on the land serviced weekly and 1, or multiple, 660 litre low noise waste containers for the collection of recyclable waste from the domestic premises located on the land serviced fortnightly; or
 - (B) 1, or multiple, 1100 litre low noise waste containers for the collection of domestic waste from the domestic premises located on the land serviced weekly and 1, or multiple, 1100 litre low noise waste containers for the collection of recyclable waste from the domestic premises located on the land serviced fortnightly; or
 - (C) 1, or multiple, 1m³ waste containers for the collection of domestic waste from the domestic premises located on the land serviced weekly and 1, or multiple, 1m³ waste containers for the collection of recyclable waste from the domestic premises located on the land serviced fortnightly; or

- (D) 1, or multiple, 1.5m³ waste containers for the collection of domestic waste from the domestic premises located on the land serviced weekly and 1, or multiple, 1.5m³ waste containers for the collection of recyclable waste from the domestic premises located on the land serviced fortnightly; or
- (E) 1, or multiple, 2m³ waste containers for the collection of domestic waste from the domestic premises located on the land serviced weekly and 1, or multiple, 2m³ waste containers for the collection of recyclable waste from the domestic premises located on the land serviced fortnightly
- (F) 1, or multiple, 3m³ waste containers for the collection of domestic waste from the domestic premises located on the land serviced weekly and 1, or multiple, 3m³ waste containers for the collection of recyclable waste from the domestic premises located on the land serviced fortnightly; and
- (d) charge waste management utility charges for each collection of waste from the domestic premises in accordance with section 5.1.9.

Commercial premises

If commercial premises are in an area designated by council as an area in which council will conduct general waste or green waste collection, council may, having regard to the nature and volume of the commercial waste and the recyclable waste produced as a result of the ordinary use or occupation of the commercial premises:

- (a) require the supply and servicing of waste containers, at a frequency considered necessary by council, but in any event not less frequently than the following:
 - one 140 litre waste container for the collection of commercial waste from the commercial premises serviced weekly and one 240 litre waste container for the collection of recyclable waste from the commercial premises serviced weekly; or
 - (ii) one 140 litre waste container for the collection of commercial waste from the commercial premises serviced weekly and one 360 litre waste container for the collection of recyclable waste from the commercial premises serviced weekly; or
 - (iii) one 240 litre waste container for the collection of commercial waste from the commercial premises serviced weekly and one 240 litre waste container for the collection of recyclable waste from the commercial premises serviced weekly; or
 - (iv) one 240 litre waste container for the collection of commercial waste from the commercial premises serviced weekly and one 360 litre waste container for the collection of recyclable waste from the commercial premises serviced weekly; and
- (b) charge waste management utility charges for each collection of waste from the commercial premises in accordance with section 5.1.10.

Also, if commercial premises are in an area designated by council as an area in which council will conduct general waste or green waste collection and council determines, having regard to the nature and volume of the commercial waste produced as a result of the ordinary use or occupation of the commercial premises, that the supply and servicing of one 140 litre waste container for the collection of commercial waste from the commercial premises, or one 240 litre waste container for the collection of commercial waste from the commercial premises, is not adequate, then council may:

(a) require the supply and servicing, for the collection of commercial waste from the commercial premises (each an "other commercial waste service"), of waste containers,

at a frequency considered necessary by council, but in any event not less frequently than the following:

- (i) a second 140 litre waste container, or multiple 140 litre waste containers, serviced weekly; or
- (ii) a second 240 litre waste container, or multiple 240 litre waste containers, serviced weekly; or
- (iii) 1, or multiple, low noise waste containers having a capacity of 660 litres or 1100 litres, serviced weekly; or
- (iv) 1, or multiple, bulk waste containers having a capacity of 1m³, 1.5m³, 2m³, 3m³ or 4.5m³ serviced weekly; or
- (v) 1, or multiple, compactor waste containers having a capacity of 17m³, 19m³ or 23m³ serviced weekly; and
- (b) charge waste management utility charges for each other commercial waste service in accordance with section 5.1.10.

If council determines, having regard to the nature and volume of the recyclable waste produced as a result of the ordinary use or occupation of commercial premises, that the supply and servicing of one 240 litre waste container for the collection of recyclable waste serviced weekly, or one 360 litre waste container for the collection of recyclable waste serviced weekly, is not adequate, then council may:

- (c) require the supply and servicing, for the collection of recyclable waste from the commercial premises (each an "other recyclable waste service"), of waste containers, at a frequency considered necessary by council, but in any event not less frequently than the following:
 - a second 240 litre waste container, or multiple 240 litre waste containers, serviced weekly; or
 - (ii) a second 360 litre waste container, or multiple 360 litre waste containers, serviced weekly; or
 - (iii) 1, or multiple, low noise waste containers having a capacity of 660 litres or 1100 litres, serviced weekly; or
 - (iv) 1, or multiple, bulk waste containers having a capacity of 1m³, 1.5m³, 2m³, 3m³ or 4.5m³ serviced weekly; or
 - (v) 1, or multiple, compactor waste containers having a capacity of 23m³ serviced weekly; or
 - (vi) 1, or multiple, bulk waste containers for recyclable waste (but limited to cardboard) having a capacity of 1m³, 1.5m³, 2m³, 3m³, 4.5m³ or 8m³ serviced weekly; or
 - (vii) 1, or multiple, compactor waste containers for recyclable waste (but limited to cardboard) having a capacity of 38m³ serviced weekly; and
- (d) charge waste management utility charges for each other recyclable waste service in accordance with section 5.1.10.

lf:

(a) the premises which comprise a community titles scheme include both domestic premises and commercial premises, and

(b) the domestic premises and commercial premises which comprise the community titles scheme share waste containers because that part of the land on which the community titles scheme is situated which is set aside for the storage of waste containers is not adequate to accommodate both standalone waste containers for the storage of commercial waste and standalone waste containers for the storage of domestic waste.

Council may:

- (a) require, having regard to the nature and volume of the general waste produced as a result of the ordinary use or occupation of the premises comprising the community titles scheme, the supply and servicing of waste containers, at a frequency considered necessary by council, but in any event not less frequently than the following:
 - multiple 240 litre waste containers for the collection of commercial waste and domestic waste from the premises serviced weekly and multiple 240 litre waste containers for the collection of recyclable waste from the premises serviced fortnightly; or
 - 1, or multiple, 660 litre low noise waste containers for the collection of commercial waste and domestic waste from the premises serviced weekly and 1, or multiple, 660 litre low noise waste containers for the collection of recyclable waste from the premises serviced fortnightly; or
 - (iii) 1, or multiple, 1100 litre low noise waste containers for the collection of commercial waste and domestic waste from the premises serviced weekly and 1, or multiple, 1100 litre low noise waste containers for the collection of recyclable waste from the premises serviced fortnightly; or
 - (iv) 1, or multiple, 1m³ bulk waste containers for the collection of commercial waste and domestic waste from the premises serviced weekly and 1, or multiple, 1m³ bulk waste containers for the collection of recyclable waste from the premises serviced fortnightly; or
 - (v) 1, or multiple, 1.5m³ bulk waste containers for the collection of commercial waste and domestic waste from the premises serviced weekly and 1, or multiple, 1.5m³ bulk waste containers for the collection of recyclable waste from the premises serviced fortnightly; or
 - (vi) 1, or multiple, 2m³ bulk waste containers for the collection of commercial waste and domestic waste from the premises serviced weekly and 1, or multiple, 2m³ bulk waste containers for the collection of recyclable waste from the premises serviced fortnightly; or
 - (vii) 1, or multiple, 3m³ bulk waste containers for the collection of commercial waste and domestic waste from the premises serviced weekly and 1, or multiple, 3m³ bulk waste containers for the collection of recyclable waste from the premises serviced fortnightly; or
 - (viii) 1, or multiple, 4.5m³ bulk waste containers for the collection of commercial waste and domestic waste from the premises serviced weekly and 1, or multiple, 4.5m³ bulk waste containers for the collection of recyclable waste from the premises serviced fortnightly; and
- (b) charge the premises which comprise the community titles scheme, including both commercial premises and domestic premises, waste management utility charges for the collection of commercial waste, domestic waste and recyclable waste calculated in accordance with section 5.1.9 except that, for the purposes of the calculation, each

reference in section 5.1.9 to domestic waste shall be deemed to be a reference to commercial waste and domestic waste.

A maximum weight of 80kg will apply for each waste container if the waste container is any of the following:

- (a) a 140 litre waste container
- (b) a 240 litre waste container
- (c) a 360 litre waste container.

The maximum weight of 80kg applies regardless of whether the waste container is for the storage of domestic waste, commercial waste or recyclable waste (including green waste).

A maximum weight of 200kg per cubic metre or per 1000 litres applies to:

- (a) each waste container which is a bulk waste container; and
- (b) each waste container which is a low noise waste container.

The maximum weight of 200kg applies regardless of whether the waste stored in the waste container is domestic waste, commercial waste or recyclable waste (for example cardboard).

5.1.4 Exclusions

Waste management utility charges will not be levied in respect of either of the following:

- (a) land which is owned or otherwise under the control of council, unless the land is leased by council;
- (b) land which is specifically excluded from the provision of a waste collection service by council.

5.1.5 Cancellations or change of service

Waste collection service cancellations and/or suspensions are not permitted for premises that are intermittently occupied, for example, holiday homes and premises which are temporarily vacant, awaiting sale or rental occupancy or commercial premises temporarily closed. Such premises, which are intermittently occupied for a portion of the year are required to pay waste management utility charges for the entire year.

Waste collection service cancellations are permitted in the following circumstances:

- (a) following demolition of premises—a pro rata adjustment will be allowed
- (b) premises that will be vacant for a full year and will not be intermittently occupied, or offered for sale or rent.

An application for cancellation and/or suspension must be made in the form required by council. The waste management facility charge specified in section 5.1.6 and section 5.1.7 is payable in respect of premises which are the subject of a cancellation or suspension approved by council regardless of the duration of the cancellation or suspension.

Waste containers for green waste

A service cancellation for the collection of green waste from a waste container may be requested at any time; however a pro rata refund will not be made (no refund applies for a service cancelled within a rating period).

5.1.6 Waste Management Facility Charge for domestic premises

The Waste Management Facility Charge assists in meeting the costs associated in providing broader waste management services that benefit the whole community.

A Waste Management Facility Charge of \$130 per annum shall apply to all land within the local government area of council if the land:

- (a) does not currently receive a waste management collection service; and
- (b) is not levied with a waste management utility charge in accordance with section 5.1.9, or section 5.2.7.

However, the Waste Management Facility Charge will not be levied in respect of vacant land, as shown in section 2.9, or rateable land recorded under the differential general rate categories 20, 21 or 22 as shown in section 3.

5.1.7 Waste Management Facility Charge for commercial premises

The Waste Management Facility Charge assists in meeting the costs associated in providing broader waste management services that benefit the whole community.

A Waste Management Facility Charge of \$130 per annum shall apply to all land within the local government area of council if the land:

- (a) does not currently receive a waste management collection service; and
- (b) is not levied with a waste management utility charge in accordance with section 5.1.10, section or section 5.2.8.

However, the Waste Management Facility Charge will not be levied in respect of vacant land, as shown in section 2.9, or rateable land recorded under the differential general rate categories 20, 21 or 22 as shown in section 3.

5.1.8 Minimum charges

A minimum charge of \$202 per annum per premises will apply if:

- (a) the premises form part of a community titles scheme; and
- (b) the premises which comprise the community titles scheme share waste containers which are allocated for the storage, collection and disposal of waste.

For example, where a shared waste collection service is used in a community titles scheme for the premises comprising the scheme, instead of each premises utilising an individual waste container, and the individual premises apportioned total charges less than \$202, the minimum charge of \$202 per premises per annum shall be applied.

5.1.9 Calculation of waste management utility charge for domestic premises

Domestic premises, for the calculation of waste management utility charges, is land that is recorded under one of the differential general rate categories 1, 6, 7, 8, 9, 10, 11, 12, 13, 14, 15, 16, 16RT, 16UT, 17, 17RT, 17UT, 18, 18RT, 18UT, 19, 19RT, 19UT, 23, 27, 27RT, 27UT, 28, 29, 29RT, 29UT or 30 as shown in section 3 or land as shown in section 2.7.

All waste management utility charges shall be calculated in accordance with the utility charge table details as listed below.

Waste management utility charge for each waste container per service	Total Annual Charge
140 litre waste container for domestic waste serviced weekly + 240 litre or 360 litre waste container for recyclable waste serviced fortnightly	\$260.10
240 litre waste container for domestic waste serviced weekly + 240 litre or 360 litre waste container for recycleable waste serviced fortnightly	\$298.60
140 litre waste container for domestic waste (on property) serviced weekly + 240 litre or 360 litre waste container for recyclable waste serviced fortnightly (on property)	\$323.40
240 litre waste container for domestic waste (on property) serviced weekly + 240 litre or 360 litre waste container for recyclable waste serviced fortnightly (on property)	\$373.80
660 litre low noise waste container for domestic waste serviced weekly + 660 litre waste container for recyclable waste serviced fortnightly	\$1187.10
1100 litre low noise waste container for domestic waste serviced weekly + 1100 litre waste container for recyclable waste serviced fortnightly	\$1742.80
1m³ waste container for domestic waste serviced weekly + 1m³ waste container for recyclable waste serviced fortnightly	\$1508.50
1.5m³ waste container for domestic waste serviced weekly + 1.5m³ waste container for recyclable waste serviced fortnightly	\$2239.80
2m³ waste container for domestic waste serviced weekly + 2m³ waste container for recyclable waste serviced fortnightly	\$2971.10
3m³ waste container for domestic waste serviced weekly + 3m³ waste container for recyclable waste serviced fortnightly	\$4433.70
240 litre waste container for green waste serviced weekly*	\$120.00*
240 litre waste container for green waste (on property) serviced weekly*	\$150.00*
660 litre low noise waste container for green waste serviced weekly*	\$330.00*
1100 litre low noise waste container for green waste serviced weekly*	\$550.00*
*Waste containers for the collection of green waste are serviced fortnightly therefore only the charge applies.	50% of annual

5.1.10 Calculation of waste management utility charge for commercial premises

Commercial premises, for the calculation of waste management utility charges, is land that is recorded under one of the differential general rate categories 2RN, 2UN, 2R, 2U, 3R, 3U, 4R, 4U, 4I, 5, 24, 25, 26 or 31 as shown in section 3 or land as shown in section 2.7.

All waste management utility charges shall be calculated in accordance with the utility charge table details as listed below.

Waste management utility charge for each waste container per service	Total Annual Charge
140 litre waste container for commercial waste serviced weekly + 240 litre or 360 litre waste container for recyclable waste	\$314.50

360 litre waste container for recyclable waste 140 litre waste container for commercial waste (on property) serviced weekly + 240 litre or 360 litre waste container for recyclable waste (on property) 240 litre or 360 litre waste container for recyclable waste (on property) 240 litre or 360 litre waste container for commercial waste (on property) 660 litre low noise waste container for commercial waste serviced weekly 1100 litre low noise waste container for commercial waste serviced weekly 1100 litre low noise waste container for commercial waste serviced weekly 1.5m³ waste container for commercial waste serviced weekly 1.5m³ waste container for commercial waste serviced weekly 2.308. 1.5m³ waste container for commercial waste serviced weekly 3.078. 3m³ waste container for commercial waste serviced weekly 4.5m³ waste container for commercial waste serviced weekly 4.5m³ waste container for commercial waste serviced weekly 5.3860. 19m³ compactor waste container for commercial waste serviced weekly 23m³ compactor waste container for commercial waste serviced weekly 240 litre waste container for green waste* 1100 litre low noise waste container for green waste* 240 litre waste container for green waste (on property)* 40 litre low noise waste container for green waste* 240 litre waste container for recyclable waste serviced weekly 360 litre waste container for recyclable waste serviced weekly 360 litre waste container for recyclable waste serviced weekly 360 litre waste container for recyclable waste serviced weekly 360 litre waste container for recyclable waste serviced weekly 37m³ waste container for recyclable waste serviced weekly 38m³ waste container for recyclable waste serviced weekly 39m³ waste container for recyclable waste serviced weekly 310 litre waste container for recyclable waste serviced weekly 310 litre waste container for recyclable waste serviced weekly 310 litre waste container for recyclable waste serviced weekly 310 litre waste container for recyclable waste se		
240 litre or 360 litre waste container for recyclable waste (on property) 240 litre waste container for commercial waste (on property) serviced weekly*** + 240 litre or 360 litre waste container for recyclable waste (on property) 660 litre low noise waste container for commercial waste serviced weekly 1100 litre low noise waste container for commercial waste serviced weekly 1100 litre low noise waste container for commercial waste serviced weekly 1100 litre low noise waste container for commercial waste serviced weekly 1100 litre low noise waste container for commercial waste serviced weekly 1100 litre low noise waste container for commercial waste serviced weekly 1100 litre low noise waste container for commercial waste serviced weekly 1100 litre low noise waste container for commercial waste serviced weekly 1100 litre waste container for commercial waste serviced weekly 1100 litre waste container for green waste (on property)* 1100 litre low noise waste container for green waste* 1100 litre low noise waste container for green waste (on property)* 1100 litre waste container for recyclable waste serviced weekly 240 litre waste container for recyclable waste serviced weekly 340 litre waste container for recyclable waste serviced weekly 340 litre waste container for recyclable waste serviced weekly 340 litre waste container for recyclable waste serviced weekly 340 litre waste container for recyclable waste serviced weekly 340 litre waste container for recyclable waste serviced weekly 340 litre waste container for recyclable waste serviced weekly 340 litre waste container for recyclable waste serviced weekly 341. Ima waste container for recyclable waste serviced weekly 340 litre waste container for recyclable waste serviced weekly 341. Ima waste container for recyclable waste serviced weekly 342. Ima waste container for recyclable waste serviced weekly 344. Ima waste container for recyclable waste serviced weekly 344. Ima waste container for recyclable waste serviced weekly 345. Ima w		\$361.30
+ 240 litre or 360 litre waste container for recyclable waste (on property) 660 litre low noise waste container for commercial waste serviced weekly 1100 litre low noise waste container for commercial waste serviced weekly 1.5m³ waste container for commercial waste serviced weekly 1.5m³ waste container for commercial waste serviced weekly 2.3n³ waste container for commercial waste serviced weekly 3.3n³ waste container for commercial waste serviced weekly 4.5m³ waste container for commercial waste serviced weekly 4.5m³ waste container for commercial waste serviced weekly 5.3,660. 1.7m³ compactor waste container for commercial waste serviced weekly 5.3,860. 1.9m³ compactor waste container for commercial waste serviced weekly 2.3m³ compactor waste container for commercial waste serviced weekly 2.40 litre waste container for green waste* 1.100 litre low noise waste container for green waste* 2.40 litre waste container for green waste waste ontainer for green waste waste ontainer for green waste serviced weekly 2.40 litre waste container for recyclable waste serviced weekly 2.40 litre waste container for recyclable waste serviced weekly 2.40 litre waste container for recyclable waste serviced weekly 2.40 litre waste container for recyclable waste serviced weekly 3.60 litre waste container for recyclable waste serviced weekly 3.60 litre waste container for recyclable waste serviced weekly 3.60 litre waste container for recyclable waste serviced weekly 3.60 litre low noise waste container for recyclable waste serviced weekly 3.60 litre low noise waste container for recyclable waste serviced weekly 3.60 litre low noise waste container for recyclable waste serviced weekly 3.60 litre low noise waste container for recyclable waste serviced weekly 3.60 litre low noise waste container for recyclable waste serviced weekly 3.60 litre low noise waste container for recyclable waste serviced weekly 3.60 litre waste container for recyclable waste serviced weekly 3.60 litre waste container for recycl		\$333.40
1100 litre low noise waste container for commercial waste serviced weekly 1.5m³ waste container for commercial waste serviced weekly 2.308. 1.5m³ waste container for commercial waste serviced weekly 2.308. 2m³ waste container for commercial waste serviced weekly 3.3078. 3m³ waste container for commercial waste serviced weekly 4.5m³ waste container for commercial waste serviced weekly 4.5m³ waste container for commercial waste serviced weekly 5.3,860. 17m³ compactor waste container for commercial waste serviced weekly 23m³ compactor waste container for commercial waste serviced weekly 240 litre waste container for green waste* 1100 litre low noise waste container for green waste* 330.0 1100 litre low noise waste are serviced fortnightly therefore only 50% of annual charge applies 240 litre waste container for recyclable waste serviced weekly \$40. 240 litre waste container for recyclable waste serviced weekly \$50. 360 litre waste container for recyclable waste serviced weekly \$55. 360 litre waste container for recyclable waste serviced weekly 1.5m³ waste container for recyclable waste serviced weekly 1.5m³ waste container for recyclable waste serviced weekly 2m³ waste container for recyclable waste serviced weekly 3m³ waste container for recyclable waste serviced weekly 550. 2m³ waste container for recyclable waste serviced weekly 551. 3m³ waste container for recyclable waste serviced weekly 552. 2m³ waste container for recyclable waste serviced weekly 51.5m³ waste container for recyclable waste serviced weekly 5340. 1m³ waste container for recyclable waste serviced weekly 51.5m³ waste container for recyclable waste serviced weekly 5340. 1m³ waste container for recyclable waste serviced weekly 51.5m³ waste container for recyclable waste serviced weekly 52m³ waste container for recyclable waste (but		\$378.10
1m³ waste container for commercial waste serviced weekly 1.5m³ waste container for commercial waste serviced weekly 2.308. 2m³ waste container for commercial waste serviced weekly \$3.078. 3m³ waste container for commercial waste serviced weekly \$4.618. 4.5m³ waste container for commercial waste serviced weekly \$6.854. 17m³ compactor waste container for commercial waste serviced weekly \$53.860. 19m³ compactor waste container for commercial waste serviced weekly \$60.046. 23m³ compactor waste container for commercial waste serviced weekly \$71.983. 240 litre waste container for green waste* \$120.0 \$60 litre low noise waste container for green waste* \$330.0 1100 litre low noise waste container for green waste* \$40 litre waste container for recyclable waste serviced weekly \$40. 240 litre waste container for recyclable waste serviced weekly \$40. 240 litre waste container for recyclable waste serviced weekly \$40. 240 litre waste container for recyclable waste serviced weekly \$40. 360 litre waste container for recyclable waste serviced weekly \$55. 360 litre waste container for recyclable waste (on property) serviced weekly \$55. 360 litre waste container for recyclable waste serviced weekly \$55. 4100 litre low noise waste container for recyclable waste serviced weekly \$50. 1.5m³ waste container for recyclable waste serviced weekly \$50. 2m³ waste container for recyclable waste serviced weekly \$50. 2m³ waste container for recyclable waste serviced weekly \$11,002. 4.5m³ waste container for recyclable waste serviced weekly \$11,002. 3m³ compactor waste container for recyclable waste serviced weekly \$11,002. 3m³ waste container for recyclable waste serviced weekly \$13.002. 3m³ waste container for recyclable waste serviced weekly \$1,002. 3m³ waste container for recyclable waste serviced weekly \$1,002. 3m³ waste container for recyclable waste serviced weekly \$1,002. 3m³ waste container for recyclable waste serviced weekly \$1,003. 3m³ waste container for recyclable waste ser	660 litre low noise waste container for commercial waste serviced weekly	\$1,106.80
1.5m³ waste container for commercial waste serviced weekly 23,008. 2m³ waste container for commercial waste serviced weekly 33,078. 3m³ waste container for commercial waste serviced weekly 4.5m³ waste container for commercial waste serviced weekly 56,854. 17m³ compactor waste container for commercial waste serviced weekly 553,860. 19m³ compactor waste container for commercial waste serviced weekly 23m³ compactor waste container for commercial waste serviced weekly 240 litre waste container for green waste " 240 litre waste container for green waste (on property)* 5150.0 660 litre low noise waste container for green waste* 1100 litre low noise waste container for green waste " 330.0 Waste containers for green waste are serviced fortnightly therefore only 50% of annual charge applies 240 litre waste container for recyclable waste serviced weekly 240 litre waste container for recyclable waste serviced weekly 360 litre waste container for recyclable waste serviced weekly 360 litre waste container for recyclable waste serviced weekly 360 litre waste container for recyclable waste serviced weekly 360 litre low noise waste container for recyclable waste serviced weekly 360 litre low noise waste container for recyclable waste serviced weekly 310.0 litre low noise waste container for recyclable waste serviced weekly 311.0 litre low noise waste container for recyclable waste serviced weekly 312. 313 waste container for recyclable waste serviced weekly 314.6 315 m³ waste container for recyclable waste serviced weekly 316.0 317 waste container for recyclable waste serviced weekly 318.0 319 waste container for recyclable waste serviced weekly 310.0 310	1100 litre low noise waste container for commercial waste serviced weekly	\$1,738.20
2m³ waste container for commercial waste serviced weekly 3n³ waste container for commercial waste serviced weekly 4.5m³ waste container for commercial waste serviced weekly 4.5m³ waste container for commercial waste serviced weekly 553,860. 1pm³ compactor waste container for commercial waste serviced weekly 23m³ compactor waste container for commercial waste serviced weekly 240 litre waste container for green waste* 240 litre waste container for green waste (on property)* 5150.0 660 litre low noise waste container for green waste* 1100 litre low noise waste container for green waste* 240 litre waste container for green waste * \$550.0 Waste containers for green waste are serviced fortnightly therefore only 50% of annual charge applies 240 litre waste container for recyclable waste serviced weekly 240 litre waste container for recyclable waste (on property) serviced weekly 360 litre waste container for recyclable waste serviced weekly 360 litre waste container for recyclable waste serviced weekly 360 litre waste container for recyclable waste (on property) serviced weekly 360 litre waste container for recyclable waste serviced weekly 310.0 litre low noise waste container for recyclable waste serviced weekly 311.0 litre low noise waste container for recyclable waste serviced weekly 312.1 litre low noise waste container for recyclable waste serviced weekly 313.0 litre serviced weekly 314.6 litre low noise waste container for recyclable waste serviced weekly 316.1 litre low noise waste container for recyclable waste serviced weekly 316.1 litre low noise waste container for recyclable waste serviced weekly 316.1 litre low noise waste container for recyclable waste serviced weekly 317.0 litre low noise waste container for recyclable waste serviced weekly 318.0 litre waste container for recyclable waste serviced weekly 319.0 litre low noise waste container for recyclable waste serviced weekly 310.0 litre waste container for recyclable waste serviced weekly 310.0 litre waste container fo	1m ³ waste container for commercial waste serviced weekly	\$1,583.10
3m³ waste container for commercial waste serviced weekly 4.5m³ waste container for commercial waste serviced weekly 56,854. 17m³ compactor waste container for commercial waste serviced weekly 553,860. 19m³ compactor waste container for commercial waste serviced weekly \$60,046. 23m³ compactor waste container for commercial waste serviced weekly \$71,983. 240 litre waste container for green waste* \$120.0 260 litre low noise waste container for green waste* \$330.0 1100 litre low noise waste container for green waste* \$40 litre waste container for green waste* \$550.0 **Waste containers for green waste are serviced fortrightly therefore only 50% of annual charge applies 240 litre waste container for recyclable waste serviced weekly \$40. 240 litre waste container for recyclable waste serviced weekly \$50. 360 litre waste container for recyclable waste serviced weekly \$50. 360 litre waste container for recyclable waste serviced weekly \$51. 360 litre waste container for recyclable waste serviced weekly \$52. 360 litre waste container for recyclable waste serviced weekly \$531. 361. 362 litre waste container for recyclable waste serviced weekly \$531. 363 litre waste container for recyclable waste serviced weekly \$531. 364. 365. 367 litre low noise waste container for recyclable waste serviced weekly \$531. 368. 369 litre low noise waste container for recyclable waste serviced weekly \$531. 360 litre low noise waste container for recyclable waste serviced weekly \$531. 361. 362 litre low noise waste container for recyclable waste serviced weekly \$531. 363 waste container for recyclable waste serviced weekly \$5340. 365 litre waste container for recyclable waste serviced weekly \$5340. 367 litre low noise waste container for recyclable waste serviced weekly \$5416. 367 litre low noise waste container for recyclable waste serviced weekly \$5416. 368 litre waste container for recyclable waste serviced weekly \$5416. 369 litre low noise waste container for recyclable waste serviced	1.5m³ waste container for commercial waste serviced weekly	\$2,308.50
4.5m³ waste container for commercial waste serviced weekly 17m³ compactor waste container for commercial waste serviced weekly 19m³ compactor waste container for commercial waste serviced weekly 23m³ compactor waste container for commercial waste serviced weekly 240 litre waste container for green waste* 240 litre waste container for green waste (on property)* 5150.0 660 litre low noise waste container for green waste* 1100 litre low noise waste container for green waste* 240 litre waste container for green waste* 1100 litre low noise waste container for green waste* 240 litre waste container for recyclable waste serviced weekly 240 litre waste container for recyclable waste serviced weekly 240 litre waste container for recyclable waste serviced weekly 360 litre waste container for recyclable waste serviced weekly 361 litre waste container for recyclable waste serviced weekly 362 litre waste container for recyclable waste serviced weekly 363 litre waste container for recyclable waste serviced weekly 364 litre low noise waste container for recyclable waste serviced weekly 365 litre low noise waste container for recyclable waste serviced weekly 367 litre low noise waste container for recyclable waste serviced weekly 368 litre low noise waste container for recyclable waste serviced weekly 370 litre low noise waste container for recyclable waste serviced weekly 371 litre low noise waste container for recyclable waste serviced weekly 372 waste container for recyclable waste serviced weekly 373 waste container for recyclable waste serviced weekly 374 litre waste container for recyclable waste serviced weekly 375 litre waste container for recyclable waste serviced weekly 375 litre waste container for recyclable waste serviced weekly 375 litre waste container for recyclable waste serviced weekly 375 litre waste container for recyclable waste serviced weekly 376 litre waste container for recyclable waste serviced weekly 376 litre waste container for recyclable waste serviced weekly 377 l	2m³ waste container for commercial waste serviced weekly	\$3,078.80
17m³ compactor waste container for commercial waste serviced weekly 19m³ compactor waste container for commercial waste serviced weekly \$60,046. 23m³ compactor waste container for commercial waste serviced weekly \$71,983. 240 litre waste container for green waste* \$120.0 240 litre waste container for green waste (on property)* \$150.0 660 litre low noise waste container for green waste* \$330.0 1100 litre low noise waste container for green waste* \$550.0 *Waste containers for green waste are serviced fortnightly therefore only 50% of annual charge applies 240 litre waste container for recyclable waste serviced weekly \$40. 240 litre waste container for recyclable waste serviced weekly \$50. 360 litre waste container for recyclable waste (on property) serviced weekly \$51. 360 litre waste container for recyclable waste (on property) serviced weekly \$68. 360 litre low noise waste container for recyclable waste serviced weekly \$11.00 litre low noise waste container for recyclable waste serviced weekly \$312. 1100 litre low noise waste container for recyclable waste serviced weekly \$340. 1.5m³ waste container for recyclable waste serviced weekly \$340. 2.5m³ waste container for recyclable waste serviced weekly \$340. 2.5m³ waste container for recyclable waste serviced weekly \$340. 2.5m³ waste container for recyclable waste serviced weekly \$1,002. 4.5m³ waste container for recyclable waste serviced weekly \$1,486. 2.3m³ compactor waste container for recyclable waste serviced weekly \$1,486. 2.3m³ compactor waste container for recyclable waste serviced weekly \$1,5403. 1.5m³ waste container for recyclable waste (but limited to cardboard) serviced weekly \$1.5m³ waste container for recyclable waste (but limited to cardboard) serviced weekly \$1.5m³ waste container for recyclable waste (but limited to cardboard) serviced weekly \$265.	3m³ waste container for commercial waste serviced weekly	\$4,618.90
19m³ compactor waste container for commercial waste serviced weekly 23m³ compactor waste container for commercial waste serviced weekly 240 litre waste container for green waste* 240 litre waste container for green waste (on property)* 5150.0 660 litre low noise waste container for green waste* 1100 litre low noise waste container for green waste* \$330.0 "Waste containers for green waste are serviced fornightly therefore only 50% of annual charge applies 240 litre waste container for recyclable waste serviced weekly 240 litre waste container for recyclable waste (on property) serviced weekly 360 litre waste container for recyclable waste serviced weekly 361 litre waste container for recyclable waste serviced weekly 362 litre waste container for recyclable waste (on property) serviced weekly 363 litre waste container for recyclable waste serviced weekly 364 litre low noise waste container for recyclable waste serviced weekly 365 litre low noise waste container for recyclable waste serviced weekly 367 litre low noise waste container for recyclable waste serviced weekly 368 litre waste container for recyclable waste serviced weekly 369 litre low noise waste container for recyclable waste serviced weekly 369 litre low noise waste container for recyclable waste serviced weekly 360 litre low noise waste container for recyclable waste serviced weekly 360 litre low noise waste container for recyclable waste serviced weekly 361 litre low noise waste container for recyclable waste serviced weekly 362 litre waste container for recyclable waste serviced weekly 363 litre waste container for recyclable waste serviced weekly 364 litre waste container for recyclable waste serviced weekly 365 litre waste container for recyclable waste serviced weekly 366 litre low noise waste container for recyclable waste serviced weekly 367 litre low noise waste container for recyclable waste serviced weekly 367 litre low noise waste container for recyclable waste serviced weekly 367 litre low noise waste container for recyclable waste servic	4.5m³ waste container for commercial waste serviced weekly	\$6,854.40
23m³ compactor waste container for commercial waste serviced weekly 240 litre waste container for green waste* 240 litre waste container for green waste (on property)* 5150.0 660 litre low noise waste container for green waste* 1100 litre low noise waste container for green waste* *\$330.0 *Waste containers for green waste are serviced fortnightly therefore only 50% of annual charge applies 240 litre waste container for recyclable waste serviced weekly 240 litre waste container for recyclable waste (on property) serviced weekly \$50. 360 litre waste container for recyclable waste (on property) serviced weekly \$63. 360 litre waste container for recyclable waste (on property) serviced weekly \$55. 360 litre low noise waste container for recyclable waste serviced weekly \$1100 litre low noise waste container for recyclable waste serviced weekly \$1100 litre low noise waste container for recyclable waste serviced weekly \$312. 1103 waste container for recyclable waste serviced weekly \$340. 1.5m³ waste container for recyclable waste serviced weekly \$340. 2.5m³ waste container for recyclable waste serviced weekly \$340. 2.5m³ waste container for recyclable waste serviced weekly \$1,002. 4.5m³ waste container for recyclable waste serviced weekly \$1,486. 2.3m³ compactor waste container for recyclable waste serviced weekly \$1,540. 1.5m³ waste container for recyclable waste serviced weekly \$1,540. 1.5m³ waste container for recyclable waste serviced weekly \$1,540. 2.5m³ waste container for recyclable waste serviced weekly \$1,540. 2.5m³ waste container for recyclable waste (but limited to cardboard) serviced weekly \$1,5m³ waste container for recyclable waste (but limited to cardboard) serviced weekly 2.5m³ waste container for recyclable waste (but limited to cardboard) serviced weekly 2.5m³ waste container for recyclable waste (but limited to cardboard) serviced weekly 2.5m³ waste container for recyclable waste (but limited to cardboard) serviced weekly	17m³ compactor waste container for commercial waste serviced weekly	\$53,860.10
240 litre waste container for green waste * \$120.0 240 litre waste container for green waste (on property)* \$150.0 660 litre low noise waste container for green waste * \$330.0 1100 litre low noise waste container for green waste * \$550.0 **Waste containers for green waste are serviced fortnightly therefore only 50% of annual charge applies 240 litre waste container for recyclable waste serviced weekly \$40. 240 litre waste container for recyclable waste (on property) serviced weekly \$55. 360 litre waste container for recyclable waste serviced weekly \$55. 360 litre waste container for recyclable waste (on property) serviced weekly \$68. 660 litre low noise waste container for recyclable waste serviced weekly \$312. 1100 litre low noise waste container for recyclable waste serviced weekly \$340. 1.5m³ waste container for recyclable waste serviced weekly \$555. 2m³ waste container for recyclable waste serviced weekly \$505. 2m³ waste container for recyclable waste serviced weekly \$1,002. 4.5m³ waste container for recyclable waste serviced weekly \$1,486. 23m³ compactor waste container for recyclable waste serviced weekly \$1,486. 23m³ compactor waste container for recyclable waste serviced weekly \$1,486. 23m³ waste container for recyclable waste (but limited to cardboard) serviced \$180. weekly ** 1.5m³ waste container for recyclable waste (but limited to cardboard) serviced \$265. weekly **	19m³ compactor waste container for commercial waste serviced weekly	\$60,046.20
240 litre waste container for green waste (on property)* 660 litre low noise waste container for green waste* \$330.0 1100 litre low noise waste container for green waste* \$550.0 "Waste containers for green waste are serviced fortnightly therefore only 50% of annual charge applies 240 litre waste container for recyclable waste serviced weekly 240 litre waste container for recyclable waste (on property) serviced weekly \$50. 360 litre waste container for recyclable waste (on property) serviced weekly \$68. 660 litre low noise waste container for recyclable waste serviced weekly \$1100 litre low noise waste container for recyclable waste serviced weekly \$1100 litre low noise waste container for recyclable waste serviced weekly \$11.5m³ waste container for recyclable waste serviced weekly \$250. 2m³ waste container for recyclable waste serviced weekly \$310. 2m³ waste container for recyclable waste serviced weekly \$1,002. 4.5m³ waste container for recyclable waste serviced weekly \$1,486. 23m³ compactor waste container for recyclable waste serviced weekly \$1,486. 23m³ waste container for recyclable waste serviced weekly \$1,486. 23m³ waste container for recyclable waste (but limited to cardboard) serviced weekly \$1.5m³ waste container for recyclable waste (but limited to cardboard) serviced weekly \$265. 2m³ waste container for recyclable waste (but limited to cardboard) serviced weekly weekly \$265.	23m³ compactor waste container for commercial waste serviced weekly	\$71,983.40
660 litre low noise waste container for green waste* \$330.0 1100 litre low noise waste container for green waste* *\$550.0 *Waste containers for green waste are serviced fortnightly therefore only 50% of annual charge applies 240 litre waste container for recyclable waste serviced weekly \$40. 240 litre waste container for recyclable waste (on property) serviced weekly \$50. 360 litre waste container for recyclable waste serviced weekly \$68. 660 litre low noise waste container for recyclable waste serviced weekly \$1100 litre low noise waste container for recyclable waste serviced weekly \$1100 litre low noise waste container for recyclable waste serviced weekly \$1100 litre low noise waste container for recyclable waste serviced weekly \$1100 litre low noise waste container for recyclable waste serviced weekly \$120. \$12	240 litre waste container for green waste*	\$120.00*
1100 litre low noise waste container for green waste* *Waste containers for green waste are serviced fortnightly therefore only 50% of annual charge applies 240 litre waste container for recyclable waste serviced weekly \$40. 240 litre waste container for recyclable waste (on property) serviced weekly \$50. 360 litre waste container for recyclable waste serviced weekly \$68. 660 litre low noise waste container for recyclable waste serviced weekly \$11. 1100 litre low noise waste container for recyclable waste serviced weekly \$12. 1100 litre low noise waste container for recyclable waste serviced weekly \$13. 1100 litre low noise waste container for recyclable waste serviced weekly \$14. 1103 waste container for recyclable waste serviced weekly \$1.5m3 waste container for recyclable waste serviced weekly \$1.5m3 waste container for recyclable waste serviced weekly \$1.002. 4.5m3 waste container for recyclable waste serviced weekly \$1.002. 4.5m3 waste container for recyclable waste serviced weekly \$1.002. 4.5m3 waste container for recyclable waste serviced weekly \$1.002. 4.5m3 waste container for recyclable waste serviced weekly \$1.002. \$1.5m3 waste container for recyclable waste (but limited to cardboard) serviced weekly ** 1.5m3 waste container for recyclable waste (but limited to cardboard) serviced weekly ** 2m3 waste container for recyclable waste (but limited to cardboard) serviced \$265.	240 litre waste container for green waste (on property)*	\$150.00*
"Waste containers for green waste are serviced fortnightly therefore only 50% of annual charge applies 240 litre waste container for recyclable waste serviced weekly 240 litre waste container for recyclable waste (on property) serviced weekly 360 litre waste container for recyclable waste serviced weekly 361 litre waste container for recyclable waste (on property) serviced weekly 362 litre low noise waste container for recyclable waste serviced weekly 363 litre low noise waste container for recyclable waste serviced weekly 364 litre low noise waste container for recyclable waste serviced weekly 365 litre low noise waste container for recyclable waste serviced weekly 366 litre low noise waste container for recyclable waste serviced weekly 367 litre low noise waste container for recyclable waste serviced weekly 367 litre low noise waste container for recyclable waste serviced weekly 367 litre low noise waste container for recyclable waste serviced weekly 368 litre waste container for recyclable waste serviced weekly 368 litre waste container for recyclable waste serviced weekly 368 litre waste container for recyclable waste serviced weekly 369 litre waste container for recyclable waste serviced weekly 369 litre waste container for recyclable waste serviced weekly 360 litre waste container for recyclable waste serviced weekly 360 litre waste container for recyclable waste serviced weekly 361 litre waste container for recyclable waste (but limited to cardboard) serviced 362 litre waste container for recyclable waste (but limited to cardboard) serviced 363 litre waste container for recyclable waste (but limited to cardboard) serviced 365 litre waste container for recyclable waste (but limited to cardboard) serviced 366 litre waste container for recyclable waste (but limited to cardboard) serviced 367 litre waste container for recyclable waste (but limited to cardboard) serviced	660 litre low noise waste container for green waste*	\$330.00*
240 litre waste container for recyclable waste serviced weekly 240 litre waste container for recyclable waste (on property) serviced weekly 360 litre waste container for recyclable waste serviced weekly \$55. 360 litre waste container for recyclable waste (on property) serviced weekly \$68. 660 litre low noise waste container for recyclable waste serviced weekly \$1100 litre low noise waste container for recyclable waste serviced weekly \$1100 litre low noise waste container for recyclable waste serviced weekly \$1100 litre low noise waste container for recyclable waste serviced weekly \$1100 litre low noise waste container for recyclable waste serviced weekly \$1100 litre low noise waste container for recyclable waste serviced weekly \$1100 litre low noise waste container for recyclable waste serviced weekly \$1100 litre low noise waste container for recyclable waste serviced weekly \$1100 litre low noise waste container for recyclable waste serviced weekly \$1100 litre low noise waste container for recyclable waste serviced weekly \$1100 litre low noise waste container for recyclable waste serviced weekly \$1100 litre low noise waste container for recyclable waste serviced weekly \$1100 litre low noise waste container for recyclable waste serviced weekly \$1100 litre low noise waste container for recyclable waste serviced weekly \$1100 litre low noise waste container for recyclable waste serviced weekly \$1100 litre low noise waste container for recyclable waste (but limited to cardboard) serviced weekly \$1100 litre low noise waste container for recyclable waste (but limited to cardboard) serviced weekly \$1100 litre low noise waste container for recyclable waste (but limited to cardboard) serviced weekly \$1100 litre low noise waste container for recyclable waste (but limited to cardboard) serviced weekly \$1100 litre low noise waste container for recyclable waste (but limited to cardboard) serviced weekly	1100 litre low noise waste container for green waste*	\$550.00*
240 litre waste container for recyclable waste (on property) serviced weekly 360 litre waste container for recyclable waste serviced weekly 368. 360 litre waste container for recyclable waste (on property) serviced weekly 368. 660 litre low noise waste container for recyclable waste serviced weekly 312. 1100 litre low noise waste container for recyclable waste serviced weekly 3416. 1m³ waste container for recyclable waste serviced weekly 340. 1.5m³ waste container for recyclable waste serviced weekly 3505. 2m³ waste container for recyclable waste serviced weekly 3671. 3m³ waste container for recyclable waste serviced weekly 4.5m³ waste container for recyclable waste serviced weekly 31,486. 23m³ compactor waste container for recyclable waste serviced weekly 1.5m³ waste container for recyclable waste (but limited to cardboard) serviced weekly 1.5m³ waste container for recyclable waste (but limited to cardboard) serviced \$180. 1.5m³ waste container for recyclable waste (but limited to cardboard) serviced \$265. 2m³ waste container for recyclable waste (but limited to cardboard) serviced \$265.	*Waste containers for green waste are serviced fortnightly therefore only 50% of annual charge applies	
360 litre waste container for recyclable waste serviced weekly \$68. 360 litre waste container for recyclable waste (on property) serviced weekly \$68. 660 litre low noise waste container for recyclable waste serviced weekly \$12. 1100 litre low noise waste container for recyclable waste serviced weekly \$16. 1100 litre low noise waste container for recyclable waste serviced weekly \$16. 1100 litre low noise waste container for recyclable waste serviced weekly \$10. 1100 litre low noise waste container for recyclable waste serviced weekly \$10. 1100 litre low noise waste container for recyclable waste serviced weekly \$10. 1100 litre low noise waste container for recyclable waste serviced weekly \$10. 1100 litre low noise waste container for recyclable waste serviced weekly \$10. 1100 litre low noise waste container for recyclable waste serviced weekly \$10.	240 litre waste container for recyclable waste serviced weekly	\$40.00
360 litre waste container for recyclable waste (on property) serviced weekly 660 litre low noise waste container for recyclable waste serviced weekly 1100 litre low noise waste container for recyclable waste serviced weekly 1100 litre low noise waste container for recyclable waste serviced weekly 1100 litre low noise waste container for recyclable waste serviced weekly 1100 litre low noise waste container for recyclable waste serviced weekly 1100 litre low noise waste container for recyclable waste serviced weekly 1100 litre low noise waste container for recyclable waste serviced weekly 1100 litre low noise waste container for recyclable waste serviced weekly 1100 litre low noise waste container for recyclable waste serviced weekly 1100 litre low noise waste container for recyclable waste serviced weekly 1100 litre low noise waste container for recyclable waste serviced weekly 1100 litre low noise waste container for recyclable waste serviced weekly 1100 litre low noise waste container for recyclable waste serviced weekly 1100 litre low noise waste container for recyclable waste serviced weekly 1100 litre low noise waste container for recyclable waste serviced weekly 1100 litre low noise waste container for recyclable waste serviced weekly 1100 litre low noise waste container for recyclable waste serviced weekly 1100 litre low noise waste container for recyclable waste serviced weekly 1100 litre low noise waste container for recyclable waste serviced weekly 1100 litre low noise waste serviced weekly 1100 litre low noise waste container for recyclable waste serviced weekly 1100 litre low noise waste serviced weekly 1100 litre low noise waste container for recyclable waste serviced weekly 1100 litre low noise waste serviced weekly	240 litre waste container for recyclable waste (on property) serviced weekly	\$50.00
660 litre low noise waste container for recyclable waste serviced weekly 1100 litre low noise waste container for recyclable waste serviced weekly 1100 litre low noise waste container for recyclable waste serviced weekly 1100 litre low noise waste container for recyclable waste serviced weekly 1100 litre low noise waste container for recyclable waste serviced weekly 1100 litre low noise waste container for recyclable waste serviced weekly 1100 litre low noise waste container for recyclable waste serviced weekly 1100 litre low noise waste container for recyclable waste serviced weekly 1100 litre low noise waste container for recyclable waste serviced weekly 1100 litre low noise waste container for recyclable waste serviced weekly 1100 litre low noise waste container for recyclable waste serviced weekly 1100 litre low noise waste container for recyclable waste serviced weekly 1100 litre low noise waste container for recyclable waste serviced weekly 1100 litre low noise waste container for recyclable waste serviced weekly 1100 litre low noise waste container for recyclable waste serviced weekly 1100 litre low noise waste container for recyclable waste serviced weekly 1100 litre low noise waste container for recyclable waste serviced weekly 1100 litre low noise waste container for recyclable waste serviced weekly 1100 litre low noise waste container for recyclable waste serviced weekly 1100 litre low noise waste serviced weekly 1100 litre low low litre waste serviced weekly 1100 litre low low litre waste serviced weekly 1100 litre low low litre waste serviced we	360 litre waste container for recyclable waste serviced weekly	\$55.00
1100 litre low noise waste container for recyclable waste serviced weekly 1.5m³ waste container for recyclable waste serviced weekly 2.5m³ waste container for recyclable waste serviced weekly 3.5m³ waste container for recyclable waste serviced weekly 3.5m³ waste container for recyclable waste serviced weekly 4.5m³ waste container for recyclable waste serviced weekly 4.5m³ waste container for recyclable waste serviced weekly 2.3m³ compactor waste container for recyclable waste serviced weekly 1.5m³ waste container for recyclable waste (but limited to cardboard) serviced weekly *1.5m³ waste container for recyclable waste (but limited to cardboard) serviced \$180. weekly ** 2.5m³ waste container for recyclable waste (but limited to cardboard) serviced \$265. weekly **	360 litre waste container for recyclable waste (on property) serviced weekly	\$68.00
1m³ waste container for recyclable waste serviced weekly\$340.1.5m³ waste container for recyclable waste serviced weekly\$505.2m³ waste container for recyclable waste serviced weekly\$671.3m³ waste container for recyclable waste serviced weekly\$1,002.4.5m³ waste container for recyclable waste serviced weekly\$1,486.23m³ compactor waste container for recyclable waste serviced weekly\$15,403.1m³ waste container for recyclable waste (but limited to cardboard) serviced weekly **\$180.1.5m³ waste container for recyclable waste (but limited to cardboard) serviced weekly **\$265.2m³ waste container for recyclable waste (but limited to cardboard) serviced\$355.	660 litre low noise waste container for recyclable waste serviced weekly	\$312.30
1.5m³ waste container for recyclable waste serviced weekly 2m³ waste container for recyclable waste serviced weekly \$671. 3m³ waste container for recyclable waste serviced weekly \$1,002. 4.5m³ waste container for recyclable waste serviced weekly \$1,486. 23m³ compactor waste container for recyclable waste serviced weekly \$15,403. 1m³ waste container for recyclable waste (but limited to cardboard) serviced weekly *1.5m³ waste container for recyclable waste (but limited to cardboard) serviced weekly ** 2m³ waste container for recyclable waste (but limited to cardboard) serviced \$265. \$265.	1100 litre low noise waste container for recyclable waste serviced weekly	\$416.20
2m³ waste container for recyclable waste serviced weekly 3m³ waste container for recyclable waste serviced weekly 4.5m³ waste container for recyclable waste serviced weekly 23m³ compactor waste container for recyclable waste serviced weekly 1m³ waste container for recyclable waste (but limited to cardboard) serviced weekly *180. 1.5m³ waste container for recyclable waste (but limited to cardboard) serviced weekly ** 2m³ waste container for recyclable waste (but limited to cardboard) serviced \$265. 2m³ waste container for recyclable waste (but limited to cardboard) serviced \$355.	1m³ waste container for recyclable waste serviced weekly	\$340.30
3m³ waste container for recyclable waste serviced weekly 4.5m³ waste container for recyclable waste serviced weekly 23m³ compactor waste container for recyclable waste serviced weekly 1m³ waste container for recyclable waste (but limited to cardboard) serviced weekly 1.5m³ waste container for recyclable waste (but limited to cardboard) serviced weekly ** 2m³ waste container for recyclable waste (but limited to cardboard) serviced \$265.	1.5m³ waste container for recyclable waste serviced weekly	\$505.70
4.5m³ waste container for recyclable waste serviced weekly 23m³ compactor waste container for recyclable waste serviced weekly 1m³ waste container for recyclable waste (but limited to cardboard) serviced weekly ** 1.5m³ waste container for recyclable waste (but limited to cardboard) serviced weekly ** 2m³ waste container for recyclable waste (but limited to cardboard) serviced \$355.	2m³ waste container for recyclable waste serviced weekly	\$671.10
23m³ compactor waste container for recyclable waste serviced weekly 1m³ waste container for recyclable waste (but limited to cardboard) serviced weekly ** 1.5m³ waste container for recyclable waste (but limited to cardboard) serviced weekly ** 2m³ waste container for recyclable waste (but limited to cardboard) serviced \$355.	3m³ waste container for recyclable waste serviced weekly	\$1,002.50
1m³ waste container for recyclable waste (but limited to cardboard) serviced \$180. weekly ** 1.5m³ waste container for recyclable waste (but limited to cardboard) serviced \$265. weekly ** 2m³ waste container for recyclable waste (but limited to cardboard) serviced \$355.	4.5m³ waste container for recyclable waste serviced weekly	\$1,486.90
weekly ** 1.5m³ waste container for recyclable waste (but limited to cardboard) serviced \$265. weekly ** 2m³ waste container for recyclable waste (but limited to cardboard) serviced \$355.	23m³ compactor waste container for recyclable waste serviced weekly	\$15,403.00
weekly ** 2m³ waste container for recyclable waste (but limited to cardboard) serviced \$355.		\$180.50
2m³ waste container for recyclable waste (but limited to cardboard) serviced \$355. weekly **		\$265.30
	2m³ waste container for recyclable waste (but limited to cardboard) serviced weekly **	\$355.60

3m³ waste container for recyclable waste (but limited to cardboard) serviced weekly **	\$530.00
4.5m³ waste container for recyclable waste (but limited to cardboard) serviced weekly **	\$795.20
8m³ waste container for recyclable waste (but limited to cardboard) serviced weekly **	\$1,409.90
38m³ compactor waste container for recyclable waste (but limited to cardboard) serviced weekly **	\$12,005.30

^{**}Each collection service for the collection of recyclable waste (but limited to cardboard) must be authorised by Waste and Resource Management (of Sunshine Coast Regional Council).

5.1.11 Additional charges

Waste Management charges for extra services of a domestic or commercial waste container are issued via a Sundry Debtor Invoice. These charges are outlined in council's Register of General Cost-Recovery Fees and Commercial Charges.

Charges which remain outstanding for a period greater than 90 days after the due date for payment will be transferred to the associated rate account and included on a supplementary rate notice.

5.1.12 Discounts and concessions

An early payment discount as shown in section 2.3 and council pensioner concessions as shown in section 2.4 will not be applied to the waste management utility charges specified in section 5.1.9 or section 5.1.10.

5.1.13 Notices

Sections 2.1 and 2.2 of this revenue statement set out the council billing frequency and method that will be applied to the collection of these utility charges.

5.2 Maroochydore City Centre Priority Development Area - Waste Management Utility Charge

5.2.1 Basis of charge

Utility charges for waste management, including waste removal activities, are levied pursuant to section 94(1)(b)(ii) of the *Local Government Act 2009* for the purpose of defraying the costs of operating, maintaining and managing the collection and disposal of waste from all lands and premises in council's local government area, including the Maroochydore City Centre Priority Development Area.

5.2.2 Charge to apply (general)

Waste management utility charges, in accordance with sections 5.2.7, 5.2.8 and 5.2.9, as applicable, shall apply to all commercial premises and domestic premises within the Maroochydore City Centre Priority Development Area which are directly or indirectly connected to the Automated Waste Collection Service (AWCS) of council. The commercial premises and domestic premises subject to the Waste Management Utility Charge fall within the area delineated on the map shown at section 5.2.12 below.

The waste management utility charges, calculated in accordance with sections 5.2.7, 5.2.8 and 5.2.9, apply to commercial premises and domestic premises within the Maroochy City Centre Priority Development Area in lieu of waste management utility charges calculated in accordance with sections 5.1.9 and 5.1.10.

5.2.3 Charge to apply (specific)

However, and despite section 5.2.2, council may determine, having regard to the nature and volume of the general waste produced as a result of the use or occupation of specific premises, or a specific category of premises within the Maroochy City Centre Priority Development Area, that:

- (a) waste management utility charges, calculated in accordance with sections 5.2.7, 5.2.8 and 5.2.9, do not apply to the premises, but waste management utility charges, calculated in accordance with sections 5.1.9 and 5.1.10, apply to the premises; or
- (b) waste management utility charges, calculated in accordance with sections 5.1.9 and 5.1.10, and waste management utility charges, calculated in accordance with sections 5.2.7, 5.2.8 and 5.2.9, apply to the premises.

5.2.4 Development types

Under this section 5.2, the Waste Management Utility Charge for domestic premises is calculated by reference to the number of bedrooms within the domestic premises. For the purposes of the calculation of the waste management utility charge, a bedroom is an area of a building or structure which:

- (a) is designated or intended for use for sleeping; or
- (b) can be used for sleeping such as a den, library, study, loft, media or home entertainment room, family or rumpus room or other similar space.

The Waste Management Utility Charge for commercial premises is calculated by reference to the gross floor area (GFA) of the commercial premises. For the purposes of the calculation of the Waste Management Utility Charge, the gross floor area of commercial premises means the total floor area of all floors of the commercial premises measured from the outside of the external walls of the commercial premises or, if the commercial premises share a common wall—the centre of the common wall.

The table at *Appendix 8* identifies the relationship between the defined use of commercial premises and its development type for the calculation of waste management utility charges. If commercial premises do not fit within a defined use listed in the table at *Appendix 8*, the development type, for the calculation of charges, will be determined by council.

5.2.5 Exclusions

Waste management utility charges will not be levied in respect of either of the following:

- (a) land which is owned or otherwise under the control of council, unless the land is leased by council
- (b) land which is specifically excluded from the provision of a waste collection service by council.

5.2.6 Cancellation of service

Waste Management Utility Charge cancellations and/or suspensions are not permitted for premises that are intermittently occupied, for example, holiday homes and premises which are temporarily vacant awaiting sale or rental occupancy. Such premises, which are intermittently occupied for a portion of the year, are required to pay waste management utility charges for the entire year.

Waste Management Utility Charge cancellations are permitted in the following circumstances:

(a) following demolition of premises, a pro rata adjustment will be allowed

(b) premises that will be vacant for a full year and will not be intermittently occupied, or offered for sale or rent.

An application for cancellation and/or suspension must be made in the form required by council. The Waste Management Facility Charge specified in section 5.1.6 and section 5.1.7 is payable in respect of premises which are the subject of a cancellation or suspension approved by council regardless of the duration of the cancellation or suspension.

5.2.7 Calculation of Maroochy City Centre Priority Development Area Waste Management Utility Charge for domestic premises

Under this section 5.2, all waste management utility charges shall be calculated in accordance with the utility charge table details as listed below.

Particulars of Premises	Criteria for Charge	Total Annual Charge
Domestic premises	1 bedroom	\$182.20
	2 or more bedrooms	\$191.00

5.2.8 Calculation of Maroochy City Centre Priority Development Area Waste Management Utility Charge for commercial premises

Under this section 5.2, all waste management utility charges shall be calculated in accordance with the utility charge table details as listed below and are inclusive of servicing the State Government waste disposal levy.

Development Type	Criteria for Charge	Total Annual Charge
Commercial Type 1	Per 100m ² gross floor area (GFA) (pro-rata)	\$300.20
Commercial Type 2	Per 100m² gross floor area (GFA) (pro-rata)	\$182.20

5.2.9 Minimum charges

A minimum charge of \$300.20 per annum per premises will apply if the premises are commercial premises Type 1.

A minimum charge of \$182.20 per annum per premises will apply if the premises are commercial premises Type 2.

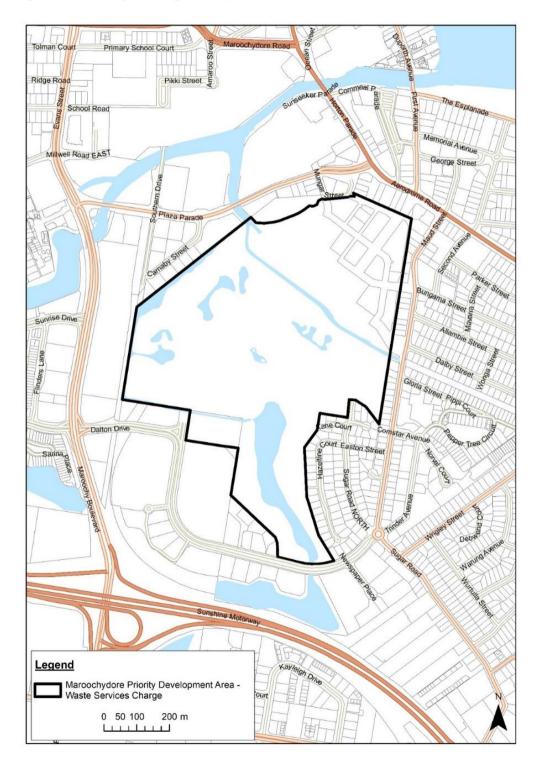
5.2.10 Discounts and concessions

An early payment discount as shown in section 2.3 and council pensioner concessions as shown in section 2.4 will not be applied to the Maroochy City Centre Priority Development Area waste management utility charges specified in this section 5.

5.2.11 Notices

Sections 2.1 and 2.2 of this revenue statement set out the council billing frequency and method that will be applied to the collection of these utility charges.

Maroochydore City Centre Priority Development Area – Waste Management Utility Charge - Map



5.3 Holding Tank Charge

5.3.1 Basis of Charge

Utility charges for waste management, including cleansing and waste removal activities, are levied pursuant to section 94(1)(b)(ii) of the *Local Government Act 2009* for the purpose of defraying the costs of operating, maintaining and managing the collection and disposal of waste from all lands and premises in council's local government area.

5.3.2 Charge to Apply

Charges shall apply to all lands and/ or premises within the council area with a holding tank. Services shall be provided in all cases sufficient to cater for the quantity of waste generated at each premises in accordance with section 5.3.4.

Holding Tank pump out charges are based on a maximum litreage of 5000 litres per service. Quantities in excess of 5000 litres are charged at a per litre rate in accordance with council's Register of General Cost-Recovery Fees and Commercial Charges.

Additional services outside of a premises set service frequency are available and are charged in accordance with council's Register of General Cost-Recovery Fees and Commercial Charges.

5.3.3 Service Frequencies

Service cancellations and/ or suspensions are not permitted for premises that are intermittently occupied such as holiday homes. Such premises, which are intermittently occupied for a portion of the year, are required to pay the full annual charge for their set service frequency. Permanently occupied premises which will be vacant for a minimum of three services may be subject to a service suspension upon lodgement of application to and approval by Waste and Resource Management.

Following cancellation or suspension of a holding tank service, it is the owners' responsibility to contact council to recommence the holding tank service. Council requires 48 hours' notice to recommence a cancelled or suspended holding tank service.

Service frequencies less than 4 weekly are available through a Cyclic Service frequency and are charged in accordance with council's Register of General Cost-Recovery Fees and Commercial Charges.

After hours services defined as overnight between 6pm to 6am Monday through to Saturday and all hours Sunday to Monday 6am are charged in accordance with council's Register of General Cost-Recovery Fees and Commercial Charges.

5.3.4 Calculation of Charge

All charges shall be in accordance with the Charge table details as listed below.

Holding Tank Services	Total Annual Charge
52 services (weekly)	\$5740
26 services (fortnightly)	\$2870
13 services (4 weekly)	\$1435

5.3.5 Additional Charges

Waste Management charges for extra holding tank services are issued via a Sundry Debtor Invoice. These charges are outlined in council's Register of General Cost-Recovery Fees and Commercial Charges.

Charges which remain outstanding for a period greater than 90 days after the due date for payment will be transferred to the associated rate account and included on a supplementary rate notice.

5.3.6 Discounts and Concessions

NO early payment discounts as shown in section 2.3 and council pensioner concessions as shown in section 2.4 shall be applied to these charges.

5.3.7 Notices

Sections 2.1 and 2.2 of this Revenue Statement sets out the council billing frequency and method that will be applied to these charges.

5.4 Definitions

In this section 5, the following definitions apply:

bulk waste container, means the waste container with capacity of 1m³ or more.

commercial premises, means any of the following types of premises:

- (a) a hotel, motel, caravan park, cafe, food store or canteen
- (b) an assembly building, institutional building, kindergarten, child minding centre, school or other building used for education
- (c) premises where a sport or game is ordinarily played in public
- (d) an exhibition ground, show ground or racecourse
- (e) an office, shop or other premises where business or work is carried out.

commercial waste, means waste, other than green waste, recyclable waste, interceptor waste or waste discharged to a sewer, produced as a result of the ordinary use or occupation of commercial premises.

community titles scheme, see section 10 of the *Body Corporate and Community Management Act 1997*.

compactor waste container, means a waste container fitted with a mechanical device which is capable of compacting the content of the waste container.

domestic clean-up waste, means non-putrescible, dry and inoffensive waste, other than green waste or recyclable waste, produced as a result of a clean-up of domestic premises.

domestic premises, means any of the following types of premises:

- (a) a single unit private dwelling
- (b) premises containing 2 or more separate flats, apartments or other dwelling units
- (c) a boarding house, hostel, lodging house or guest house.

domestic waste, means waste, other than domestic clean-up waste, green waste, recyclable waste, interceptor waste or waste discharged to a sewer, produced as a result of the ordinary use or occupation of domestic premises.

general waste means:

- (a) waste other than regulated waste; and
- (b) any of the following:
 - (i) commercial waste
 - (ii) domestic waste
 - (iii) recyclable waste.

green waste, means grass cuttings, trees, bushes, shrubs, tree lopping, bushes or shrubs, or similar matter produced as a result of the ordinary use or occupation of premises.

industrial waste, has the meaning given in *Local Law No. 3 (Community Health and Environmental Management) 2011.*

interceptor, has the meaning given in *Local Law No. 3 (Community Health and Environmental Management) 2011.*

interceptor waste, has the meaning given in Local Law No. 3 (Community Health and Environmental Management) 2011.

low noise waste container, means a waste container with a polymer component which is injection moulded from specially designed high-density polyethylene with a capacity of 660 litre or more.

occupier, of premises, means the person who has the control or management of the premises.

on property, for the collection of waste from a waste container at premises, includes:

- (a) entering the premises to retrieve the waste container from a collection point on the premises nominated by council; and
- (b) servicing the waste container; and
- (c) returning the waste container to the collection point nominated by council.

owner, of premises, means the person for the time being entitled to receive the rent for the premises or would be entitled to receive the rent for it if it were let to a tenant at a rent.

premises, includes each of the following:

- (a) domestic premises
- (b) government premises
- (c) industrial premises
- (d) commercial premises
- (e) a building and the land on which a building is situated.

rateable land, see Local Government Act 2009, section 93(2).

recyclable interceptor waste, means matter that is, or is intended to be, removed from a grease interceptor and taken elsewhere for processing into a non-toxic, non-hazardous and usable substance for sale.

recyclable waste:

- (a) means clean and inoffensive waste accepted under council's recycling service for the local government area of Council; but,
- (b) in sections 5.1 and 5.2, does not include green waste unless there is a specific reference to green waste.

regulated waste, see the Environmental Protection Regulation 2008.

standard general waste container, means a container of a type approved by the local government for storing domestic waste, commercial waste or recyclable waste at premises in the local government's area.

waste container, see standard general waste container.

waste, see Environmental Protection Act 1994, section 13.

6. SEPARATE CHARGES

6.1 Environment Levy

6.1.1 Basis of Charge

Separate charges are to be levied under section 94(1)(b)(iii) of the *Local Government Act* 2009 pursuant to section 103 of the Local Government Regulation 2012.

The Environment Levy, a separate charge, will be made and levied for the 2019/20 financial year on all rateable land in the Sunshine Coast Regional Council area to fund the costs of a range of strategic environmental management initiatives including:

- The acquisition, protection and management of environmentally significant land;
- Environmental projects that assist in the protection and management of our biodiversity, waterways and foreshores; and
- Engagement and support for the community that is involved in the protection and enhancement of the Sunshine Coast environment.

All expenditure of money raised by this levy will be in accordance with council's Environment Levy Policy.

6.1.2 Charge to Apply

The applicable charge for the financial year ended 30 June 2020 will be \$76. The charge will apply to all rateable land within the Sunshine Coast Regional Council area.

6.1.3 Exclusions

That land which is owned or otherwise under the control of the council but not leased; <u>OR</u> that land which is specifically excluded from the provision of such a service by council.

6.1.4 Basis of Charge Calculation

The amount of the charge has been calculated on the basis of the estimated cost to implement the initiatives. Council considers that the benefit to any particular rateable land from the range of strategic environmental management initiatives listed in section 6.1.1 cannot be distinguished from the benefit to any other particular rateable land. Accordingly a separate charge of \$76 per annum is to be levied equally on all rateable land in the region.

All rateable land in the region will benefit from the range of strategic environmental management initiatives listed in section 6.1.1 that are funded by the charge.

6.1.5 Discounts and Concessions

An early payment discount as shown in section 2.3 and council pensioner concessions as shown in section 2.4 will NOT apply to this charge.

6.1.6 Notices

Sections 2.1 and 2.2 of this Revenue Statement sets out the council billing frequency and method that will be applied to this charge.

6.2 Transport Levy

6.2.1 Basis of Charge

Separate charges are to be levied under section 94(1)(b)(iii) of the *Local Government Act 2009* pursuant to section 103 of the Local Government Regulation 2012. The Transport Levy, a separate charge, will be made and levied for the 2019/20 financial year on all rateable land in the Sunshine Coast Regional Council area to fund strategic transport infrastructure, services and initiatives, including major initiatives in the region in accordance with council's Transport Levy Policy, to achieve outcomes and undertake activities including but not limited to:

- Utilising transport levy revenue to fund or leverage selected eligible transport infrastructure for public transport or multi-modal outcomes that have priority but cannot be provided in a timely manner through existing funding mechanisms;
- Allowing council to influence State and Federal Government transport network investments, or bringing forward of investments, to attract State and Federal funding;
- Enabling council to enter into partnerships with the State Government, and potentially third party interests, to jointly fund selected eligible transport infrastructure and services;
- Enabling council to fund selected eligible initiatives, projects and services for community benefit:
- Enabling council to raise awareness within the community of travel choices, leading to a change of travel behaviour, to increase the use of sustainable transport and related network operation;
- An increased level of community awareness on the current and future transport issues facing the Sunshine Coast;
- Supporting public transport services through improvements to kerbside infrastructure
- Investing in works that have a genuine multi modal outcome, with significant benefit/s to
 public transport capability, including bus and transit priority measures on council roads
 and green links to provide penetration through developed areas; and
- Building a transport futures fund directed at achieving long term multi-modal transport infrastructure outcomes and key projects.

6.2.2 Charge to Apply

The applicable charge for the financial year ended 30 June 2020 will be \$44 per rateable property. The charge will apply to all rateable land within the Sunshine Coast Regional Council.

6.2.3 Basis of Charge Calculation

The amount of the charge has been calculated on the basis of the estimated cost to implement the initiatives. Council considers that the benefit to any particular rateable land from funding transport initiatives, in accordance with council's Transport Levy Policy cannot be distinguished from the benefit to any other particular rateable land. Accordingly a separate charge of \$44 per annum is to be levied equally on all rateable land in the region.

All rateable land in the region will benefit from the range of projects, activities, services and initiatives that are funded by the charge.

6.2.4 Discounts and Concessions

An early payment discount as shown in section 2.3 and council pensioner concessions as shown in section 2.4 will NOT apply to this charge.

6.2.5 Notices

Sections 2.1 and 2.2 of this Revenue Statement sets out the council billing frequency and method that will be applied to this charge.

6.3 Heritage Levy

6.3.1 Basis of Charge

Separate charges are to be levied under section 94(1) (b) (iii) of the *Local Government Act 2009* pursuant to section 103 of the Local Government Regulation 2012. The Heritage Levy, a separate charge, will be made and levied for the 2019/20 financial year on all rateable land in the Sunshine Coast Regional Council area to fund a cultural heritage program for the understanding, conservation, support, communication and advocacy for the heritage of the region in accordance with council's Heritage Levy Policy and Strategic Heritage Plan. Revenue from the Heritage Levy will be expended on a range of emerging priorities and key projects, as decided by council with advice from the Sunshine Coast Cultural Heritage Reference Group, as described below:

- Capital Works Programs: Includes heritage infrastructure building works, major conservation/preservation projects on council-owned heritage properties/places/objects;
- Major Projects and Initiatives: Includes major projects, place management plans, Aboriginal cultural heritage initiatives, interpretive studies, cultural tourism, and interpretive exhibitions;
- Partnerships and Incentives: Includes Community Partnerships Funding Program, community heritage sector development, Sunshine Coast Cultural Heritage Reference Group (SCCHRG) Heritage Advisory Service (HAS);
- Cultural Heritage Levy Management: Resourcing costs associated directly with the administration of the Heritage Levy.

6.3.2 Charge to Apply

The amount of the charge has been calculated on the basis of the estimated cost to implement the initiatives. The applicable charge for the financial year ended 30 June 2020 will be \$13. The charge will apply to all rateable land within the Sunshine Coast Regional Council.

6.3.3 Basis of Charge Calculation

Council considers that the benefit to any particular rateable land from the establishment of a heritage program for the management, protection and improvement of the region's heritage, which includes initiatives listed in section 6.3.1, cannot be distinguished from the benefit to any other particular rateable land. Accordingly a separate charge of \$13 per annum is to be levied equally on all rateable land in the region.

All rateable land in the region will benefit from the implementation of council's cultural heritage program and from the implementation of the initiatives listed in section 6.3.1 that are funded by the charge.

6.3.4 Discounts and Concessions

An early payment discount as shown in section 2.3 and council pensioner concessions as shown in section 2.4 will NOT apply to this charge.

6.3.5 Notices

Sections 2.1 and 2.2 of this Revenue Statement sets out the council billing frequency and method that will be applied to this charge.

APPENDIX 1 - OVERALL PLAN

Montville Beautification Levy

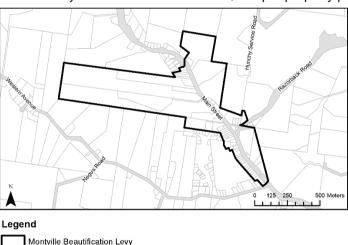
1. Special Rate for the improvement of the Montville Town Centre

During the 2019/20 financial year council will undertake works, namely the management, operation, promotion and development of the Montville Town Centre Beautification and Improvement Project, including cleaning and works for access to the Montville Town Centre.

2. The benefitted area to which the Special Rate applies

The special charge for the Montville Town Centre Beautification and Improvement Project, applies to all rateable land within the Sunshine Coast Regional Council local government area within the area delineated on the plan below, being properties on Main Street, Montville, between Western Avenue and Hoffman Close, Montville. The land or its occupier, within the benefited area delineated on the map below, specially benefits or will specially benefit, or has or will have special access to, the service, facility or activity supplied or provided.

A special rate of 0.1109 cents per dollar rateable valuation will be levied on each property within the benefited area, including strata titled units. Additionally, in accordance with section 94(10) of the *Local Government Regulation 2012* council has imposed a minimum amount of the special rate. For the 2019/20 financial year the minimum is set at \$264 per property per annum.



3. The service, facility or activity to be provided

Sunshine Coast Regional Council will undertake works, namely the management, operation, promotion and development of the Montville Town Centre Beautification and Improvement Project, including cleaning and works for access to the Montville Town Centre.

4. The estimated cost of implementing the Overall Plan

The overall cost of carrying out the service, facility or activity detailed above associated with the Montville Town Centre Beautification and Improvement Project is \$42,583 in the 2019/20 financial year.

5. The estimated time for implementing the Overall Plan

The Overall Plan provides for the costs associated with the Montville Town Centre Beautification and Improvement Project for the 2019/20 financial year. The estimated time for carrying out the Overall Plan is one year concluding on 30 June 2020.

APPENDIX 2 - OVERALL PLAN

Twin Waters Maintenance Charge

1. Special charge for Twin Waters Maintenance

The responsibilities for the maintenance of a number of stages of the Twin Waters Development were transferred to council prior to 2019/20. The previous Maroochy Shire Council, Lend Lease Developments (LLD) and representatives of the Twin Waters Future Maintenance Committee (FMC) determined how the maintenance for the Twin Waters Residential Community would be carried out into the future. The work undertaken has given the stakeholders a clear understanding of the asset types, service levels and issues surrounding the ongoing maintenance of the Twin Waters Residential Community.

2. The benefitted area to which the special charge applies

The special charge for Twin Waters Maintenance applies to all rateable land within the Sunshine Coast Regional Council local government area within the area delineated on the plan below. The land or its occupier specially benefits or will specially benefit, or has or will have special access to, the service, facility or activity supplied or provided. Properties subject to the special charge fall within the area delineated on the attached plan – Twin Waters Maintenance Benefit Area.

The special charge will be levied on all properties within the defined benefited area at differential levels according to the degree of benefit or special access, in council's opinion, to which the rateable property or its occupier is deemed to derive. The charge will be levied on the following basis:

Details	Amount
Living Choice Twin Waters Retirement Village (Property number 89200)	\$1175
All other properties	\$113

3. The service, facility or activity to be provided

Sunshine Coast Regional Council will provide a landscaping and maintenance service to the Twin Waters Residential Community over and above the standard level of service applied by the regional council.

4. The estimated cost of implementing the Overall Plan

The overall operational costs associated with the provision of the higher level Twin Waters Maintenance service for the 2019/20 financial year has been determined to be approximately \$126,051.

5. The estimated time for implementing the Overall Plan

The Overall Plan provides for the costs associated with contributing towards the operation of Twin Waters Maintenance service for the 2019/20 financial year. The estimated time for carrying out the Overall Plan is one year concluding on 30 June 2020.

Twin Waters Maintenance Charge Benefit Area





Twin Waters Maintenance Charge

APPENDIX 3 - OVERALL PLAN

Rural Fire Charge

1. Special charge for assistance to Sunshine Coast Rural Fire Brigades

Sunshine Coast Regional Council recognises that it is beyond the fundraising ability of the volunteers that staff the rural fire brigades within Sunshine Coast Regional Council local government area to raise the funds to meet their operational costs and to acquire and maintain the necessary equipment to conduct their activities. Therefore, to provide financial assistance to Sunshine Coast Rural Fire Brigade Groups and their constituent Rural Fire Brigades, council has resolved to make and levy a special charge for the 2019/20 financial year upon all rateable land within Sunshine Coast Regional Council area which will, in the council's opinion, specially benefit from the services provided by the Rural Fire Brigades listed below.

2. The benefitted area to which the special charges applies

Council has formed the opinion that the land or its occupier specially benefits or will specially benefit, or has or will have special access to, the service, facility or activity supplied or provided by the Rural Fire Brigades listed below. The special charge for the Rural Fire Charge applies to all rateable land within the Sunshine Coast Regional Council area not included within the Urban Fire Service Area and which falls within the Gazetted Rural Fire Brigade area maps for the Rural Fire Brigades listed below.

Rural Fire Charge

Rural Fire Board Area	Annual Charge
Belli Park	\$25
Bli Bli & District	\$25
Conondale	\$25
Beerwah & District	\$25
Crystal Waters Village	\$25
Doonan	\$25
Eudlo	\$25
Eumundi	\$25
Glasshouse Mountains	\$25
Ilkley & District	\$25
Image Flat/Cooloolabin	\$25
Keils Mountain	\$25
Kenilworth	\$25
Kureelpa	\$25
Landsborough	\$25
Maleny & District	\$25
Mapleton	\$25
Maroochy River	\$25
Montville	\$25
Obi Obi	\$25
Palmwoods	\$25

Rural Fire Board Area	Annual Charge
Peachester	\$25
Starlight	\$25
Valdora/Yandina Creek	\$25
Verrierdale	\$25
West Woombye	\$25
Yandina/North Arm	\$25

3. The service, facility or activity to be provided

The funds raised by the special charge will assist the Brigades within the Sunshine Coast Regional Council local government area by providing funding for the purchase of equipment and operational costs and training initiatives required by the Queensland Fire and Emergency Services. This will enable the Brigades to direct more time toward:

- (a) prevention of rural fires;
- (b) education of residents; and
- (c) training of volunteers.

4. The estimated cost of implementing the Overall Plan

The estimated cost of implementing the Overall Plan is \$478,500. Council will distribute these funds to the various Rural Fire Brigade Groups in accordance with the following procedures:

- 4.1 Each Rural Fire Brigade Group (listed below at section 4.4 of this plan) is to determine the proposed distribution calculation of Levy Funds in consultation with the Sunshine Coast Rural Fire Brigade Finance Committee;
- 4.2 The council generates two rate runs per financial year. Following the first rate run of the year the rural fire levy funds collected by the council will be available for payment to each Rural Fire Brigade Group; and
- 4.3 To obtain the full amount of the moneys levied by the Sunshine Coast Regional Council by way of the special charge, the full amount being available following the second rate run of the year, each Rural Fire Brigade must submit to the Queensland Fire and Emergency Services (Caloundra Office) Area Director Rural Operations and their Rural Fire Brigade Group (listed below at section 4.4) the following:
 - (a) audited statements of expenditure and receipts from the Rural Fire Brigade for the 2018/19 financial year's operations;
 - (b) estimates (budget) of the 2019/20 financial year's operations for the Rural Fire Brigade, being part of a three year rolling plan;
 - (c) details of the composition of the Brigade;
 - (d) minutes of the annual meeting of the Rural Fire Brigade; and
 - (e) details of outstanding equipment requisitioned from the State Government and the anticipated time frame (if applicable).

When the Queensland Fire and Emergency Services (Caloundra Office) Area Director Rural Operations is satisfied that the documentation submitted meets the requirements set out at section 4.3 of this plan, the Area Director will then submit a recommendation by March 2020 to the Chief Finance Officer of the council to distribute all of the funds raised by the special charge.

Upon receipt of the above recommendation, the Chief Finance Officer of the council is authorised to consider and approve the forwarding of all of the funds raised by the special charge to the Rural Fire Brigade Group.

- 4.4 The Rural Fire Brigade Groups within the Sunshine Coast Regional Council area are:
 - Maroochy North Rural Fire Brigade Group
 - Maroochy South Rural Fire Brigade Group
 - Caloundra Rural Fire Brigade Group.

The amount of levy funds to be distributed to each of the Rural Fire Brigade Groups is to be the amount of the funds raised by the special charge from the designated service area of the brigades that make up each Rural Fire Brigade Group.

5. The estimated time for implementing the Overall Plan

This Overall Plan provides for the costs associated with contributing towards the purchase of equipment, for operational costs and training initiatives by the Rural Fire Brigades and Rural Fire Brigade Groups for the 2019/20 financial year. The estimated time for carrying out the Overall Plan is one year concluding on 30 June 2020.

APPENDIX 4 - OVERALL PLAN

Brightwater Estate Landscaping Charge

1. Special charge for Brightwater Estate Landscaping

Responsibility for the maintenance of the Brightwater Estate has been transferred to council progressively. Sunshine Coast Regional Council and the developer, Stockland, determined how the maintenance for the Brightwater Estate would be carried out into the future. The work undertaken has given the stakeholders a clear understanding of the asset types, service levels and issues surrounding the ongoing maintenance of the Brightwater Estate.

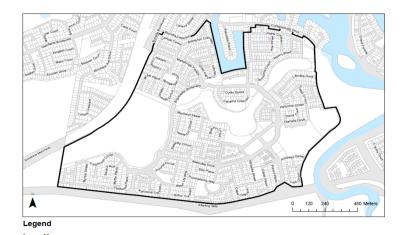
2. The benefitted area to which the special charge applies

Brightwater Estate Landscaping Charge

The special charge for Brightwater Estate Landscaping applies to all rateable land within the Sunshine Coast Regional Council local government area within the area delineated on the plan below. The land or its occupier specially benefits or will specially benefit, or has or will have special access to, the service, facility or activity supplied or provided. Charges will commence progressively on each registered plan comprising the Brightwater Estate two years after the date of registration of the plan with the Registrar of Titles. All rateable lots on the registered plans within the area delineated on the attached plan of the Brightwater Estate are subject to this charge.

The special charge will be levied according to the degree of benefit or special access, in council's opinion, to which the land or the occupier of the land is deemed to derive. The charges so made will be applied to all rateable properties, the land or the occupier, pro-rata and commencing two years after each lot was registered. The charge will be levied on the following basis:

Details	Amount
Brightwater Shopping Centre (Property number 232054)	\$3670
Brightwater Hotel (Property number 232595)	\$1835
All other properties	\$141



3. The service, facility or activity to be provided

Sunshine Coast Regional Council will provide a landscaping and maintenance service to the Brightwater Estate over and above the standard level of service applied by the regional council.

4. The estimated cost of implementing the Overall Plan

The overall operational costs associated with the provision of the higher level Brightwater Estate landscaping service for the 2019/20 financial year has been determined to be approximately \$301.212.

5. The estimated time for implementing the Overall Plan

The Overall Plan provides for the costs associated with contributing towards the operation of Brightwater Estate Landscaping service for the 2019/20 financial year. The estimated time for carrying out the Overall Plan is one year concluding on 30 June 2020.

APPENDIX 5 - OVERALL PLAN

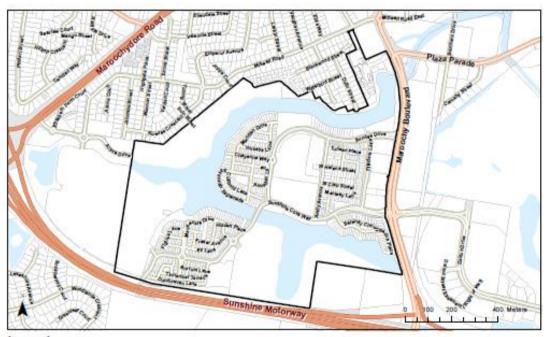
Sunshine Cove Maintenance Charge

1. Special charge for Sunshine Cove Maintenance

The responsibilities for the maintenance of a number of stages of the Sunshine Cove Development were transferred to council on 17 March 2011. Sunshine Coast Regional Council and Felix Hill Pty Ltd (as trustee for The Sunshine Unit Trust) determined how the maintenance for the Sunshine Cove Residential Community would be carried out into the future.

2. The benefitted area to which the special charge applies

The special charge for Sunshine Cove Maintenance applies to all rateable land within the Sunshine Coast Regional Council local government area within the area delineated on the plan below. The land or its occupier specially benefit or will specially benefit, or has or will have special access to, the service, facility or activity supplied or provided. Properties subject to the special charge fall within the area delineated on the plan below. As new lots are registered within the Sunshine Cove Development they will be subject to the charge in this financial year if they fall within the area delineated on the below map of the Sunshine Cove Development. The annual charge will be pro-rata and commence from the date of registration of the lot.



Legend Levy Name

Sunshine Cove Levy

The special charge will be levied on all properties within the defined benefited area at differential levels according to the degree of benefit or special access, in council's opinion, to which the land or occupier of the land is deemed to derive. The charge will be levied on the following basis:

Details	Amount
Sunshine Cove Retirement Village (future)	\$1158
All other properties	\$132

3. The service, facility or activity to be provided

Sunshine Coast Regional Council will provide a landscaping and maintenance service to the Sunshine Cove Residential community over and above the standard level of service applied by the regional council.

4. The estimated cost of implementing the Overall Plan

The overall operational costs associated with the provision of the higher level Sunshine Cove maintenance service for the 2019/20 financial year has been determined to be approximately \$127,574.

5. The estimated time for implementing the Overall Plan

The Overall Plan provides for the costs associated with contributing towards the operation of Sunshine Cove Maintenance service for the 2019/20 financial year. The estimated time for carrying out the Overall Plan is one year concluding on 30 June 2020.

APPENDIX 6 - OVERALL PLAN

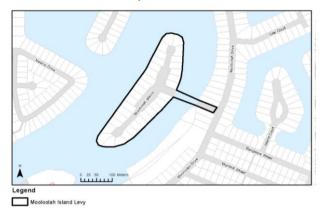
Mooloolah Island Maintenance Charge

1. Special charge for Mooloolah Island Maintenance

A request was made to council from members of Mooloolah Island residents, that council investigate the opportunity to implement a special charge for an above normal standard maintenance to streetscapes. A survey was posted to all 34 rateable properties on 23 February 2013, with 28 responses received by council. Of those responses, 24 residents voted YES which is 85.7% majority in favour of the levy. The survey letter stated a 75% acceptance level would be required for the levy to be initiated. The council and Mooloolah Island Residential Community decided on the scope of works to be delivered into the future which provides a higher service standard to lawn areas

2. The benefitted area to which the special charge applies

The special charge for Mooloolah Island Maintenance applies to all rateable land within the Sunshine Coast Regional Council local government area within the area delineated on the plan below. The land or its owner specially benefits or will specially benefit, or has or will have special access to, the service, facility or activity supplied or provided. Properties subject to the special charge fall within the area delineated on the plan below.



A special charge of one hundred and fifty four dollars (\$154) for the financial year ended 30 June 2020 for Mooloolah Island Maintenance Charge applies to all rateable properties which will, in the council's opinion, specially benefit from this service.

3. The service, facility or activity to be provided

Sunshine Coast Regional Council will provide a landscaping and maintenance service to the Mooloolah Island residents over and above the standard level of service applied by the regional council.

4. The estimated cost of implementing the Overall Plan

The overall operational cost associated with the provision of the higher level Mooloolah Island maintenance service for the 2019/20 financial year has been determined to be \$5233.

5. The estimated time for implementing the Overall Plan

The Overall Plan provides for the costs associated with contributing towards the operation of Mooloolah Island maintenance service for the 2019/20 financial year. The estimated time for carrying out the Overall Plan is one year concluding on 30 June 2020.

APPENDIX 7 - 2019/20 Land Use Codes

Land Use Code*	Land Use Code Title
01	Vacant urban land
02	Single dwelling
03	Multiple dwelling (dual occupancy, secondary dwelling or flats)
04	Large home site – vacant
05	Large home site – dwelling
06	Outbuilding
07	Guest house/private hotel/hostel/bed and breakfast
08	Community title scheme unit(s)
09	Group title multi or single dwelling or group title vacant land
10	Combined multiple dwelling and shop
11	Shop/office (single) with or without accommodation
12	Shops – shopping group (more than 6 shops)
13	Shops – shopping group (2 to 6 shops)
14	Shops – main retail or Shops – main retail (where the rateable value is less than \$3 million)
15	Shops – secondary retail or Shops – secondary retail (where the rateable value is less than \$3 million)
16	Drive-in shopping centres or Drive in shopping centres (where the rateable value is less than \$3 million)
17	Restaurant/fast food outlet
18	Special tourist attraction
19	Walkway/ramp
20	Marina
21	Retirement village, aged people home (non-medical care or mixed non-medical and medical care)
22	Car park
23	Retail warehouse
24	Sales area
25	Office(s)
26	Funeral parlour
27	Private hospital/convalescent home (medical care)
28	Warehouse & bulk Stores
29	Transport terminal

Land Use Code*	Land Use Code Title
30	Service station
31	Oil depots
32	Wharf
33	Builders yard & contractors yard
34	Cold stores & ice works
35	General industry
36	Light industry
37	Noxious/offensive industry
38	Advertising hoarding
39	Harbour industry
40	Extractive
41	Child care centre
42	Hotel & tavern
43	Motel
44	Nurseries/garden centres
45	Theatres/cinemas
46	Drive In theatres
47	Licensed club
48	Sports club/facilities
49	Caravan Park
50	Other club (non business)
51	Religious
52	Cemeteries
53	Secondary Land Use Code for commonwealth ownership only
54	Secondary Land Use Code for state ownership only
55	Library
56	Showgrounds/racecourses
57	Parks & gardens
58	Educational
59	Secondary Land Use Code for local government ownership only
60	Sheep grazing
61	Sheep breeding
64	Livestock grazing – breeding
65	Livestock grazing – breeding and fattening
66	Livestock grazing – fattening

Land Use Code*	Land Use Code Title
67	Goats
68	Dairy Cattle – quota milk
69	Dairy Cattle – non quota milk
70	Cream
71	Oil seeds
72	Vacant land – valuation discounted subdivided land
73	Grains
74	Turf farms
75	Sugar cane
76	Tobacco
77	Cotton
78	Rice
79	Orchards
80	Tropical Fruit
81	Pineapple
82	Vineyards
83	Small crops and fodder irrigated
84	Small crops and fodder non irrigated
85	Pigs
86	Horses
87	Poultry
88	Forestry & logs
89	Animals (special), boarding kennels/cattery
91	Transformers, utility installation
92	Defence Force establishments
93	Peanuts
94	Vacant rural land
95	Reservoir, dams, bores
96	Public hospitals
97	Welfare homes/institutions
99	Community protection centre
100	Sunshine Coast Airport, Sunshine Coast Airport Precinct

^{*} As determined by the Sunshine Coast Regional Council, based on the Land Use Codes provided by the Department of Natural Resources, Mines and Energy.

APPENDIX 8 – Development Types – Maroochydore City Centre Priority Development Area - Waste Management Charge

Defined Uses	Development Type
Bar	Non-residential - Type 1
Bulk landscape supplies	Non-residential - Type 2
Car Wash	Non-residential - Type 2
Caretakers accommodation	Residential
Child care centre	Non-residential - Type 2
Club (where licensed)	Non-residential - Type 1
Club (where not licensed)	Non-residential - Type 2
Community care centre	Non-residential - Type 2
Community residence	Residential
Community use	Non-residential - Type 2
Dual occupancy	Residential
Dwelling house	Residential
Dwelling unit	Residential
Educational establishment	Non-residential - Type 2
Emergency services	Non-residential - Type 2
Food and drink outlet	Non-residential - Type 1
Function facility	Non-residential - Type 2
Funeral parlour	Non-residential - Type 2
Garden centre	Non-residential - Type 2
Hardware and trade supplies	Non-residential - Type 2
Health care services	Non-residential - Type 2
Hospital	Non-residential - Type 2
Hotel	Non-residential - Type 1
Indoor sport and recreation	Non-residential - Type 2
Landing	Non-residential - Type 2
Major sport, recreation and entertainment facility	Non-residential - Type 2
Market	Non-residential - Type 2
Motel	Non-residential - Type 2
Multiple dwelling	Residential
Nightclub entertainment facility	Non-residential - Type 1
Office	Non-residential - Type 2
Outdoor sales	Non-residential - Type 2

Defined Uses	Development Type
Outdoor sport and recreation	Non-residential - Type 2
Parking station	Non-residential - Type 2
Place of worship	Non-residential - Type 2
Research and technology industry	Non-residential - Type 2
Residential care facility	Non-residential - Type 2
Resort complex	Non-residential - Type 2
Retirement facility	Non-residential - Type 2
Rooming accommodation	Non-residential - Type 2
Sales office	Non-residential - Type 2
Service industry	Non-residential - Type 2
Service station	Non-residential - Type 2
Shop	Non-residential - Type 2
Shopping centre	Non-residential - Type 2
Short term accommodation (other than a Motel)	Non-residential - Type 2
Showroom	Non-residential - Type 2
Telecommunications facility	Non-residential - Type 2
Theatre	Non-residential - Type 2
Tourist attraction	Non-residential - Type 2
Utility installation	Non-residential - Type 2
Veterinary services	Non-residential - Type 2



Strategic Policy		
2019/20 Revenue Policy		
Corporate Plan reference:	5.6 Information, systems and process underpin quality decisions and enhance customer relationships 5.6.19 – Sustainable financial position maintained	
Endorsed by Council on:	23 May 2019 Reference Number: OM19/76	
Manager responsible for policy:	Chief Financial Officer, Business Performance Group	

Policy purpose

The purpose of this Revenue Policy is to set out the principles used by Council for:

- levying rates and charges;
- granting concessions for rates and charges;
- recovering overdue rates and charges; and
- cost-recovery methods.

Policy outcome

The Revenue Policy will be applied by Council in the development of the annual budget for the 2019/20 financial year.

Policy scope

The Revenue Policy applies to all areas identified in Section 193 of the *Local Government Regulation 2012*.

Policy statement

The Levying of Rates and Charges

Council levies rates and charges to fund the provision of valuable services to our community. When adopting its annual budget Council will set rates and charges at a level that will provide for both current and future community requirements. Council will apply the principle of transparency in making rates and charges.

1. General Rates

General Rate revenue provides essential whole of community services not funded through subsidies, grants, contributions or donations received from other entities, or not provided for by other levies or charges. Council will consider all full cost recovery options before calculating the general rate.

Council is required to raise an amount of revenue it sees as being appropriate to maintain assets and provide services to the region as a whole. In deciding how that revenue is raised, Council has formed the opinion that a differential general rating scheme, based primarily on land use, provides the most equitable basis for the distribution of the general rate burden.

The rateable value for each property is the basis for determining the amount of the general rate levied. Council recognises that significant valuation fluctuations may have an adverse effect on pensioners. Council has implemented a Deferment of General Rates Policy to provide eligible pensioners with the opportunity to apply for a deferment of general rates.

2. Special and Separate Rates and Charges

Where appropriate Council will fund certain services, facilities or activities by means of separate or special rates or charges.

In accordance with Section 94 of the *Local Government Regulation 2012* Council will levy special rates and charges on certain properties that are considered to be specially benefited by the provision of a specific service, facility or activity.

Special rates are based on the rateable value of the land and special charges are a flat charge per property, where this is considered to provide a more equitable basis for the sharing of the cost.

In accordance with Section 103 of the *Local Government Regulation 2012* Council will levy a separate rate or charge on all rateable land in the region to fund a particular service, facility or activity where Council believes that the service, facility or activity is a key in achieving council's vision to be Australia's most sustainable region – healthy, smart, creative.

3. Other Charges

In general, Council will be guided by the principle of user pays in making all other charges.

The Levying of Rates and Charges

In levying rates and charges, Council will apply the principles of:

- consistency, by scheduling the issue of rate notices on a half yearly basis;
- communication, by advising ratepayers about rate notice issue dates and discount dates;
- clarity, by providing meaningful information on rate notices to enable ratepayers to clearly understand their responsibilities: and
- flexibility, by providing payment arrangements to ratepayers in financial difficulty, along with a wide array of payment options.

In making and levying rates and charges, Council will be guided by the principles of:

- equitable distribution of the general rates burden as broadly as possible;
- transparency in the making and levying of rates;
- flexibility, to take account of changes in the local economy;
- clarity in terms of responsibilities (council's and ratepayers') in regard to the rating process;
- National Competition Policy legislation where applicable; and
- having in place a rating regime that is efficient to administer.

The Purpose of and Granting of Concessions for rates and charges

Under Chapter 14, Part 10, section 121 of the *Local Government Regulation 2012* Council may grant a concession. The concession may only be of the following types;

- a rebate of all or part of the rates or charges;
- an agreement to defer payment of the rates and charges;
- an agreement to accept a transfer of unencumbered land in full or part payment of rates.

In accordance with Section 120(1)(a) of the *Local Government Regulation 2012*, Council has determined that eligible pensioners who are property owners are entitled to receive concessions on rates and various other services that Council provides to the community. The purpose of the concessions for pensioners are to assist pensioner property owners to remain in their own home by reducing the financial impact of rates and charges.

In accordance with Section 120(1)(b) of the *Local Government Regulation 2012* other charitable organisations, community groups, and sporting associations may also be entitled to concessions. The purpose of these concessions is to encourage and support charitable organisations, community groups, and sporting associations as they contribute to the health and well-being of the community and the social cohesion of the region.

In accordance with Section 120(1)(d) of the *Local Government Regulation 2012* concessions may be granted if the concession will encourage the economic development of all or part of the local government area. In accordance with the provisions of the Sunshine Coast Investment Incentive Scheme an approved business or enterprise may be entitled to a concession in the form of a deferment of general rates for such period as Council may determine from time to time.

In exercising these concession powers Council will be guided by the principles of:

- transparency, by making clear the requirements necessary to receive concessions; and
- communication, by raising the awareness of target groups that may qualify for these concessions; and
- equity, by ensuring that all applicants of the same type receive the same concession.

The Recovery of Rates and Charges

Council will exercise its rate recovery powers pursuant to the provisions of Chapter 4 Part 12 of the *Local Government Regulation 2012* in order to reduce the overall rate burden on ratepayers, and will be guided by the principles of:

- equity, by treating all ratepayers in similar circumstances in the same manner;
- transparency, by making clear the obligations of ratepayers and the processes used by Council in assisting them to meet their financial obligations; and
- flexibility, by accommodating ratepayers' needs through short-term payment arrangements.

Cost Recovery Fees

All fees and charges will be set with reference to full cost pricing. Cost recovery fees will be charged up to a maximum of full cost. Commercial charges will be at commercial rates. Council acknowledges the community benefit associated with not-for-profit organisations and Traditional Owners conducting activities on the Sunshine Coast. All not-for-profit organisations are exempt from cost recovery fees for applications to conduct activities requiring an approval on public and private land within the region. All applications from Traditional Owners of the Kabi Kabi and Jinibara people are exempt from cost-recovery application fees in relation to

tourism and cultural business activities occurring on community land within the Sunshine Coast Regional Council local government area.

New Development Costs

Developer contributions for infrastructure are determined each year in accordance with the philosophy that a developer should pay reasonable and relevant contributions towards the capital cost of the provision of infrastructure to meet past and future augmentation costs associated with this new development, subject to State Government requirements. Infrastructure agreements are negotiated outcomes between Council and the developer.

Guiding principles

Council is required to prepare and adopt a Revenue Policy in accordance with Section 193 of the *Local Government Regulation 2012*. The Revenue Policy must be reviewed annually and in sufficient time to allow an annual budget that is consistent with the Revenue Policy to be adopted for the next financial year.

Accordingly, the principles contained within the Revenue Policy are applied in the determination of the Revenue Statement, rates, fees and charges.

Roles and responsibilities

All council staff are bound by the principles outlined in this policy in determining the level of rates, fees and charges, and in the application of concessions relating to those rates, fees and charges.

Measurement of success

Financial sustainability indicators remain within target ranges and Council maintains a strong financial position through adequate and equitable revenue streams.

Definitions

All words within this policy have the meaning assigned under the Dictionary from the schedule contained within the *Local Government Regulation 2012*.

Related policies and legislation

Local Government Act 2009

Local Government Regulation 2012



Strategic Policy	
2019/20 Debt Policy	
Corporate Plan reference:	5.6 Information, systems and process underpin quality decisions and enhance customer relationships5.6.19 – Sustainable financial position maintained
Endorsed by Council on:	23 May 2019 Reference Number: OM19/74
Manager responsible for policy:	Chief Financial Officer, Business Performance Group

Policy purpose

The purpose of this policy is to ensure the sound management of Council's existing and future, debt

Policy outcome

The policy will provide clear guidance for staff in the management of Council's debt portfolio and maintenance of appropriate debt and debt service levels.

Policy scope

This policy applies to all Councillors and council staff and extends to all borrowing activities of Council and any controlled entities.

Policy statement

New borrowings will only be made to fund capital expenditure, for a period less than or equal to the estimated useful life of the asset(s) and for no more than 20 years.

New borrowings will be undertaken in accordance with the Queensland Treasury Corporation Guidelines, the *Statutory Bodies Financial Arrangements Act 1982* and Section 192 of the *Local Government Regulation* 2012.

Borrowing Purposes

- Council will not utilise loan funding to finance operating activities or recurrent expenditure.
- Council undertakes full analysis of all funding options as outlined in the Long Term
 Financial Forecast, including a forward program of capital works, to determine loan funding
 requirements.
- Council recognises that infrastructure demands placed upon Council can often only be met through borrowings, but will always be mindful of the additional cost incurred by the community when assets are acquired through borrowings, as this increases the cost of providing capital infrastructure.
- Council will endeavour to fund all capital renewal projects from operating cash flows and borrow only for new or upgrade capital projects, having regard to sound financial management principles and giving consideration to inter-generational equity for the funding of long term infrastructure projects.
- Where capital expenditure is deferred from one year to the next, the drawdown of approved loan funds will be reviewed to minimise interest expenses.
- Borrowings for infrastructure that provides a return on assets will take priority over borrowing for other assets.

Debt Term

Where capital projects are financed through borrowings, Council will repay the loans within a term not exceeding the life of those assets, and over a term that optimises cash flow efficiency. Loans undertaken for core Sunshine Coast capital investment are planned to be repaid within a twelve (12) year period. Loans undertaken for Region Making projects may have a term of greater than twelve years.

- If surplus funds become available, and where it is advantageous to Council, one-off loan repayments will be made to reduce the term of existing loans.
- In an environment of fluctuating interest rates, and where there is a distinct economic advantage to Council, consideration will be given to renegotiating any outstanding loans to obtain the best long-term benefit to Council.

Repayment Ability

Council will maintain close scrutiny of debt levels to ensure that relative sustainability indicators will not exceed target parameters recommended by Queensland Treasury Corporation and *Local Government Regulation 2012*.

Borrowing Sources

Council will raise all external borrowings at the most competitive rates available and from sources available as defined by legislation. Consideration will be given to provision of loans to business units from surplus cash reserves held by Council by way of an internal loan.

Proposed Borrowings

Proposed Borrowings planned for the current financial year and the next nine financial years are outlined in Appendix A, in accordance with Section 192 *Local Government Regulation 2012*.

Internal Loans

The provision and approval of an internal loan will depend on the availability of surplus funds at the time of application and the capacity of the business unit or operational activity to repay the loan.

- All applications for internal loans will be made by reference to the Finance
 Branch for consideration in accordance with the Long Term Financial Forecast.
- The term of the loan will be appropriate to the life of the asset being financed.
- In all cases, where business units are subject to the provisions of the National Competition Policy, the cost to the business unit will be no less than what would apply to an equivalent private sector business. The interest rate will be the sum of:
 - (a) the equivalent QTC borrowing rate for the proposed term;
 - (b) the QTC administration charge; and
 - (c) an additional margin above the QTC borrowing rate.
- The interest rate applicable to internal loans relating to operational activities of Council will be the actual borrowing cost from QTC including administrative charges.

Council may, upon reasonable notice being given, require repayment of part or all of the balance of the loan at any time, which would require the business unit to convert the outstanding balance of the loan to an external facility.

Provision for the repayment of the loan will be included in the annual budget for the business unit.

Guiding principles

The purpose of establishing this policy is to:

- Provide a comprehensive view of Council's long term debt position and the capacity to fund infrastructure growth for the region;
- Increase awareness of issues concerning debt management;
- Enhance the understanding between Councillors, community groups and council staff by documenting policies and guidelines;
- Demonstrate to government and lending institutions that Council has a disciplined approach to borrowing.

Roles and responsibilities

Pursuant to Section 192 *Local Government Regulation 2012*, Council must prepare a debt policy each year that states the new borrowings planned for the current financial year and the next nine financial years.

The Finance Branch will review the cash flow requirements prior to loan proceeds being drawn down to minimise interest expenses.

Measurement of success

Financial sustainability indicators remain within target ranges and the provision of necessary infrastructure is not constrained through the lack of capital funding.

Details of outstanding loans will be reported annually in Council's Financial Statements and Annual Report.

Definitions

Business unit – A business activity within Council structure subject to the application of full cost pricing principles as defined under the National Competition Policy.

Inter-generational equity – This relates to the fairness of the distribution of the costs and benefits of a policy when costs and benefits are borne by different generations (i.e. the principle whereby those who derive a direct benefit from the service or infrastructure provided actually pay for that service).

QTC - Queensland Treasury Corporation.

Related policies and legislation

- · Local Government Act 2009
- Local Government Regulation 2012
- Statutory Bodies Financial Arrangements Act 1982
- Statutory Bodies Financial Arrangements Regulation 2007

Version control:

Version	Reason/ Trigger	Change (Y/N)	Endorsed/ Reviewed by	Date
1.0	Adopted			2 June 2015
1.1	Annual Review	Υ		19 February 2016
	Endorsement		Council	16 June 2016
1.2	Annual Review	Υ		
	Endorsement		Council	15 June 2017
1.3	Annual Review	Υ		
	Endorsement		Council	17 May 2018
1.4	Annual Review	Υ		
	Endorsement		Council	23 May 2019

[©] Sunshine Coast Regional Council 2009-current. Sunshine Coast Council™ is a registered trademark of Sunshine Coast Regional Council.

Appendix A

Schedule of proposed external borrowings:

\$'000	2020	2021	2022	2023	2024	2025	2026	2027	2028	2029
SCC Business Units	\$39,381	\$66,046	\$42,904	\$22,204	\$11,870	\$11,877	\$6,491	\$16,691	\$5,621	\$1,305
Maroochydore City Centre Project	\$10,000	\$0	\$0	\$0	\$0	\$15,000	\$30,000	\$0	\$0	\$5,000
Sunshine Coast Airport Runway	\$126,675	\$22,447	\$0	\$0	\$0	\$0	\$0	\$0	\$0	\$0
Sunshine Coast International Broadband Network	\$2,602	\$0	\$0	\$0	\$0	\$0	\$0	\$0	\$0	\$0
	\$178,658	\$88,493	\$42,904	\$22,204	\$11,870	\$26,877	\$36,491	\$16,691	\$5,621	\$6,305

Note that Council operates a central treasury model and as such does not generally provide debt funding for specific projects or assets but rather uses debt funding to finance Council's balance sheet, with the exception being for strategic projects.



Strategic Policy					
2019/20 Investment Policy					
Corporate Plan reference:	5.6 Information, systems and process underpin quality decisions and enhance customer relationships5.6.19 – Sustainable financial position maintained				
Endorsed by Council on:	23 May 2019 Reference Number: OM19/75				
Manager responsible for policy:	Chief Financial Officer, Business Performance Group				

Policy purpose

The intent of this document is to outline Sunshine Coast Council's investment policy and guidelines regarding the investment of surplus funds and the management of Council's foreign exchange (FX) exposure with the objective to maximise earnings within approved risk guidelines and to ensure the security of funds.

Policy outcome

Maximised investment earnings within investment parameters whilst ensuring the security of funds.

Policy scope

This policy applies to the investment of all funds held by Sunshine Coast Council (Council).

Policy statement

Council will maintain an active investment strategy with the following goals:

- Maximise investment returns from investment activities
- Exceed the benchmark of the Bloomberg AusBond Bill (BAUBIL) Index
- Invest only in investments as authorised under current legislation
- Invest only with approved institutions
- Invest to protect capital value of investments
- Minimise risk exposure by holding foreign currency in approved Foreign Exchange (FX) accounts
- Invest only in FX accounts as authorised by the Queensland Treasurer
- Ensure transaction and translation exposures on Council's Financial Statements are identified and managed as per AASB 121 The Effects of Change in Foreign Exchange Rates.

Guiding principles

Council's overall objective is to invest its funds at the most advantageous rate of interest available to it at the time, for that investment type, and in a way that it considers most appropriate given the circumstances. The investment portfolio will maintain sufficient liquidity to meet all reasonably anticipated operating cash flow requirements of Council, as and when they fall due, without incurring significant transaction costs due to being required to recall an investment

Investment activities shall preserve capital as a principal objective of the investment portfolio. Investments will be performed in a manner that seeks to ensure security of principal of the overall portfolio. This would include managing credit risk, interest rate risk and FX risk within given risk management parameters and avoiding any transactions that would prejudice confidence in Council or its associated entities.

Credit Risk

Council will evaluate and assess credit risk prior to investment. Credit risk is the risk of loss due to the failure of an investment issuer or guarantor. The investment officers will minimise credit risk in the investment portfolio by prequalifying all transactions including the brokers/securities dealers with which they do business, diversify the portfolio and limit transactions to secure investments.

Interest Rate Risk

The investment officers shall seek to minimise the risk of a change in the market value of the portfolio because of a change in interest rates. This would be achieved by considering the cash flow requirements of Council and structuring the portfolio accordingly to avoid having to recall securities prior to maturity. Secondly, interest rate risk can be limited by investing in shorter term securities (i.e. less than 12 months).

FX Risk

Council will hold foreign currency in approved FX accounts to minimise the FX risk to cash balances. FX or exchange rate risk is a financial risk that exists when a financial transaction is denominated in a currency other than that of the Council.

AASB 121 The Effects of Change in Foreign Exchange Rates provides guidance on the presentation of foreign currency transactions on the Financial Statements. AASB 121 requires FX transactions to be recorded in Council's Financial Statements in AU\$ using the spot exchange rate on the date of the transaction.

Investment Parameters and Guidelines

Council investments are limited to those prescribed by Section 6 of the *Statutory Bodies Financial Arrangements Act 1982* (hereafter "SBFAA") for local governments with Category 2 investment powers, which allows for investment with Queensland Treasury Corporation or Queensland Investment Corporation, along with a range of other high-rated counterparties without further approval.

The SBFAA includes a list of prohibited investments that require Treasurer approval including derivative based instruments, non-Australian dollars and maturity maximum greater than three years.

Council will ensure appropriate approvals are obtained prior to investing in FX accounts.

It is noted that for the purposes of this investment portfolio, the percentage limits apply effective from the date of purchase as a percentage of the market value of the portfolio. No more than 20 per cent of the portfolio is to be invested in Floating Rate Notes.

The following table sets Council's investment parameters, where maximum percentage of funds can be invested within each category:

Short Term Rating (S&P Global Ratings) or equivalent	Individual Counterparty Limit	Total Limit
QIC / QTC Pooled Cash Management Fund	100%	100%
A-1+ Financial Institutions	60%	100%
A1+ Bond Mutual Funds	30%	50%
A-1 Financial Institutions	50%	100%
A-2 Financial Institutions	45%	90%
A-3 Financial Institutions	10%	30%
Unrated	Nil	Nil

Maturity

The maturity structure of the portfolio will reflect a maximum term to maturity of three (3) years and includes an interest rate reset of no longer than twelve (12) months.

Authority

Council has been granted authority to exercise Category 2 investment power under Part 6 of the SBFAA.

Authority for implementation of the Investment Policy is delegated by Council to the Chief Executive Officer. The Chief Executive Officer has then delegated authority to the Group Executive Business Performance Group, and Chief Financial Officer in accordance with the *Local Government Act 2009*, Section 257 (1) (b) – Delegation of local government powers.

For the purposes of the appointment of an external fund manager pursuant to Section 59 of the SBFAA, to operate in a manner consistent with this policy will constitute compliance.

New investment products

A new investment product requires a full risk assessment by the Chief Financial Officer and Coordinator Financial Accounting (including compliance with the Act).

Breaches

Deposits are in the first instance deemed to be "unbreakable", that is, no early exit. Where Council holds an investment that is downgraded below the minimum acceptable rating level, as

prescribed under regulation for the investment arrangement, or where limits for different risk categories or where counterparty limits are breached, an assessment will be undertaken once the change becomes known. Any breach of this Investment Policy is to be reported to the Group Executive Business Performance Group and Chief Financial Officer.

Reporting on FX Transactions

Council is required upon opening the FX Account to provide a quarterly report to the Department of Local Government, Racing and Multicultural Affairs (DLGMA), which states the following:

- (i). All transactions using the FX Account; and
- (ii). The balance of the FX Account/s; and
- (iii). All Australian dollar transactions.

AASB 121 requires FX transactions to be recorded in Council's Financial Statements in AU\$ using the spot exchange rate on the date of the transaction. Term deposits held as at the 30th June each year will be translated to AU\$ on the Statement of Financial Position using the closing rate. Any exchange differences relating to FX currency monetary items will be recognised in the Statement of Comprehensive Income as exchange gains or losses in the period in which they arise.

Roles and responsibilities

The Group Executive Business Performance Group, and the Chief Financial Officer are authorised to invest Sunshine Coast Council's operating funds at their discretion in investments consistent with this Investment Policy and legislation. The Financial Accounting and Treasury Unit are responsible for the operations and management of the funds.

Investments will be managed with the care, diligence and skill that a prudent person would exercise in managing the affairs of other persons. This includes having in place appropriate reporting requirements that ensure the investments are being reviewed and overseen regularly.

Investment officers are to manage the investment portfolios not for speculation, but for investment and in accordance with the spirit of this Investment Policy. Investment officers are to avoid any transaction that might harm confidence in Council. They will monitor and manage cash flow when making an investment decision.

Ethics and conflicts of interest

Consideration will be given to ethical investment principles in determining the approved counterparty lists for investment of funds.

Investment officers/employees shall refrain from personal activities that would conflict with the proper execution and management of Sunshine Coast Council's investment portfolio. This includes activities that would impair the investment officer's ability to make impartial decisions.

This policy requires that employees and investment officers disclose to the Chief Executive Officer any conflict of interest on any investment positions that could be related to the investment portfolio.

Delegation of authority

Authority for implementation of the Investment Policy is delegated by Council to the Chief Executive Officer in accordance with the *Local Government Act* 2009, Section 257 (1) (b) – Delegation of local government powers.

Authority for the day-to-day management of Council's Investment Portfolio is to be delegated by the Chief Executive Officer to the Group Executive Business Performance Group, and the Chief

Financial Officer, in accordance with Section 259 of the *Local Government Act 2009*, and subject to regular reviews from the Chief Executive Officer.

Criteria of authorised dealers and broker

Council will maintain a list of authorised financial institutions and securities brokers that the investment officers may deal with. These financial intermediaries must have a minimum long term rating of at least either BBB+ (S&P Global Ratings) or the equivalent Fitch or Moody's ratings of BBB+ and Baa1 respectively.

All transactions undertaken on behalf of the investment portfolio of Council will be executed either by Sunshine Coast Council directly, or through securities brokers registered as Australian Financial Service Licensees (AFS) with an established sales presence in Australia, or direct issuers that directly issue their own securities which are registered on Sunshine Coast Council's approved list of brokers/dealers and direct issuers.

Safekeeping and custody

Each transaction will require written confirmation by the broker/dealer/bank. Council will hold security documents.

Measurement of success

A summary of investments, amount invested and comparison above benchmark, at a minimum, is included in the monthly Financial Performance Report to Council Ordinary Meetings.

The benchmark target is to be set equal to or above the Bloomberg AusBond Bank Bill (BAUBIL) Index.

Definitions

BBSW – The **Bank Bill Swap Rate**, commonly known as **BBSW**, is simply the *short term swap rate*. In Australia, BBSW is the term used for interest rate swaps of six months or less, anything dated longer than six months is simply referred to as a *swap rate*.

Bloomberg AusBond Bank Bill (BAUBIL) Index - widely considered to be the industry benchmark for short term cash fund performance and is used by market participants as a means of comparing the returns generated by the various cash funds available in the market.

Ethical Investment Principles – Investment in companies or industries that promote positive approaches to environmental, social and corporate governance issues; or the avoidance of investment in industries deemed harmful to health or the environment. These principles have been recognised by the United Nations Principles for Responsible Investment.¹

Financial Institution is defined as an authorised deposit-taking institution within the meaning of the *Banking Act 1959 (Cwlth)*, Section 5.²

¹ Further information on the United Nations Principles for Responsible Investment, including a schedule of Australian signatories, can be obtained from the following website http://www.unpri.org/principles/

² For a list of authorised deposit taking institutions, refer to the website of the Australian Prudential Regulation Authority: http://www.apra.gov.au/adi/

Investments are defined as arrangements that are undertaken or acquired for producing income and apply only to the cash investments of Sunshine Coast Council.

Market Value is the price at which an instrument can be purchased or sold in the current market.

QIC – Queensland Investment Corporation.

QTC - Queensland Treasury Corporation.

Closing Rate – is the spot exchange rate at the reporting date

Foreign Exchange Risk – (also known as FX Risk) is the financial risk of change in value due to changes in currency exchange rates

Spot Exchange Rate – is the exchange rate for immediate delivery.

Related policies and legislation

Statutory Bodies Financial Arrangements Act 1982

Statutory Bodies Financial Arrangements Regulation 2007

Local Government Act 2009

Banking Act 1959 (Cwlth)

AASB 121 The Effects of Change in Foreign Exchange Rates









ENVIRONMENTAL STATEMENT: Nautilus 100% Recycled is an environmentally responsible paper manufactured Carbon Neutral from 100% post consumer waste recycled paper in a process chlorine free environment under the ISO 14001 environmental management system.







BUDGET 2019/20

Healthy. Smart. Creative.



