8.2 APRIL 2023 FINANCIAL PERFORMANCE REPORT

File No:	Council Meetings
Author:	Coordinator Financial Services Business Performance Group
Attachments:	Att 1 - April 2023 Financial Performance Report Att 2 - Capital Grant Funded Project Report April 2023

PURPOSE

To meet Council's legislative obligations, a monthly report is to be presented to Council on its financial performance and investments.

EXECUTIVE SUMMARY

This monthly financial performance report provides Council with a summary of performance against budget as at 30 April 2023 in terms of the operating result and delivery of the capital program.

Operating Performance

Table 1: Operating Budget as at 30 April 2023

	Original Budget \$000	Current Budget \$000
Total Operating Revenue	535,020	546,939
Total Operating Expenses	503,237	522,939
Operating Result	31,783	24,000

Details of the monthly financial report are contained in Attachment 1.

OFFICER RECOMMENDATION

That Council receive and note the report titled "April 2023 Financial Performance Report".

FINANCE AND RESOURCING

This report sets out the details of Council's financial performance and investments for the month ending 30 April 2023 and meets Council's legislative reporting requirements.

CORPORATE PLAN

Corporate Plan Goal:	Our outstanding organisation
Outcome:	We serve our community by providing this great service.
Operational Activity:	S28 - Financial and procurement services – financial and
	procurement management and governance, ensuring effective business management and legislative compliance, coordination and development of Council's budget process, administration of financial systems, sundry debtors, accounts payable, financial and asset accounting, treasury, procurement, contract and supply functions.

CONSULTATION

Councillor Consultation

Consultation has been undertaken with the Portfolio Councillor, E Hungerford.

Internal Consultation

This report has been written in conjunction with advice from:

- Acting Group Executive Business Performance
- Chief Financial Officer

External Consultation

No external consultation is required for this report.

Community Engagement

No community engagement is required for this report.

Legal

This report ensures that Council complies with its legislative obligations with respect to financial reporting in accordance with Section 204 of the *Local Government Regulation 2012*.

Investment of funds is in accordance with the provisions of the *Statutory Bodies Financial Arrangements Act 1982* and the associated Regulations and the *Local Government Act 2009.*

Policy

Sunshine Coast Council's 2022/23 Investment Policy and

Sunshine Coast Council's 2022/23 Debt Policy.

Risk

Failure to achieve the budgeted operating result will negatively impact Council's capacity to complete its capital expenditure program.

Previous Council Resolution

Ordinary Meeting 23 February 2023 (OM23/9)

That Council:

- (a) receive and note the report titled "Budget Review 2 2022/23"
- (b) adopt Appendix A as tabled, pursuant to sections 169 and 170 of the Local Government Regulation 2012, Council's amended budget for 2022/23 financial year incorporating:
 - *(i) the statement of income and expenditure*
 - *(ii)* the statement of financial position
 - (iii) the statements of changes in equity
 - *(iv) the statement of cash flow*
 - (v) the relevant measures of financial sustainability
 - (vi) the long-term financial forecast
- (c) note the following documentation applies as adopted 23 June 2022

- (i) the Debt Policy
- (ii) the Revenue Policy
- (iii) the total value of the change, expressed as a percentage, in the rates and utility charges levied for the financial year compared with the rates and utility charges levied in the previous budget
- *(iv) the Revenue Statement and the rates and charges to be levied for the 2022/23 financial year and other matters as adopted 21 September 2022 and*
- (d) endorse the Minor Capital Works Program (Appendix B).

Ordinary Meeting 21 September 2022 (OM22/76)

That Council:

- (a) receive and note the report titled "Budget Review 1 2022/23"
- (b) adopt Appendix A as tabled, pursuant to sections 169 and 170 of the Local Government Regulation 2012, Council's amended budget for 2022/23 financial year incorporating:
 - *(i) the statement of income and expenditure*
 - (ii) the statement of financial position
 - (iii) the statements of changes in equity
 - (iv) the statement of cash flow
 - (v) the relevant measures of financial sustainability
 - (vi) the long-term financial forecast
 - (vii) the Debt Policy
 - (viii) the Revenue Statement
- (c) adopt Appendix A as tabled, pursuant to section 120, 121 and 122 of the Local Government Regulation 2012, Council grants a concession by way of a part rebate of the differential general rate levied, to those ratepayers described in section 2.4.4 in the 2022/23 Revenue Statement, subject to the eligibility criteria and conditions set out in section 2.4.4 in the 2022/23 Revenue Statement
- (d) note the following documentation applies as adopted 23 June 2022
 - *(i) the Revenue Policy*
 - (ii) the total value of the change, expressed as a percentage, in the rates and utility charges levied for the financial year compared with the rates and utility charges levied in the previous budget
 - (iii) the rates and charges to be levied for the 2022/23 financial year and other matters as adopted 23 June 2022
 - (iv) the Strategic Environment Levy Policy
 - (v) the Strategic Arts and Heritage Levy Policy
 - (vi) the Strategic Transport Levy Policy and
- (e) endorse the Minor Capital Works Program (Appendix B).

Related Documentation

2022/23 Adopted Budget

Critical Dates

There are no critical dates for this report.

Implementation

There are no implementation details to include in this report.


2022-23 BUDGET



Financial Performance Report

April 2023

Stronger. Better. <mark>Sustainable.</mark>



Statement of Income and Expenses



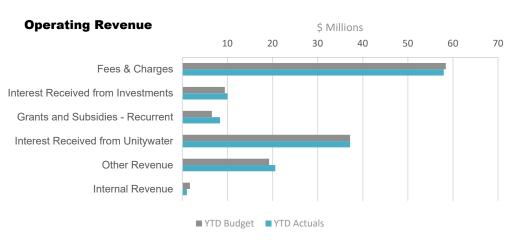
Statement of Income &	Expension	es					
	Ann	ual		ΥT	D		Annual
	Original	Current	Current	Actuals	Variance	Variance	Forecast
	Budget	Budget	Budget	¢000	¢000	0/	Budget
0	\$000	\$000	\$000	\$000	\$000	%	\$000
Operating Revenue	000.057	070 400	070.000	070.005	47	0.00/	070 404
Net Rates and Utility Charges	369,957	370,198	370,338	370,385	47	0.0%	370,19
Fees and Charges	70,045	67,857	58,405	57,949	(456)	(0.8%)	67,85
Interest Received from Investments	3,000	11,820	9,406	9,997	591	6.3%	11,82
Operating Grants and Subsidies	12,804	16,167	6,543	8,355	1,811	27.7%	16,26
Operating Contributions	320	320	242	233	(9)	(3.8%)	32
Unitywater Participation	52,438	52,438	37,182	37,182	-	-	52,43
Other Revenue	23,824	25,880	19,216	20,587	1,371	7.1%	25,88
Internal Sales/Recoveries	2,632	2,260	1,680	977	(703)	(41.8%)	2,18
Total Operating Revenue	535,020	546,939	503,013	505,665	2,652	0.5%	546,95
Operating Expenses							
Employee Costs	163,519	163,092	128,222	127,045	(1,177)	(0.9%)	163,09
Materials and Services	200,548	209,799	168,745	169,282	537	0.3%	209,89
Finance Costs	12,771	13,167	11,164	11,161	(3)	(0.0%)	13,42
Company Contributions	4,413	4,483	4,483	4,484	1	0.0%	4,48
Depreciation Expense	95,499	101,215	80,277	80,277	-	-	101,21
Other Expenses	23,292	24,447	19,439	20,443	1,004	5.2%	24,45
Recurrent Capital Expenses	3,195	6,737	6,737	10,975	4,238	62.9%	6,73
Total Operating Expenses	503,237	522,940	419,066	423,666	4,600	1.1%	523,29
Operating Result	31,783	24,000	83,947	81,999	(1,948)	(2.3%)	23,66
Conital Boyonya							
Capital Revenue	18,186	35,014	32,000	27 710	5,718	17.9%	48,52
Capital Grants and Subsidies Capital Contributions - Cash	32,000	32,000	32,000 26,983	37,718 26,983	5,716	0.0%	46,52 32,88
Capital Contributions - Cash Capital Contributions - Fixed Assets	50,417	50,417	20,963	20,963	0	0.0%	32,00 50,41
Total Capital Revenue	100,602	117,430	76,850	82,568	5,718	7.4%	131,82
Non-recurrent Expenses							
Profit/Loss on disposal, revaluation & impairment				2,769	2,769		
Movements in landfill and quarry	-	-	-	2,109	2,109	-	
provisions	3,010	3,010	2,509	2,509	-	-	3,01
Assets Transferred to Third Parties	-	-		37	37	-	
Total Non-recurrent Expenses	3,010	3,010	2,509	5,314	2,805	111.8%	3,01
Net Result	129,375	138,419	158,288	159,253	965	0.6%	152,48
Net Nesdit	123,375	130,413	130,200	155,255	305	0.0 /0	152,4

Council has a positive operating result of \$82 million, which is \$1.9 million below current budget as at 30 April 2023.

Council has an end of year forecast operating result of \$18.5 million, due to increasing depreciation expense and one off recurrent capital expenses.

The forecast net result of \$147 million, after capital revenue and non-recurrent expenses, provides and improved position to the expected budget of \$9 million.

Operating Result – April 2023



	Ann	Annual		ΥT	D		
	Original Budget	Current Budget	Current Budget	Actuals	Variance	Variance	
	\$000s	\$000s	\$000s	\$000s	\$000s	%	
Operating Revenue	535,020	546,939	503,013	505,665	2,652	0.5%	
Operating Expenses	500,042	516,203	412,329	412,691	362	0.1%	
Recurrent Capital Expenses	3,195	6,737	6,737	10,975	4,238	62.9%	
Operating Result	31,783	24,000	83,947	81,999	(1,948)	(2.3%)	
Capital Revenue	100,602	117,430	76,850	82,568	5,718	7.4%	
Non-recurrent Expenses	3,010	3,010	2,509	5,314	2,805	111.8%	
Net Result	129,375	138,419	158,288	159,253	965	0.6%	

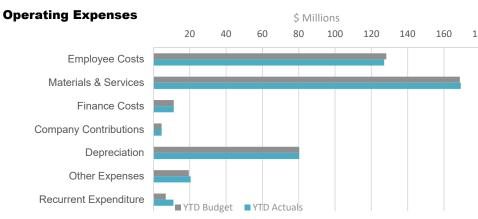
As at 30 April 2023, \$505.7 million operating revenue had been achieved which is \$2.65 million more than current budget.

Substantial Revenue Variance for the Period Ending April 2023								
	Annual			YTD				
	Original	Current	Current	Actuals	Variance	Variance	Forecast	
	Budget	Budget	Budget				Budget	
	\$000	\$000	\$000	\$000	\$000	%	\$000	
Operating Revenue								
Operating Grants and Subsidies	12,804	16,167	6,543	8,355	1,811	27.7%	16,261	
Other Revenue	23,824	25,880	19,216	20,587	1,371	7.1%	25,880	

Significant revenue variances:

- Operating Grants and Subsidies an additional \$1.6 million of emergency operations grants were received during March for disasters from February 2022.
- Other Revenue Council has received additional external revenue for environmental offset works

Operating Result – April 2023 (continued)



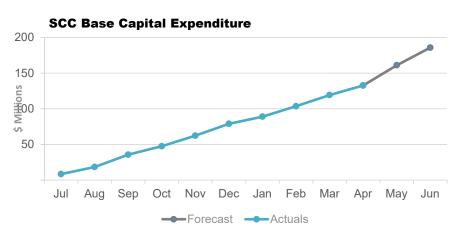
Operating Summary						
	Ann	ual		YT	D	
	Original	Current	Current	Actuals	Variance	Variance
	Budget	Budget	Budget			
	\$000s	\$000s	\$000s	\$000s	\$000s	%
Operating Revenue	535,020	546,939	503,013	505,665	2,652	0.5%
Operating Expenses	500,042	516,203	412,329	412,691	362	0.1%
Recurrent Capital Expenses	3,195	6,737	6,737	10,975	4,238	62.9%
Operating Result	31,783	24,000	83,947	81,999	(1,948)	(2.3%)
Capital Revenue	100,602	117,430	76,850	82,568	5,718	7.4%
Non-recurrent Expenses	3,010	3,010	2,509	5,314	2,805	111.8%
Net Result	129,375	138,419	158,288	159,253	965	0.6%

Substantial Expenditure Variance for the Period Ending April 2023								
	Annual		YTD				Annual	
	Original	Current	Current	Actuals	Variance	Variance	Forecast	
	Budget	Budget	Budget				Budget	
	\$000	\$000	\$000	\$000	\$000	%	\$000	
Operating Expenses								
Employee Costs	163,519	163,092	128,222	127,045	(1,177)	(0.9%)	163,092	
Materials and Services	200,548	209,799	168,745	169,282	537	0.3%	209,891	
Recurrent Capital Expenses	3,195	6,737	6,737	10,975	4,238	62.9%	6,737	

As at 30 April 2023, \$423.7 million had been expended resulting in a variance of \$4.6 million (1.1%) higher than budget.

- Employee Costs are below budget for the current financial year due to ongoing vacancies
- Recurrent capital expenses relates to works undertaken through Council's Capital Works Program that do not meet the definition of an asset under Accounting Standard AASB 116 Property Plant and Equipment. This predominately relates to the following programs –
 - Sunshine Coast Airport Runway Expansion
 - Information Technology
 - Transportation

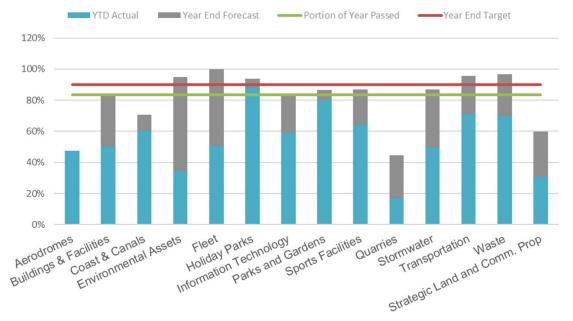
Capital Expenditure - April 2023



- As at 30 April 2023, \$176 million (60.1%) of Council's \$292.9 million Capital Works Program was financially expended.
- The Core Capital Program has progressed 65.9% of budget, an actual spend of \$138.6 million.
- Corporate Major Projects progressed 54%

-						
Capital Expenditure						
	Ann	ual	YTD		Year End	
	Original Budget \$000s	Current Budget \$000s	Actuals \$000s	% of FY Budget Spent	Forecast Year End Actual	Forecast Year End Variance to Budget
Core Capital Works Program						
Aerodromes	530	1,327	632	47.6%	617	(710)
Buildings and Facilities	21,764	20,116	10,078	50.1%	16,941	(3,175)
Coast and Canals	4,440	5,403	3,244	60.0%	3,827	(1,576)
Environmental Assets	3,840	2,697	930	34.5%	2,562	(135)
Minor Works	4,850	4,874	2,959	60.7%	4,287	(587)
Fleet	4,000	5,559	2,809	50.5%	5,559	-
Holiday Parks	4,095	2,112	1,866	88.3%	1,984	(128)
Information Technology	7,059	9,238	5,421	58.7%	7,696	(1,542)
Parks and Gardens	9,805	11,243	9,014	80.2%	9,725	(1,518)
Sports Facilities	8,575	9,452	6,046	64.0%	8,231	(1,221)
Quarries	610	242	41	16.8%	108	(134)
Stormwater	9,141	8,204	4,051	49.4%	7,120	(1,085)
Transportation	75,526	78,184	55,615	71.1%	74,815	(3,369)
Waste	52,546	51,683	35,941	69.5%	50,030	(1,653)
Total SCC Core Capital Program	206,781	210,334	138,647	65.9%	193,502	(16,833)
Corporate Major Projects	44,731	39,950	21,553	54.0%	28,963	(10,986)
Strategic Land and Commercial Properties	21,697	37,358	11,555	30.9%	22,358	. ,
Maroochydore City Centre	-	464	43	9.3%	43	. ,
Sunshine Coast Airport Runway	-	4,842	4,244	87.6%	4,842	. ,
Total Other Capital Program	66,428	82,614	37,394	45.3%	56,206	(26,408)
TOTAL	273,210	292,948	176,041	60.1%	249,708	(43,240)

Capital Expenditure - April 2023 (continued)



SCC Core % YTD spent compared to profiled budget by Program

Buildings and Facilities

- · Construction has commenced on stage 1 of the Kawana Waters regional aquatic centre upgrade project
- Procurement is underway for the replacement/refurbishment of 11 public amenity buildings throughout the region. This includes:
 - Buderim Lions Park, Buderim
 - Russell Family Park, Montville
 - Allan Walker Park, Buddina
 - QCWA Park, Landsborough
 - Sir Francis Nicklin Park, Palmwoods
 - Glenfields Neighbourhood Park, Mountain Creek
 - Frank McIvor Park, Currimundi
 - Outrigger Park, Minyama
 - Lemon Park, Palmwoods
 - Mary Cairncross, Maleny
 - Pioneer Park, Gheerulla
 - Matthew Flinders Rest Area, Beerburrum

Fleet

\$4.9 million of orders have been placed with delivery expected throughout the 2022/23 and following financial year.

Holiday Parks

Construction for the replacement of amenities at the Coolum Beach and Mudjimba holiday park are both finalised

Stormwater

Council's \$2.1 million stormwater pipe relining program has progressed with \$1.3 million in expenditure

Transportation

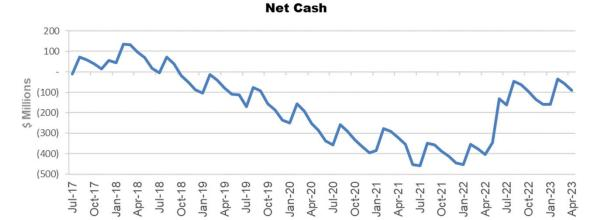
- Council's \$23 million road resurfacing and rehabilitation program has progressed 84% with a total expenditure
 of \$19.4 million.
- Council's \$2.3 million bus stop program has progressed 99% with a total expenditure of \$2.295 million.
- Construction continues for Council's major transport corridor upgrade at Brisbane Road Mooloolaba

Waste

Design and construction is progressing for the new material resource facility at the Nambour resource recovery centre.

Cash Flows and Balance Sheet





Cash and Balance Sheet - April 2023	
	Original Budget \$000s
CASH FLOWS	
Opening Cash	289,721
Net Cash Inflow/(Outflows) from:	
Operating Activities	78,211
Investing Activities	(177,162)
Financing Activities	19,509
Net Increase/(decrease) in Cash Held	(79,442)
Cash at year end	210,279
BALANCE SHEET	
Current Assets	269,810
Non Current Assets	6,319,144
Total Assets	6,588,954
Current Liabilities	136,038
Non Current Liabilities	541,261
Total Liabilities	677,299
Net Community Assets/Total Community Equity	5,911,655

- Council's cash at 30 April 2023 is \$342.6 million excluding trust
- Council's debt at 30 April 2023 is \$457 million

Debt

Sunshine Coast Council's debt program is governed by the 2022/23 Debt Policy, which was adopted with the Original Budget adoption on 23 June 2022.

New borrowings are undertaken in accordance with the Queensland Treasury Corporation Guidelines, the Statutory Bodies Financial Arrangements Act 1982 and Section 192 of the Local Government Regulation 2012.

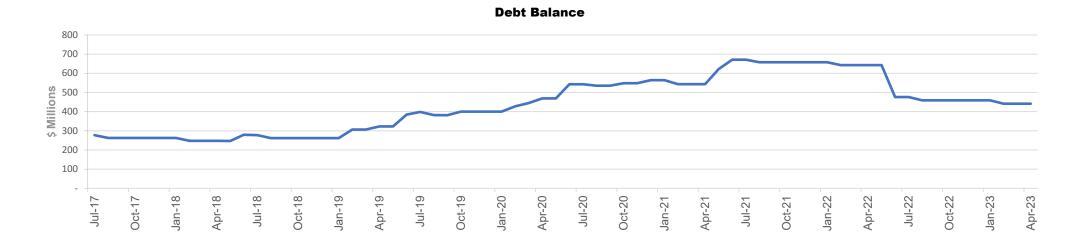
Council's debt as at 30 April 2023 is \$457 million.

In March 2023, Queensland Treasury Corporation completed the Credit Review process for Sunshine Coast Regional Council (SCRC). SCRC's credit rating has been affirmed as **Strong** with the outlook changed from Developing to **Neutral**.

The aim of the review is to determine Council's ability to service its current and future debt obligations; Identify credit and other risks which may affect Council's debt servicing capacity and the impact of such risks on Council's financial sustainability and; Determine a QTC credit rating and outlook.

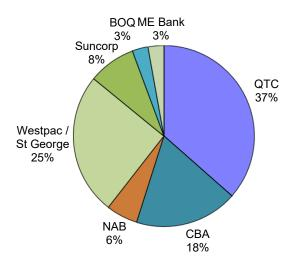
Debt - 2022/23				
	Opening Balance	Debt Redemption	New Borrowings	Closing Balance
	\$000	\$000	\$000	\$000
Sunshine Coast Council Core	345,766	16,680	34,200	363,286
Maroochydore City Centre	138,717	6,879	-	131,837
Total	484,483	23,559	34,200	495,124

Table 1: 2022/23 Adopted Debt Balance

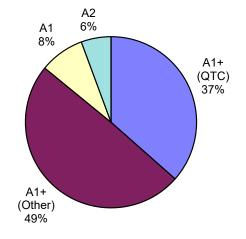


Investment Performance

Investment per financial institution (%)



Investment by Standard & Poor's (Short Term Credit Rating)



		ce - April 2023	
In	vestment Performance	co - Anril 2023	

Liquidity as at:		30/04/2023		Term deposits maturing:		
	\$'000's				\$'000's	Count
At-call accounts			within 30) days	40,000	4
QTC + CBA (excl. trust)	182,580	51.47%	30-59 da	iys	20,000	2
			60-89 da	iys	40,000	4
Maturities within 7 days	-	0.00%	90-179 d	lays	30,000	3
Total at-call	182,580	51.47%	180-364	days	30,000	2
Investment Policy Target		10.00%	1 year -	3 years	-	-
			Total		160,000	15

INVESTMENT SUMMARY (i	Investment Policy							
	30/04/2023		30/01/2023		30/04/2022		Individual Limit	Group Limits
A1+ (QTC)	129,525	37%	121,459	38.6%	202,185	83.3%	100%	100%
A1+ (Other)	175,184	49%	143,318	45.5%	30,601	12.6%	40%	100%
A1	30,000	8%	30,000	9.5%	-	0.0%	30%	50%
A2	20,000	6%	20,000	6.4%	10,000	4.1%	30%	45%
A3	-	0%	-	0.0%	-	0.0%	5%	10%
Total Funds	354,709		314,777		242,786			
FUND SUMMARY								
General Funds	342,580		302,720		232,414			
Trust Funds	12,129		12,058		10,371			
Total Funds	354,709		314,777		242,786			

All investment parameters remain within the guidelines established by the Investment Policy. ٠

• For the month ending 30 April 2023 Council had \$342.6 million cash (excluding Trust Fund), with an average interest rate of 4.42%, being 0.97% above benchmark. This is compared to the same period last year with \$232.4 million cash (excluding Trust Fund) with an average interest rate of 0.49%, being 0.61% above benchmark.

The benchmark used to measure performance of cash funds is Bloomberg AusBond Bank Bill index (BAUBIL). ٠

© Sunshine Coast Regional Council 2009-current. Sunshine Coast Council™ is a registered trademark of Sunshine Coast Regional Council∙



2022/23 Financial Year Grant Funding

						2022/23 Financ	ial Year Gra	nt Funding
	Description	Divisi	on	Suburb	Estimated Construction Start Month	Construction Completed Month	TOTAL Grant Revenue \$'000	Project Expenditure to date \$'000
Fede	eral Government						(\$24,015)	\$14,821
1	Roads to Recovery Program						(\$3,600)	
	······································						(++,+++)	
	Local Road and Community Infrastructure Grant Funding - Round 2 - Agree	nent end date 3	0 June 2	022			(\$1,107)	\$2,056
2	H3790 - LRCIP2 - Citrus Road Gravel Road Upgrade	Division	05	Palmwoods	August 2021	February 2022	(\$220)	\$3
3	H3799 - LRCIP2 - Zgrajewski Road Gravel Road Upgrade	Division	09	Yandina Creek	January 2022	November 2022	(\$400)	\$1.925
4	H3941 - LRCIP2 - Crosby Hill Road Pathway	Division	07	Buderim	July 2021	January 2022	(\$81)	\$16
5	H4223 - LRCIP2 - Scholars Drive to Columbia Street - Road Link	Division	06	Sippy Downs	May 2022	July 2022	(\$289)	\$112
6	K1484 - LRCIP2 - Meridan Way Lighting	Division	03	Meridan Plains	September 2021	November 2021	(\$35)	\$0
7	K1492 - LRCIP2 Spray Seal - Old Gympie Road Resurfacing	Division	01	Glass House Mountains	October 2021	October 2021	(\$17)	\$0
8	K1493 - LRCIP2 Spray Seal - Bald Knob Road	Division	05	Peachester	October 2021	October 2021	(\$19)	\$0
9	K1495 - LRCIP2 Asphalt - Mountain View Road	Division	05	Maleny	October 2021	October 2021	(\$46)	\$0
	Local Road and Community Infrastructure Grant Funding - Round 3 - Agree	nent end date 3	0 June 2	023			(\$7,308)	\$1,880
10	K1622 - LRCIP3 North Shore Football Club - Sports Field Lighting	Division	08	Marcoola	April 2023	July 2023	(\$400)	\$69
11	H2095 - LRCIP3 Buderim Lions Park Public Amenity Rehab	Division	06	Buderim	June 2023	August 2023	(\$245)	\$32
12	H5465 - LRCIP3 Lake Weyba Foreshore Trail Upgrade	Division	09	Weyba Downs			(\$300)	\$34
13	K3000 - LRCIP3 Eumundi Tennis court replacement	Division	10	Eumundi			(\$600)	\$241
14	K3488 - LRCIP3 Palmwoods Cricket AFL - LED Lighting	Division	05	Palmwoods	October 2022	March 2023	(\$450)	\$486
15	H9256 - LRCIP3 Outrigger Boat Ramp Carparking	Division	04	Minyama			(\$400)	\$10
16	H8037 - LRCIP3 Lindsay Road Buderim - Pathway	Division	07	Buderim	May 2023	May 2023	(\$78)	\$12
17	K1397 - LRCIP3 Katherine Street Beerwah Pathway	Division	01	Beerwah	July 2022	January 2023	(\$125)	\$94
18	H5978 - LRCIP3 Brandenburg Road Seal Widening	Division	05	Mooloolah Valley	February 2023	June 2023	(\$385)	\$709
19	K1030 - LRCIP3 Claymore Road Pathway Lighting	Division	06	Sippy Downs	March 2023	May 2023	(\$325)	\$176
20	K2732 - LRCIP3 WOR LED Streetlighting Upgrades	Whole of	Council				(\$4,000)	\$17
	Urban Congestion Fund						(\$12,000)	\$10,885
21	H3747 - Mooloolaba Transport Corridor - D and C	Division	04	Mooloolaba		November 2023	(\$12,000)	\$10,885

2022/23 Financial Year Grant Funding

	Description	Divisi	on	Suburb	Estimated Construction Start Month	2022/23 Financ Construction Completed Month	TOTAL Grant Revenue \$'000	Project Expenditu to date \$'000
tate	Government						(\$13,692)	\$8,614
1	Walking Local Government Grant						(\$54)	\$13
22	K3037 - Walking Network Plans	Whole of	Council				(\$54)	\$13
23	2022-24 Local Government Grants and Subsidies Program H5637 - Caloundra Headland Coastal Pathway	Division	02	Kings Beach	May 2023	December 2023	(\$180)	\$208
23		DIVISION	02	Kings Beach	May 2023	December 2023	(\$180)	\$208
	Queensland Transport Cycle Network Program						(\$2,897)	\$1,072
24	H9547 - BA238 Bokarina-Warana Coastal Pathway	Division	03	Warana			(\$270)	\$10
25	H3732 - Oval Avenue and Gosling St Upgrade	Division	02	Caloundra	May 2024	November 2025	(\$237)	\$53
26	H3839 - LGIP Stringybark Rd Footbridge-Pathway	Division	07	Sippy Downs	September 2023	December 2023	(\$2,100)	\$7
27	H4851 - LGIP Ballinger Rd Cycle Lanes	Division	07	Buderim			(\$56)	\$5
28	B4344 - Sixth Avenue Road Cycle Treatments	Division	04	Maroochydore	September 2022	March 2023	(\$234)	\$298
	Blackspot Funding						(\$1,551)	\$
29	K3443 - Blackspot Old Gympie Road Beerwah	Division	01	Beerwah				
30	K3444 - Blackspot likley Road likley - Hazard	Division	05	likely			(\$133)	\$
31	K3445 - Blackspot Brisbane Road Mooloolaba	Division	04	Mooloolaba			(\$515) (\$153)	\$
32	K2085 - Blackspot Edmund St and William St Intersection	Division	02	Shelley Beach			(\$750)	\$
							(\$100)	, , , , , , , , , , , , , , , , , , ,
	Black Summer Bushfire Recover Grants Program						(\$102)	\$1
33	K3402 - Nambour Showgrounds PA System	Division	10	Nambour			(\$102)	\$1
34	Local Government Subsidy - SES						(\$54)	
	•							
35 1	Bus Stop Shelter Program						(\$380)	
36	Passenger Transport Accessible Infrastructure Program						(\$321)	
37	Passenger Transport Infrastructure Investment Program						(\$273)	
	Transport Infrastructure Development Scheme						(\$1,355)	\$1,99
38	H1251 - North Arm Yandina Creek Road Stage 3 Gravel Road	Division	09	Yandina Creek			(\$164)	\$3
39	H3802 - North Arm Yandina Creek Road Stage 2 Gravel Road	Division	09	Yandina Creek			(\$104)	\$17
40	H4615 - Sippy Downs School Precinct	Division	06	Sippy Downs			(\$200)	\$1
41	K3738 - TIDS Jacana St Raised Priority Crossing	Division	03	Currimundi	May 2023	May 2023	(\$45)	\$3
42	K3739 - TIDS Beerburrum St Raised Zebra Crossing	Division	03	Aroona			(\$100)	\$3
43	K3740 - TIDS Bellara Dr Raised Priority Crossing	Division	03	Currimundi	April 2023	April 2023	(\$45)	\$3
44	K3741 - TIDS Kalana Road Zebra Crossing	Division	03	Currimundi			(\$10)	\$
45	K2723 - Camp Flat Road Upgrade Stage 4	Division	09	Bli Bli	May 2023		(\$170)	\$13
46	H8013 - Chevallum Road Widening	Division	05	Chevallum	December 2022	February 2023	(\$206)	\$71
47	H9439 - Glenview Road Upgrade Stage 5	Division	05 Courseil	Glenview	November 2022	March 2023	(\$300)	\$79
48	B1514 - TMR Local Government Alliance	Whole of	Council				(\$11)	\$
	South East Queensland Community Stimulus Program - Agreement end date 3	30 June 2024					(\$6,525)	\$5,30
49	H1670 - SEQCSP First Avenue Streetscape	Division	04	Maroochydore	October 2022	November 2023	(\$910)	\$12
50	H9957 - SEQCSP Buderim Village Park Buderim Stage 9	Division	07	Buderim		December 2022	(\$550)	\$43
51	K1618 - SEQCSP Caloundra Indoor Sports Stadium - Roof Replacement	Division	02	Caloundra	June 2023	September 2023	(\$700)	\$8
52	K1898 - SEQCS Parkyn Parade Pedestrian Facilities	Division	04	Mooloolaba	March 2022	September 2022	\$0	\$14
53	K2259 - SEQCSP Albany Lakes Park Play Upgrade Stage 2	Division	06	Sippy Downs	August 2022	November 2022	(\$400)	\$42
54	K2406 - SEQCSP Turner Park Beerwah Activation Stage 2	Division	01	Beerwah	August 2022	November 2022	(\$100)	\$12
55	K2449 - SEQCSP North Shore Multi-Sports Complex	Division	08	Mudjimba	March 2023	Sepember 2023	(\$650)	\$54
56	K2478 - SEQCSP Palmwoods Warriors Football Club	Division	05	Palmwoods		March 2023	(\$400)	\$62
57	K2843 - SEQCSP Landsborough Streetscape - Stage 2	Division	01	Landsborough	September 2023	January 2024	(\$100)	\$1
58	K1647 - SEQCSP Outrigger Park - Public Amenity	Division	04	Minyama		September 2023	(\$215)	\$1
59	H7863 - SEQCSP Coolum Sports Complex intersection	Division	09	Coolum Beach	September 2023	January 2024	(\$700)	\$4
	H4602 - SEQCSP Woombye Streetscape Placemaking	Division	05	Woombye	October 2022	May 2023	(\$500)	\$1,12
60		Division	10	Eumundi	July 2023	March 2024	(\$500)	\$25
60 61	H4605 - SEQCSP Eumundi Town Centre Placemaking							
60	H4605 - SEQCSP Eumundi I own Centre Placemaking K1308 - SEQCSP Ocean Street Placemaking Renewal B3888 - Sunshine Coast Stadium Stage1 Northern Carpark	Division	08 09	Maroochydore Bokarina	May 2023 October 2022	June 2024 January 2023	(\$300) (\$500)	\$1

Project Complete